Merton Council

Standards and General Purposes Committee Agenda

Membership

Councillors:

Peter McCabe (Chair)
Janice Howard (Vice-Chair)
Agatha Mary Akyigyina OBE
Adam Bush
John Dehaney
Mary-Jane Jeanes
Ian Munn BSc, MRTPI(Rtd)
Gregory Patrick Udeh
David Williams
Martin Whelton
John Bowcott
Mary Curtin

Substitute Members:

Michael Bull Sally Kenny Oonagh Moulton

Date: Thursday 29 June 2017

Time: 7.15 pm

Venue: Committee rooms D & E - Merton Civic Centre, London Road,

Morden SM4 5DX

This is a public meeting and attendance by the public is encouraged and welcomed. For more information about the agenda please contact Democratic Services.

All Press contacts: press@merton.gov.uk, 020 8545 3181

Standards and General Purposes Committee Agenda

29 June 2017

1	Apologies for Absence	
2	Declarations of Pecuniary Interest	
3	Minutes of the previous meetings	1 - 10
4	Draft Accounts	11 - 198
5	External Audit - Fee Letters for the Council and Pension Fund Accounts	199 - 206
6	Freedom of the Borough	207 - 212
7	Complaints against Members	
	A verbal update to be provided at the meeting	
8	Temporary and Contract Staff update	213 -
	Appendix contained within Exempt Agenda	220
9	Annual Governance Statement 16/17	221 - 242
10	Internal Audit Annual Report	243 - 268
11	Work Programme	269 - 270

Note on declarations of interest

Members are advised to declare any Disclosable Pecuniary Interest in any matter to be considered at the meeting. If a pecuniary interest is declared they should withdraw from the meeting room during the whole of the consideration of that mater and must not participate in any vote on that matter. If members consider they should not participate because of a non-pecuniary interest which may give rise to a perception of bias, they should declare this, .withdraw and not participate in consideration of the item. For further advice please speak with the Assistant Director of Corporate Governance.

Agenda Item 3

All minutes are draft until agreed at the next meeting of the committee/panel. To find out the date of the next meeting please check the calendar of events at your local library or online at www.merton.gov.uk/committee.

STANDARDS AND GENERAL PURPOSES COMMITTEE 9 MAY 2017

(7.15 pm - 8.35 pm)

PRESENT: Councillor Peter McCabe (in the Chair), Councillors

Janice Howard, Agatha Akyigyina, Stephen Crowe, John Dehaney, Ian Munn, Gregory Udeh, David Williams,

Michael Bull, Mike Brunt and Martin Whelton

ALSO PRESENT: Councillor Stephen Alambritis

Independent Persons Pam Donovan and Derek Prior

Paul Evans, Monitoring Officer

Julia Regan, Head of Democracy Services

1 APOLOGIES FOR ABSENCE (Agenda Item 1)

Apologies were received from Councillor Adam Bush for whom Councillor Michael Bull was present as substitute. Apologies were also received from Councillor Mary-Jane Jeanes.

2 DECLARATIONS OF PECUNIARY INTEREST (Agenda Item 2)

There were no declarations of interest, pre-disposition or bias.

3 INDEPENDENT INVESTIGATORS REPORT (Agenda Item 3)

The Monitoring Officer, Paul Evans, reminded the Committee of the background to the report of the Independent Investigator. The Monitoring Officer had discussed the report with the Independent Person, Derek Prior, and their recommendation was that the Committee agree the recommendations made by the Independent Investigator in his report.

The Independent Investigator, Richard Penn, described how he had undertaken the investigation, provided details of his findings and explained how he had reached the two recommendations set out in his report.

Committee members thanked the Independent Investigator for the provision of a detailed and balanced report.

In response to a question from Councillor Michael Bull, members of the Committee discussed and had differing views on whether a breach of the Council's Protocol on the Use of Resources was de-facto a breach of the Code of Conduct. The Independent Investigator said that he hadn't considered this as part of his investigation.

The Independent Person, Derek Prior, said that he and the Monitoring Officer had considered this issue when they drafted the terms of reference for the investigation. Their conclusion was that as there had been no intent to breach the protocol, that it was a mistake that had been rectified and apologised for, the work of the

independent investigation should focus on identifying whether there had been a breach of the Code of Conduct in relation to the principles of leadership and objectivity.

Councillor David Williams asked whether, as Leader of the Council, Councillor Stephen Alambritis had a greater responsibility in relation to the leadership principles within the Code of Conduct. The Independent Investigator said that the leadership principles do not make additional demand on those councillors who have leadership roles. He said that Councillor Alambritis was acting as a ward councillor in regard to the letter, although the letter does make clear that he was also Leader of the Council.

Members asked whether, further to the repayment of the business reply service costs, there had been additional costs to the Council. The Monitoring Officer said that, apart from the appointment of the Independent Investigator, all other costs had been absorbed as part of the normal business of council officers.

The Chair invited Councillor Stephen Alambritis to respond to the recommendations made by the Independent Investigator. Councillor Stephen Alambritis made the following statement:

"I appreciate the opportunity to say a few words tonight.

I would like to thank Mr Richard Penn the independent investigator for his work on the Report.

I will deal with the two recommendations in the Report. I will take the second recommendation first.

Recommendation 2 is aimed at all the political groups and here I know we as leaders of our groups will do all we can to expedite this recommendation.

I now turn to recommendation 1. In terms of recommendation1, if the recipients of this Labour Party communication felt confused then I apologise for this. We received a huge response from residents but just 7 complaints and these were mostly from people who were not recipients themselves.

However I acknowledge that even one complaint is one more than I would want and I am certainly sorry if any confusion was felt.

Again thank you for this opportunity to say a few words."

The Chair asked that a copy of Councillor Stephen Alambritis's statement be provided to the Head of Democracy Services and be published on the website.

Councillor Mike Brunt proposed and Councillor Martin Whelton seconded a resolution to accept the two recommendations made by the Independent Investigator. A vote was taken – 7 members voted in favour and 4 members abstained.

RESOLVED: That, having considered the report of Richard Penn, the Independent Investigator, into complaints made against Councillor Stephen Alambritis, the Committee agrees the following recommendations:

Recommendation 1

That Councillor Alambritis should consider making a formal apology to the Standards and General Purposes Committee for his action in initiating the Labour Party consultation, an apology that recognises that not only did the Labour Party letter cause confusion among many of his recipients but that it also damaged trust and confidence in the Council generally and specifically in him as Leader of the Council. Recommendation 2

That the requirements of the Protocol on the Use of Council Resources rules are reinforced generally within the political groups and those who support them, and specifically that the rules on the use of the Council's Business Reply Service are reinforced to avoid any repetition in the future.



STANDARDS AND GENERAL PURPOSES COMMITTEE 9 MARCH 2017

(7.15 pm - 8.45 pm)

PRESENT Councillors Councillor Peter McCabe (in the Chair),

Councillor Janice Howard, Councillor Agatha Mary Akyigyina,

Councillor Adam Bush, Councillor Stephen Crowe,

Councillor John Dehaney, Councillor Mary-Jane Jeanes,

Councillor Ian Munn, Councillor Gregory Udeh,

Councillor David Williams and Councillor Martin Whelton

ALSO PRESENT Caroline Holland, Director Corporate Services

Yvette Stanley, Director Children, Schools and Families

Paul Evans, Monitoring Officer

Margaret Culleton, Head of Internal Audit,

Kevin Hollands, Head of Shared Fraud Partnership

David Keppler, Head of Revenues

Kim Brown, HR Lead

Julia Regan, Head of Democracy Services Amy Dumitrescu, Democratic Services Officer

Pam Donovan, Independent Person Simon Mathers, Ernst & Young Suresh Patel, Ernst & Young

1 APOLOGIES FOR ABSENCE (Agenda Item 1)

Apologies were received from Councillor Mike Brunt. Councillor Imran Uddin attended as his substitute.

Apologies were also received from Independent Person Derek Prior.

2 DECLARATIONS OF PECUNIARY INTEREST (Agenda Item 2)

Councillor Adam Bush declared a personal interest in items relating to audit matters, as he is employed by BDO LLP. The Monitoring Officer confirmed that it would be appropriate for him to participate in discussions on these items.

3 MINUTES OF THE PREVIOUS MEETING (Agenda Item 3)

RESOLVED: That the minutes of the previous meeting are agreed subject to the following amendment:

Item 10 regarding paragraph 6, should read:

"With regard to Local Government Ombudsman (LGO) enquiries, the Monitoring Officer corrected information given in paragraphs 6.1, 6.2 and 6.3 of the report, which should read as follows:

- 6.1 The LGO received 70 complaints and enquiries about the council's services during 2015/16. This is 28 less than in 2014/15.
- 6.2 In 2015/16 22 complaint investigations took place.
- 6.3 Of the 10 cases that the LGO investigated, 5 (50%) were upheld."

4 INTERNAL AUDIT PLAN (Agenda Item 4)

The Head of Internal Audit, introduced the report, and drew members' attention to future planned work as detailed in the report.

RESOLVED: That members note the 2017/18 Draft Internal Audit Strategy, Plan and Charter.

5 ANNUAL GOVERNANCE STATEMENT 2015/16 - IMPROVEMENT PLAN UPDATE (Agenda Item 5)

The Head of Internal Audit, introduced the report and gave updates on current projects.

The Head of Internal Audit advised that dates had been revised subject to the implementation of the e5 system now it was in place, and that the electronic Declaration of Interests Form was expected at the end of March.

Members asked about the delay for the online form and sought clarification of the date of implementation and review of the e5 system. The Head of Internal Audit advised that the online form was due to a change in staff, and that the E5 system went live on 6 February 2017 with review of controls due in March.

The Chair raised concern about deadlines being missed, and asked if it would be possible to double check deadlines in future. The Head of Internal Audit confirmed this would be taken into account for 2016/17.

RESOLVED: That the Standards and General Purposes Committee note progress achieved to date against the 2015/16 Annual Governance Improvement Plan (set out in Appendix 1).

6 FRAUD INVESTIGATION UPDATE (Agenda Item 6)

Kevin Hollands, Head of the Shared Fraud Partnership, introduced the report and gave a brief update on the work undertaken, drawing members' attention to the change of reporting structure and advising that the contact for the SWLFP would be Paul Evans, Assistant Director of Corporate Services as noted in the report.

Members then asked questions of the Audit Team and discussed details of the report in depth, including Communications Plans for the work being undertaken, how fraud was reported, the levels of success in identifying fraud compared to other boroughs and notional savings. The Committee expressed concern over the low levels of detection of permit fraud and encouraged officers to do more to tackle this area.

RESOLVED: That members note the Fraud Progress report.

7 EXTERNAL AUDIT CERTIFICATION OF CLAIMS REPORT (Agenda Item 7)

Simon Mathers, Ernst & Young introduced the report and advised that the claim audit was delivered on time, continued to be of high quality, that the DWP had accepted the claim and that Merton had not breached the error threshold. Whilst this was still subject to qualification progress was positive.

The Committee congratulated all involved on the work done and the improvements made.

8 EXTERNAL AUDIT PLANS FOR COUNCIL AND PENSION FUND ACCOUNTS (Agenda Item 8)

Suresh Patel, Ernst & Young advised that he had taken over as Engagement Lead and introduced the report and gave an overview of the risks and the mitigation in place for these.

The Engagement Lead, Suresh Patel, advised the Committee that there had been a change in the code of practice, but that Merton had already completed the work required for this and there would consequently be no added costs as mentioned in the report.

Members discussed the report and noted its contents.

9 NOMINATION FOR FREEDOM OF THE BOROUGH (Agenda Item 9)

The Head of Democracy Services, introduced the report, and advised that the Committee were recommended to agree the establishment of a small working group. The Committee agreed that 3 or 4 members would be appropriate.

Councillors Ian Munn, Mary-Jane Jeanes and David Williams wished to be part of the working group indicated their interest, and the Committee agreed that they would form the working group, who would also feed back and discuss nominations with Group Leaders and others as required.

RESOLVED: agree to establish a small working group to consider nominations of freedom of the borough and report back to Committee.

10 CIVIC REGALIA (Agenda Item 10)

The Head of Democracy Services introduced the report and gave an overview of its contents.

Concern was raised by members of the Committee as to the donors of various items. The Head of Democracy Services advised that there were records, and that this would continue in future, and that items would be offered back to donors in the first instance where appropriate.

RESOLVED: That the Standards and General Purposes Committee agreed to the implementation of the civic regalia and other valuable items display and disposal policy as set out in paragraphs 2.12 onwards, subject to any changes the Committee wishes to make.

11 UPDATE ON RIPA AUTHORISATIONS (Agenda Item 11)

The Monitoring Officer introduced the report. He advised that there had not been any authorisations made since September, and advised that the future reports would include information on enforcement.

RESOLVED: That members note the purposes for which investigations have been authorised under the Regulation of Investigatory Powers Act (RIPA) 2000.

12 COMPLAINTS AGAINST MEMBERS (Agenda Item 12)

The Monitoring Officer advised the Committee that no formal complaints had been received since the last meeting.

The Monitoring Officer stated that the investigation into complaints made about the Leader, and discussed by this Committee in December was ongoing, and that he expected to receive the final report shortly. He undertook to liaise with the Chair about the best way for this Committee to consider the report once received.

13 TEMPORARY AND CONTRACT STAFF UPDATE (Agenda Item 13)

Kim Brown, HR Lead, gave an overview of the report, noting that the period covered in the data ended at 31 January 2017.

The HR Lead also corrected paragraph 2.6 to read September 2016, not July 2016.

At the request of the Committee, the Directors of Corporate Services and Children, Schools and Families gave updates on their department's performance in this area as detailed in the report.

The Committee asked questions, and expressed concern that the numbers remained high. The HR Lead advised that this was a London-wide issue, but that it remained a high priority for the authority and officers were working hard to try and reduce this.

RESOLVED: That members noted the progress made to monitor and control the use of temporary workers and consultants.

14 WORK PROGRAMME (Agenda Item 14)

The work programme was agreed.

This page is intentionally left blank

Agenda Item 4

Committee: Standards and General Purposes

Date: 29 June 2017

Agenda item: Wards: All

Subject: 2016/17 Draft Revenue Outturn and Final Accounts

Lead officer: Caroline Holland - Director of Corporate Services

Lead member: Councillor Mark Allison – Cabinet Member for Finance **Contact Officer**: Stephen Bowsher – Chief Accountant 0208-545-3531

Key decision reference number: This report is written and any decisions taken are within the Budget and Policy Framework Procedure Rules as laid out in Part 4-C of the Constitution.

Recommendations:

1. That Committee note and comment on the unaudited Statement of Accounts for the Council for the year ended 31st March 2017.

1. Purpose of report and executive summary

- 1.1 This report presents the unaudited Statement of Accounts for the year ended 31st March 2017 for note and comment by the Standards and General Purposes Committee prior to the commencement of the annual audit. The unaudited Statement of Accounts will be authorised by the Section 151 Officer and published on the Council's website within the statutory 30th June deadline. The unaudited accounts are subject to minor adjustments up to this date.
- 1.2 The unaudited Statement of Accounts are attached as Appendix 2. A summary of the accounts is included as Appendix 1.
- 1.3 Standards and General Purposes Committee are reminded that next year the statutory deadlines for preparing unaudited and audited Statement of Accounts will become 31st May and 31st July respectively (currently 30th June and 30th September). Accordingly, Committee resolved (at June 2016's meeting) to reschedule the annual June meeting to late July from 2018 onwards, to enable Committee to approve the audited accounts by the 31st July deadline. 2017 meeting dates are unaffected.

2. Details

2.1 The 2016/17 Statement of Accounts is prepared in accordance with the Accounts and Audit Regulations 2015. There is no requirement for a Council Committee to approve the unaudited accounts, however, there is a requirement for Committee to approve the audited Statement of Accounts at its September meeting.

- 2.2 The 2016/17 audit by our external auditor, Ernst and Young (EY), is scheduled to begin in July and will run for approximately seven weeks. EY will advise in due course the date upon which they will sign the accounts.
- 2.3 The process of preparing the Statement of Accounts for the financial year represents the end of the financial reporting process. The purpose of this process is to provide members with information about the overall financial position of the Authority.
- 2.4 The accounts comply with the Code of Practice on Local Authority Accounting 2016/17 produced by CIPFA. The Code is based upon International Financial Reporting Standards (IFRS) and comprises accounting standards issued by the International Accounting Standards Board (IASB) and interpretations of the International Financial Reporting Interpretations Committee (IFRIC). It also draws upon approved accounting standards issued by the International Public Sector Accounting Standards Board and the UK Accounting Standards Board where these provide additional guidance.
- 2.5 For 2016/17 the Pension Fund Accounts must again be audited separately to the Authority's overall accounts. The Pension Fund Accounts contain both Pension Fund investment and Pension Scheme data. The Pension Fund Advisory Committee (PFAC) will convene in due course to consider the Pension Fund Accounts.
- 2.6 The Statement of Accounts comprises: -
 - The Movement on Reserves (MRS) this shows the movement in the year on the different reserves held by the authority and is used to adjust the net surplus or deficit on the Comprehensive Income and Expenditure Account to the amount chargeable under statute to the Council's General Fund.
 - The Comprehensive Income and Expenditure Account (CIES) this shows the accounting cost in the year of providing services for the functions for which the Council is responsible and demonstrates how they have been financed. The statement is designed to be comparable to the private sector in content in that it contains not only revenue transactions but also realised and unrealised capital gains or losses arising from the Council's capital transactions and changes in the value of pension fund assets and liabilities.
 - Expenditure and Funding Analysis demonstrates to council tax payers how the funding available to the authority for the year has been used in providing services in comparison with those resources consumed or earned by authorities in accordance with generally accepted accounting practices.
 - The Balance Sheet this summarises the Authority's financial position at the year-end.
 - The Cash Flow Statement this summarises the inflows and outflows of cash arising from transactions with third parties for revenue and capital purposes.

- Notes to the Core Financial Statements provide additional information which supports and explains the figures in the Core Financial Statements.
- The Statement of Accounting Policies this explains the basis for the recognition, measurement and disclosure of transactions and other events in the accounts.
- The Collection Fund reflects the statutory requirement for billing authorities to maintain a separate account that shows the transactions of the Council in relation to non-domestic rates and council tax.
- Pension Fund Accounts these show the contributions to, and the benefits paid from, the Pension Fund and identifies the investments which make up the assets of the fund.

2.7 Accounting and Auditing Standards

- 2.8 The Director of Corporate Services is responsible for the preparation of the attached Statement of Accounts. The Statement is required to present a true and fair view of the Authority's financial position and its income and expenditure for the year ended 31st March 2017.
- 2.9 The Council's auditors, EY, are required to prepare a report under the International Standard on Auditing 260 (ISA 260). Under this Standard which covers "Communication of audit matters to those charged with governance" the auditor is required to report relevant matters relating to the audit to those charged with governance. This responsibility will be discharged following the conclusion of the audit by reporting relevant matters to the Standards and General Purposes Committee on 7th September 2017.

3. Revenue outturn

3.1 **Overall outturn**: Members have been advised in budgetary control reports, throughout the last financial year, of the Council's overall revenue position based on the predicted outturn of each service department. The final position is set out in Table 2.

Table 2: Revenue Outturn (net indirect i.e. including overhead recharges to services)

Draft OUTTURN	Current Budget 2016/17	Budget Outturn Va	
	£000s	£000s	£000s
<u>Department</u>			
Corporate Services	10,231	9,011	(1,220)
Children, Schools and Families	51,643	52,806	1,163
Community and Housing	56,743	67,115	10,372
Public Health	(347)	(331)	16
Environment & Regeneration	21,999	22,698	699
NET SERVICE EXPENDITURE	140,269	151,299	11,030
Corporate Provisions	5,107	60	(5,047)
TOTAL GENERAL FUND	145,376	151,359	5,983
Business Rates	(34,230)	(34,230)	0
Grants	(32,967)	(33,504)	(536)
Council Tax and Collection Fund	(80,399)	(80,399)	(0)
FUNDING	(147,596)	(148,132)	(536)
NET OVERSPEND	(2,220)	3,227	5,447
Transfers from General and	2.220	(3.227)	(5.447)

- 3.2 A detailed analysis of service spending and variances has been despatched to the 3rd July Cabinet meeting.
- 3.3 **Reconciliation**: The revenue outturn in the Statement of Accounts has been prepared in accordance with the CIPFA's Code of Practice, which is based on International Financial Reporting Standards. A reconciliation of the revenue outturn reported to Cabinet and the revenue outturn reported in the Statement of Accounts is by in disclosure note 1 of the Statement of Accounts. The reasons behind the difference in format are explained in Appendix 3.

4. Collection Fund

Earmarked Reserves

4.1 The Collection Fund accounts for the income raised from Council Tax and Non Domestic Rates (NDR) and its distribution. Under the Local Government Finance Act 2012 the Council retains 30% of NDR income as part of the Business Rates Retention Scheme, with precepts being paid to the Greater London Authority (GLA) (20%) and Department for Communities and Local Government (DCLG) (50%).

4.2 At 31st March 2017, there was a surplus of £1.2m on the Collection Fund comprising a £2.1m Council Tax surplus and a deficit of £0.9m relating to NDR. The surplus or deficit represents the difference between the amount collected by the Council (after granting statutory discounts and exemptions and allowing for provisions for non payment) and the amount budgeted for payment to the General Fund and other preceptors. Table 4 provides a breakdown of the surplus and deficit amounts due between the Council, GLA and DCLG.

Table 4: Council Tax Surplus and NDR Deficit

As at 31st March 2017	Council Tax	NDR	Total
As at 31st march 2017	£000	£000	£000
London Borough of Merton (Surplus)/Deficit	(1,663)	269	(1,394)
Greater London Authority (Surplus)/Deficit	(411)	180	(231)
DCLG (Surplus)/Deficit	0	449	449
Total (Surplus)/Deficit	(2,074)	898	(1,176)

5. Pension Fund

- 5.1 For accounting purposes a valuation under IAS19 is carried out to produce an accounting figure of surplus or deficit as at the date of the Balance Sheet and in doing this, the methodology used is affected by current assumptions and short-term economic market conditions.
- 5.2 The Pension Fund deficit, on an IAS19 basis, increased from £263m to £368m, an adverse movement of £105m. The Authority's actuary estimated that at 31st March 2017, future liabilities amount to £967m (£746m at 31st March 2016) with assets of £599m (£483m at 31st March 2016). The deterioration of the net deficit is principally due to the £221m increase in the estimated value of future liabilities (£746m to £967m), which mainly results from unfavourable changes to the financial assumptions used by the actuary to calculate the future liability such as those for inflation and discount rates which are set-out in disclosure note 32 of the Statement of Accounts. This was partially offset by a strong performance in the scheme's assets over the year, which increased in value by 22% or £116m (£483m to £599m).
- 5.3 The deficit figure bears no relationship to the basis upon which the actuary will value the fund for the purpose of calculating the contributions required. The impact of pensions on council tax is dependent on the actuarial valuation of the pension fund carried out every three years. This is carried out using a completely different methodology. The latest applicable actuarial valuation is as at 31st March 2016, which affects contribution rates from 1st April 2017.

6. Reserves and balances

6.1 Revenue reserves and fund balances are shown in Table 5.

Table 5: Usable Reserve Movements

Actual Movement in Reserves 2016/17	Bal. at 31/3/16	Net Movt. in year	Bal. at 31/3/17
	£'000	£'000	£'000
General Fund Reserve	15,151	(2,372)	12,779
Earmarked Reserves	41,690	(1,455)	40,235
Balances Held by Schools	10,504	(2,258)	8,246
Total General Fund revenue reserves	67,345	(6,086)	61,259

Analysis			
Earmarked Reserves			
Outstanding Council Programme Board	6,282	(1,363)	4,919
For use in future years for budget	5,865	1,924	7,789
Revenue Reserves for Capital / Revn.	7,747	(932)	6,815
Renewable Energy reserve	1,523	0	1,523
Repairs & Renewal Fund	1,224	(77)	1,147
Pension Fund additional contribution	63	434	497
Local Land Charges Reserve	1,645	258	1,903
Apprenticeships	406	(104)	303
Community Care Reserve	1,386	0	1,386
Local Welfare Support Scheme	533	(90)	443
Economic Development Strategy	619	(518)	101
Corporate Services Reserve(other)	290	486	776
Wimbledon Tennis Courts Renewal	102	25	126
Governor Support Reserve	19	24	43
Redundancy Costs reserve	0	600	600
New Homes Bonus Scheme	1037	(746)	291
Adult Social care contributions	350	(350)	0
Culture and Environment contributions	134	(120)	13
Culture and Environment grant	413	(163)	250
Childrens & Education grant	371	(65)	307
Supporting People balances	65	(65)	0
Housing Planning Development grant	101	(101)	0
Housing GF grants	106	0	106
Public Health	22	325	347
CSF reserve	365	(365)	(0)
Insurance Reserve	1,955	0	1,955
DSG Reserve	4,368	(705)	3,663
Refund of PFI contributions	100	0	100
School Standard Fund	0	6	6
Schools PFI Fund	4,600	226	4,826
Total Earmarked Reserves	41,690	(1,455)	40,235

Capital Receipts Capital Reserves	29,582 33,736	(6,596) (3,498)	22,986 30,238
Capital Contributions	3011	3,929	6,940
Capital Grants	1,143	(831)	312

Capital Outturn

7.1 A summary of the draft year end position is shown in Table 6.

Table 6 - Capital Outturn 2016/17

Department	Final Capital Budget	Final Outturn	Outturn Variance to Budget
	£000s	£000s	£000s
Children Schools and Families	13,396	12,506	(890)
Community and Housing	1,951	1,663	(288)
Corporate Services	8,854	3,911	(4,943)
Environment and Regeneration	14,051	12,546	(1,505)
Leasing	213	0	(213)
Total	38,465	30,626	(7,838)

7.2 Total capital expenditure for 2016/17 was £30.6 million compared to the budget of £38.5m. There were considerable variances on individual schemes which will be reported to the 3rd July Cabinet meeting.

8. Whole of Government Accounts

8.1 The Whole of Government Accounts (WGA) comprises of a suite of returns based upon the Council's year end accounts that have to be submitted to HM Treasury. Officers will complete these returns for submission within HM Treasury's deadline. The returns are then audited and returned again to HM Treasury (post audit) in October 2017. The Income and Expenditure extract from the audited return will be presented as usual to Standards and General Purposes Committee in September.

9. Annual Governance Statement

9.1 The purpose of the Annual Governance Statement is to demonstrate the effectiveness of the Council's corporate governance. The Annual Governance Statement (AGS) is audited at the same time as the Statement of Accounts. There is a separate Committee report on this item on this agenda.

10 Next Steps

- 10.1 Local government electors have rights to inspect the unaudited accounts and to ask questions of the external auditors during the 30 working day period that follows publication of the unaudited accounts. These rights are advertised on the Authority's website. The 30 working day period runs until 11th August.
- 10.2 A further meeting of this Committee has been arranged for 7th September 2017 to consider the external auditors' final report. The ISA 260 requires auditors to report certain matters arising from the audit of the financial statements to "those charged with governance". These may include: -

- Any expected modifications to the audit report;
- Any unadjusted non-trifling misstatements;
- Any material weaknesses in accounting and internal control systems;
- Qualitative aspects of accounting practice and financial reporting;
- Matters required by other auditing standards to be reported to those charged with governance.
- 10.3 Following the conclusion of the audit, EY will make arrangements to present the Annual Audit Letter to members and for it to be debated in Committee and at Council.
- 10.4 If there are any issues arising from the annual accounts for 2016/17, these would be examined in detail by officers to identify if any had a continuing impact upon the 2017/18 budget and 2018/19 budget process, and which therefore would require further management action. The timing of the presenting of information to the Committee would be looked at as a priority.
- 11. Financial, resource and property implications
- 11.1 None for the purposes of this report.
- 12. Legal and statutory implications
- 12.1 As outlined in the report.
- 13. Human rights, equalities and community cohesion implications
- 13.1 None for the purposes of this report.
- 14. Risk Management and health and safety implications
- 14.1 None for the purposes of this report.
- 15. Appendices the following documents are to be published with this report and form part of the report:

Appendix 1: Unaudited Summary Accounts

Appendix 2: Unaudited Statement of Accounts

Appendix 3: Explanation of the relationship between management accounts and

financial accounts.

16. Background Papers

16.1 The following documents have been relied on in drawing up this report but do not form part of the report:
 2016/17 Budgetary Control and Final Accounts Working Papers in the Corporate Services Department.

Appendix 3

Why do the financial accounts differ from the management accounts?

	Financial Accounts	Management Accounts
1. Purpose	Statutory reporting on a basis which measures the economic value of changes in the financial position not impact on the taxpayer.	Internal revenue budgetary control showing the impact on the taxpayer.
2. Accounting Code	Code of Practice (based on International Reporting Standard)-prescribes statements and disclosures. Service Reporting Code of Practice (Sercop) - prescribes what income and expenditure must be charged to services within the Comprehensive Income and Expenditure Account (CIES)	Based on organisational requirements
3. Key statements	 The financial accounts report revenue outturn through two statements- The Comprehensive Income and Expenditure Account (CIES). The Movement in Reserves (MRS). The CIES shows ALL gains and losses due to the authority from all sources (including capital and pension fund). In this respect it is deliberately designed to follow private sector practice and includes items that are notional, in that they do not impact on the taxpayer. The MRS (which included notional reserves to achieve this) reverses out elements in the CIES to match the bottom line to what is chargeable to local taxation (See 4.) 	There are no set formats. but generally follow departmental structures and the council tax bill
4. What is included	The CIES includes gains/losses from ALL sources as set out below- 1. Revenue (based upon budget) Plus- 2. Additional IFRS-related revenue entries, such as impairments and leasing adjustments 3. Capital Gains and Losses- (a) Realised gains/losses from fixed asset disposals (b) Unrealised gains/losses from revaluations 4. Pension Fund- actuarial gains and losses based upon a completely different basis to that used to actually value the fund for contribution purposes All these extra entries (items 2-4) are charged or credited to the CIES but are reversed in the Movement in Reserves Statement and taken to	The management accounts include 1 Revenue based upon budget. 2 Transfers to/from revenue reserves. (Under MRS in financial accounts)

5.	How are transactions	Unusable Reserves or Usable Capital Reserves so that they do not get charged to taxpayers. Those entries which are proper charges or credits to the tax payer are substituted e.g. the Minimum Revenue Provision (to repay borrowing) replaces depreciation. In summary, the Movement in Reserves Statement (MRS) includes only transfers to/from reserves - 1. The reversal of all the entries which are not chargeable to the tax payer and their substitution with replacement entries where applicable 2. Transfers to/from earmarked and general reserves A different hierarchical reporting structure (SERCOP) but using same bottom level posting codes as management structure	Management reporting hierarchy to meet needs of the organisation.
	managed to meet the different requirements of management and financial accounting?		
6.	How are services organised in the CIES?	According to their technical purpose	According to where they are managed. E.g. Industrial Units are part of Environmental Services.
7.	Why are reserves transfers treated differently between Financial and Management Reporting?	Reserves in terms of the financial accounts are not income or expenditure which arise from the generation or consumption of resources respectively. Reserves are transfers of resources; they neither add to nor reduce overall resources. Therefore they feature in the MRS not the CIES.	Reserves are included in the relevant income/expenditure line to show the net impact on the budget.
8.	If capital grants are included in income where is capital expenditure?	Capital expenditure is not reported in the CIES or MRS but is held elsewhere where it receives funding entries from the MRS. The CIES includes capital grants and capital receipts which have been received and recognised as available to finance capital expenditure. These are transferred by means of the MRS to the Usable Capital Grants or Capital Receipts reserves (if available for funding but not yet applied in this way) or to the Capital Adjustment Account (if available and actually applied to financing capital expenditure).	Management revenue accounts do not include any capital elements in line with legislative requirements that capital grants and receipts cannot be used for revenue purposes. Capital expenditure is reported separate from revenue outturn within the management accounts.

This page is intentionally left blank

Summary Statement of Accounts 31st March 2017

INTRODUCTION

The purpose of this explanatory paper is to provide Council stakeholders with a guide to the full Statement of Accounts and to give clear answers to the following key questions:

- · What did our services cost in the year?
- Where did the money come from?
- What are our assets and liabilities?

It is both a summary and an interpretation of the accounts, highlighting the key issues that have arisen during the financial year. The full set of accounts and this summary are available on the Council's website at: www.merton.gov.uk/council/finance.

THE STATEMENT OF ACCOUNTS

The Statement of Accounts, which has been prepared in accordance with the Local Authority Code of Accounting Practice, is the source of information for this paper, which focuses on the following key areas:

Comprehensive Income and Expenditure Statement - Shows the net cost of Council services and the income received from fees and charges and specific grants from Central Government.

Balance Sheet - Shows the Council's assets and how they have been financed.

Pension Fund - Shows member contributions to the fund and the benefits paid from it, together with details of investment activity during the year. It excludes Pension Fund liabilities.

FINANCIAL HIGHLIGHTS 2016/17

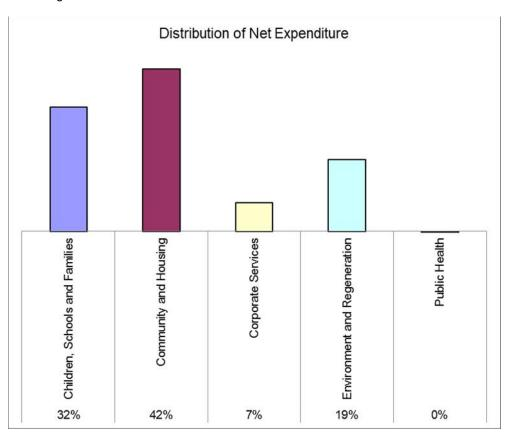
- The Council spent £31m (£29m in 2015/16) on capital schemes.
- Total net assets decreased by £57m, comprising a £47m decrease in unusable reserves and a £10m reduction in usable reserves. The £47m movement in unusable reserves was due to a £105m deterioration in the long-term pension liability, offset by a £58m increase in capital accounting and other reserves.
- Borrowing decreased from £133m at 31/03/16 to £128m at 31/03/17.
- The Council had a net £5.4m over spend against its budget in 2016/17, which has been funded from general fund balances and earmarked reserves.

REVENUE SPENDING

Merton's net cost of services was £164.6m, attributable to services as shown below:

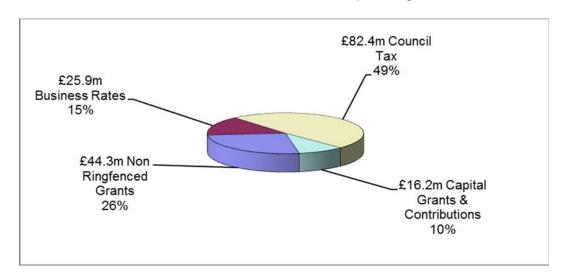
Service Areas	Gross Expenditure	Gross Income	Net Expenditure
	£m	£m	£m
Children, Schools and Families	213.7	(160.7)	53.0
Community and Housing	87.4	(18.3)	69.1
Corporate Services*	118.2	(106.0)	12.2
Environment and Regeneration	64.2	(33.7)	30.5
Public Health	11.1	(11.4)	(0.2)
Net Cost of Services	494.6	(330.0)	164.6

^{*} Includes Housing Benefits



How was expenditure funded?

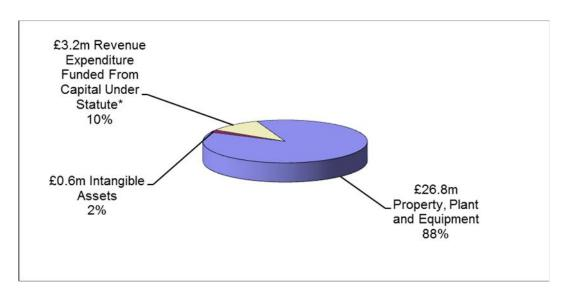
Other than income collected by departments from fees, charges and specific government grants, services are paid for from revenue support grant, which is money from Central Government, contributions from the business rates pool, council tax and special grants for specific purposes. The following chart shows the actual funding of the net cost of services from local taxation and non-specific grant income:



In 2016/17, Merton's Council Tax was the 7^{th} lowest Council Tax (Band D) of the twenty outer London boroughs.

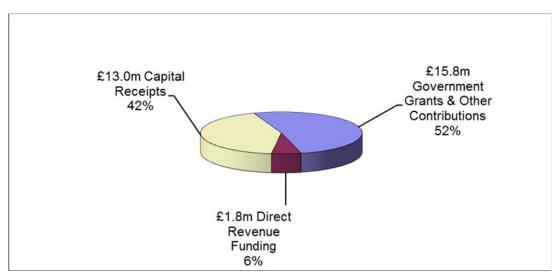
CAPITAL SPENDING

Capital expenditure relates to spending on fixed assets such as buildings and equipment where the benefits to the authority last for more than one year. The Council spent £30.6m in 2016/17 as shown below.



^{*}This is revenue expenditure, which can be funded from capital resources under statutory requirements.

Capital spending was financed from a variety of resources as shown below.



Capital expenditure and the budget for the next four years, is shown by department in the following table:

LONDON BOROUGH OF MERTON Unaudited Summary Accounts 2016/17

Appendix 1

Donortmont	Outturn	Capital Budget			
Department	2016/17	2017/18*	2018/19	2019/20	2020/21
	£000s	£000s	£000s	£000s	£000s
Children, Schools & Families	12,506	13,955	12,116	6,236	650
Community and Housing	1,663	1,569	629	280	630
Corporate Services	3,911	25,875	16,813	10,626	2,135
Environment & Regeneration	12,546	19,852	19,295	7,241	5,017
Total	30,626	61,251	48,853	24,383	8,432

^{*}The 2017/18 budget was approved in March 2017 and includes £7.5m slippage from 2016/17, plus capital budgets for the Housing Company, Acquisitions Budget and CIL for Morden Leisure Centre.

FINANCIAL HEALTH

The Balance Sheet gives a snapshot of the Council's financial position at the year-end (i.e. 31st March 2017). It shows what the Council owns (its assets) and what it owes (its liabilities) and the funds which support them.

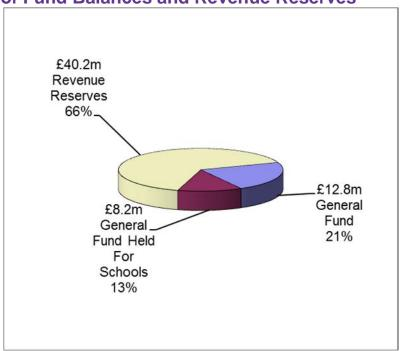
Summary Balance Sheet

	As at 31 st March 2016	As at 31 st March 2017
Assets	£m	£m_
Fixed and Other Long Term Assets	476	529
Current Assets including investments, cash and debtors	142	134
Current Liabilities including creditors and short term borrowing	(77)	(79)
Total Assets Less Current Liabilities	541	584
Long term borrowings	(117)	(113)
Other liabilities and provisions	(47)	(46)
Pension Fund Liability	(263)	(368)
Total Long Term Liabilities	(427)	(527)
Total Net Assets	114	57
Represented by:		
Reserves and balances which can be spent	(101)	(91)
Reserves and balances which cannot be spent	(13)	34
Total Net Worth	(114)	(57)

RESERVES AND FUND BALANCES

In total, the Council now has usable reserves and fund balances amounting to £91m, £30m capital receipts and grants, and £61m fund balances and revenue reserves which are broken down below.

Breakdown of Fund Balances and Revenue Reserves



PENSION FUND

The pension scheme is financed by contributions from employees and the employer, together with income and proceeds from investments administered by the Council. The Council is required to report the assets and liabilities on an IAS19 commitment basis. On this basis, the assets in the scheme increased by £116m during the year to £599m and the estimated pension liability increased by £221m to £967m, leading to a £105m increase in the pension deficit, which stands at a notional £368m. Although this is a significant notional liability, the basis on which the pension deficit is valued for funding purposes is determined by a separate triennial actuarial valuation. Under the latest actuarial valuation, the Council has a 12 year plan to eliminate the deficit.

CABINET REPORTING

The revenue outturn in the Statement of Accounts has been prepared in accordance with the CIPFA Code of Practice, which is based on IFRS accounting. A reconciliation

LONDON BOROUGH OF MERTONUnaudited Summary Accounts 2016/17

Appendix 1

of the Cabinet reporting, which is used for management purposes, to the CIPFA Code of Practice reporting is provided within the 2016/17 Statement of Accounts as disclosure note 1.

Disclaimer: - All of the figures in this summary have been compiled having due regard to proper accounting practice. In order to provide simplified and meaningful summary information, some figures have been combined.

Appendix 2 – Unaudited Statement of Accounts

Welcome to London Borough of Merton's 2016/17 unaudited Statement of Accounts. Please note that whilst the audit is in progress, the Statement of Accounts are subject to change. The Authority will publish the final, audited Statement of Accounts on or before 30th September 2017.

Signed

Caroline Holland Director of Corporate Services June 2017

Statement of Accounts

For the year ending 31st March 2017

Index

1.	Narrative Statement	1
2.	Core Financial Statements	13
3.	Notes to the Core Financial Statements	18
4.	Collection Fund	117
5 .	Pension Fund	127
6.	Statements of Responsibilities	152
7 .	Independent Auditor's Report	154
8.	Glossary	155

Narrative Statement

1. Introduction

Welcome to London Borough of Merton's 2016/17 Statement of Accounts, which reports the Authority's financial performance during the year, showing expenditure on all services and the financial position at 31st March 2017.

This Narrative Statement gives an introductory overview of the Authority's financial and service delivery performance in the year.

2. Financial Performance

The Authority's financial performance is summarised by the table below, as reported to Cabinet in July 2017:

	2016/17	2016/17	2016/17
Cabinet Outturn Report	Current Budget	Outturn	Variance
	£000	£000	£000
Department			
Corporate Services	10,231	9,011	(1,220)
Children, Schools & Families	51,643	52,806	1,163
Community & Housing	56,743	67,115	10,372
Public Health	(347)	(331)	16
Environment & Regeneration	21,999	22,698	699
Net Service Expenditure	140,269	151,299	11,030
Corporate Provisions	5,107	60	(5,047)
Total General Fund	145,376	151,359	5,983
Grants	(32,967)	(33,504)	(536)
Business Rates	(34,230)	(34,230)	0
Council Tax and Collection Fund	(80,399)	(80,399)	0
Funding	(147,596)	(148,132)	(536)
Net overspend	(2,220)	3,227	5,447
Transfers from Earmarked Reserves	2,220	(3,227)	(5,447)

Net service expenditure was overspent by £11.03m due to a number of variances, the three largest overspends being £9.06m in Adult Social Care (Community and Housing department), £1.44m in Parking income (Environment and Regeneration department) and £1.83m within Social Care, Youth Inclusion and Commissioning (Children, Schools and Families department). These overspends were offset by a £1.30m net underspend across all other services.

Corporate provisions underspent by £5.05m and grant income exceeded the budgeted figure by £0.54m.

This reduced the net overspend to £5.45m, which has been met by appropriations from earmarked reserves and general fund balances.

Monthly financial monitoring reports to Cabinet and Council Committees have fully detailed these variances throughout the financial year and are available on the Authority's website for review.

2.1 Fund Balances and Reserves

During 2016/17 the Authority's overall usable reserves decreased by £9.58m.

This was composed of a £2.26m* decrease in the schools' general fund balance, a £0.86m decrease in earmarked revenue reserves in addition to a £0.60m* decrease in the dedicated schools' grant reserve, a £6.60m decrease in the capital receipts reserve and a £3.10m increase in capital grants unapplied. The general fund balance reduced by £2.37m.

*In the preceding Cabinet outturn table, these reserve transfers are reported within Children, Schools and Families expenditure.

Usable Reserves	2016/17 Opening Balance	2016/17 Movement	2016/17 Closing Balance
	£000	£000	£000
General Fund Balances	15,151	(2,372)	12,779
General Fund Balances held by schools	10,504	(2,258)	8,246
Earmarked Revenue Reserves	41,690	(1,455)	40,235
Sub Total-Fund Balances and Revenue Reserves	67,345	(6,086)	61,259
Capital Receipts Reserve	29,582	(6,596)	22,986
Capital Grants Unapplied	4,153	3,098	7,251
Total Usable Reserves	101,080	(9,584)	91,496

2.2 Capital Summary

Capital investment amounted to £30.6m in 2016/17 (£29.1m in 2015/16). The programme was financed through the application of capital grants/contributions (£15.8m), capital receipts (£13.0m) and revenue contributions (£1.8m). Capital receipts received in year totalled £6.4m (£7.4m in 2015/16).

Of the total £30.6m capital expenditure, £26.8 million was spent on the purchase/enhancement of property, plant and equipment, £0.6 million on the purchase/enhancement of intangible assets and £3.2 million was revenue expenditure funded from capital under statute.

Capital Investment Plans

The Authority's capital investment budget for the next four years, as at June 2017, is shown in the following table, alongside 2016/17 outturn. Capital investment is required both to maintain existing levels of service and to expand service provision in some areas.

Department	Outturn 2016/17	Capital Budget (£000's)				
	£000s	2017/18*	2018/19	2019/20	2020/21	
Children, Schools & Families	12,506	13,955	12,116	6,236	650	
Community and Housing	1,663	1,569	629	280	630	
Corporate Services	3,911	25,875	16,813	10,626	2,135	
Environment & Regeneration	12,546	19,852	19,295	7,241	5,017	
Total	30,626	61,251	48,853	24,383	8,432	

^{*}The 2017/18 budget was approved in March 2017 and includes £7.5m slippage from 2016/17, plus capital budgets for the Housing Company, Acquisitions Budget and CIL for Morden Leisure Centre.

The following projects, whose cost is included in the above table, are expected to expand service provision:

Capital projects aimed at service expansion	Capital Budget (£000's)					
	2017/18	2018/19	2019/20	2020/21		
Primary school expansions	252	0	0	0		
Secondary school expansions	9,262	6,156	4,481	0		
Special Educational Needs school expansions	3,389	5,310	1,000	0		
Replace Morden Leisure Centre and Lake De-silting	9,666	1,817	8	0		
Total	22,569	13,283	5,489	0		

Further information about capital investment plans can be found in the Authority's Business Plan, located at http://www.merton.gov.uk/council/finance.htm.

2.3 Investments and Borrowing

The annual treasury management strategy, which was approved by Council in March 2017, is available on the Authority's website. In short, borrowing strategy is to utilise capital grants, capital receipts, earmarked reserves, as well as to internally finance the capital programme until the £10m liquid cash threshold is reached; at this point external borrowing would be undertaken except if interest rates fall to attractive levels. Regarding investment strategy, the Authority manages its cash in-house, placing investments for periods ranging from overnight to over 12 months depending on anticipated cash flow requirements.

At 31st March 2017 the Authority held short-term and long-term deposits totalling £66.0m and £5.0m respectively (£80.9m and £5.0m at 31/03/16). The Authority generated £0.83m of investment income from these deposits (£1.12m in 2015/16).

Long-term borrowing at 31st March 2017 decreased to £113.0m, from £117.0m at 31/03/16. Short-term borrowing, including accrued interest, also decreased to £15.1m, from £16.2m at 31st March 2016. The Authority paid £6.8m in interest on these borrowings during 2016/17 (£6.7m in 2015/16).

2.4 Pensions

The actuarial valuation of the pension fund, of which the Authority is the largest employer, is carried out every three years. It determines the impact on council tax of the cost of paying pensions.

The last applicable actuarial valuation for the whole fund was carried out as at 31st March 2016 with the assets of the fund found to represent 94% of accrued liabilities; this compares with 89% at the 2013 actuarial valuation. The focus of the triennial valuation is the long-term financial health of the pension fund and to set a contribution rate to maintain this. The Council has a 12 year plan to eliminate the deficit. The next applicable actuarial valuation will be as at 31st March 2019.

For accounting purposes, a valuation under IAS19 is carried out to produce an accounting surplus or deficit as at the balance sheet date. The methodology used is affected by current assumptions and short-term economic market conditions. The deficit attributable to the Authority on an IAS19 basis increased from £263m to £368m, an adverse movement of £105m. The Authority's actuary estimated that at 31st March 2017, future liabilities amount to £967m (£746m at 31st March 2016) with assets of £599m (£483m at 31st March 2016).

The deterioration of the net deficit is principally due to the £221m increase in the estimated value of future liabilities (£746m to £967m), which mainly results from unfavourable changes to the financial assumptions used by the actuary to calculate the future liability – such as those for inflation and discount rates – which are set-out in disclosure note 32. This was only partially offset by a strong performance in the scheme's assets over the year, which increased in value by 22% or £116m (£483m to £599m).

2.5 Economic Outlook

Local Government Finance Settlement

The Local Government Finance Settlement for 2017/18 contains indicative allocations from central government up to 2019/20. These allocations continue the downward trend in funding since 2010/11. Between 2016/17 and 2019/20, the Authority's settlement funding assessment is forecast to fall by 30.3% in real terms and core spending power by 5.4% over the same period.

As the Authority's funding from central government reduces, demographic changes and the impact of the economic climate are expected to further increase pressure on service budgets, particularly those for demand-led areas such as social care.

In order to continue delivering services effectively, the Authority continues to monitor these, and other major risks to its financial position, which are:

- The current and medium term economic outlook
- Demand and other demographic pressures on the budget, particularly on vulnerable groups with demand-led budgets
- Identifying and achieving cost and income improvements in a challenging and uncertain economic environment
- Reforms to local government finance based around 100% business rates retention and the transfer of new responsibilities from central government
- Devolution
- Risks to future Government funding levels
- Ability to implement approved savings
- Risks to other income streams
- The unknown long-term impact on economic factors of central government's negotiations with the European Union on Brexit
- The new government

2.6 Accounting Developments

Accounts and Audit Regulations 2015

These regulations will require local authorities to publish, from 2017/18, draft and audited statement of accounts by 31st May and 31st July respectively. Under current regulations, local authorities are required to publish draft and audited accounts by 30th June and 30th September respectively.

<u>Transport Infrastructure Asset</u>

CIPFA had previously advised that the method for valuing transport infrastructure assets – such as roads, footways and street lights – in local authority accounts would change in 2016/17 from historical cost to depreciated replacement cost. This change would have significantly increased the reported values of such assets on the Authority's balance sheet. However, Cipfa has subsequently postponed implementation of the new method indefinitely, because the cost of acquiring the

necessary asset information for the new method would have been prohibitive. Transport infrastructure assets remain in the accounts valued at depreciated historical cost.

Comprehensive Income and Expenditure Statement (CIES)

New CIPFA guidelines require the presentation of the segmental analysis in the CIES to change to reflect the Authority's internal management structure. Previously, the segmental analysis was based on Sercop's service expenditure analysis.

In addition, a new Expenditure and Funding Analysis disclosure note has been introduced, to reconcile the difference between net expenditure in the CIES and net expenditure charged to the General Fund. The Expenditure and Funding Analysis replaces the previous segmental reporting notes.

3. Service Performance

The Authority is comprised of four departments; Corporate Services, Children, Schools and Families, Community and Housing, and Environment and Regeneration. A selection of key performance indicators from each department is shown in the table below. The Authority's full key performance indicator set can be found in the Business Plan, which is published at: http://www.merton.gov.uk/council/plansandpolicies.htm.

	Key Performance Indicator		2015/16			2016/17	
Department	Description	Result	Target	Target met?	Result	Target	Target met?
vices	% of council tax collected	97%	97%	Y	98%	97%	Υ
ate Ser	% of business rates collected	98%	98%	Υ	98%	98%	Υ
Corporate Services	The level of CO2 emissions from the council's buildings (tonnes)	3,538	<2,925	N	6,924	<8,045	Υ
and	% outcome of schools Ofsted inspections good or outstanding	89%	86%	Υ	91%	91%	Y
chools a	No. of special guardianship orders and adoptions finalised during the year	13	13	Υ	17	13	Υ
Children, Schools and Families	% of looked after children in external agency foster care placements	37%	<46%	Y	44%	<42%	N
Ohi	No. of in-house foster carers recruited	13	20	N	15	15	Υ
pu	No. of people accessing a library at least once in the last 12 months	65,269	55,000	Y	70,268	56,000	Υ
nmunity a Housing	No. of homelessness preventions	561	550	Y	458	450	Υ
Community and Housing	The rate of delayed transfers of care from hospital (both Merton & NHS responsible)	9	<5	N	7.1	<5	N
	Major applications processed within 13 weeks	56%	55%	Υ	71%	55%	Υ
Environment and Regeneration	% of sites surveyed on local street inspections for litter that are below standard	7.9%	<8%	Y	9.0%	<8%	N
Envird Reg	No. of refuse collections including recycling and kitchen waste missed per 100,000	52	<55	Υ	49.9	<50	Υ

3.1 Future Service Developments

Corporate Services

Corporate Services department aims to provide high quality services to both residents and internal users of support services.

We are transforming the way we engage with residents by investing in a new Council website. The new website is expected to become the preferred means for residents, non-residents and businesses to contact the Council. Customers can access a quicker and more accurate online service, submit a service request, payment, or comment online, and receive confirmation that an enquiry or service is being managed and then track progress until it has been completed.

All of our customers will also soon have the option of accessing an online personal account, which will be similar to the accounts that many people have with online retailers. For each customer, the account will bring everything together in one place, from their council tax bill and school term dates to their library book loans and the progress on their service requests or complaints, so they can be managed easily.

Another major departmental project is the implementation of a new Social Care Information System, which went live in May 2017. The new system will improve the way social care information is recorded and presented, allowing better coordination of casework activity across teams. The system will ensure that our social workers are well supported and equipped to respond to the needs of both adult and children social care customers.

In October 2016, London Borough of Wandsworth joined the South London Legal Partnership (SLLP), which is hosted by Merton's Corporate Services department. SLLP provides legal services to five local authorities in south London, covering over one million residents. In 2017/18, SLLP will look to further develop the innovative Digital Courtrooms company, which is digitising family courts and reducing reliance on paper documents. This helps to make the court process more efficient and generates an income for the company, which is one-third owned by Merton Council. The company is considering expansion into more non-local authority work, to spread its efficient digital practice and increase its income generating potential. This work will supplement the core aim of the SLLP - to deliver excellent legal services to the five boroughs and represent the innovative future of local government legal services.

Collection of council tax and business rates improved again in 2016/17, with collection rates remaining at record levels. This is the result of the Council's ongoing dedication to pursuing collection from the minority of taxpayers and businesses that try to avoid paying. In these circumstances the approach is to make full use of legal powers to pursue these debts.

Children, Schools and Families Department

The Department remains committed to a journey of continuous improvement, by actively seeking new and innovative ways to meet national requirements. The

Department aims to deliver the very best services and to improve outcomes for all children and young people, in particular those who are most vulnerable and at risk.

There are a number of considerable challenges to service delivery over the next few years, in particular, a challenging inspection regime, the development of our 'practice model' and major changes in school funding.

Within Social Care, there are radical changes in the way Social Workers will be assessed, which must be implemented in line with their professional registration requirements. The Department also faces a move towards regional adoption and the embedding of the Children and Families Act.

The Department also faces unprecedented challenges to our Early Years delivery model from Children's Centres and is working closely with colleagues in the health sector to co-locate and thereby, provide a single point of access to our clients.

The performance indicators shown are those that are given a high priority by our residents, for example Ofsted inspection outcomes for schools. Performance is generally being delivered in line with expectations. The Department is pleased that 91% of schools in the Borough received a good or outstanding rating from Ofsted, against a target of 91%.

Community and Housing Department

Community and Housing provide a range of services to the residents and families of, and visitors to, Merton. Our unifying mission is to improve the life chances of our customers, whether this is through learning and information, having a place to live, or for older / disabled people living as independent a life as possible. This is through the provision of the planned changes in our services as follows:

Adult Social Care

The Department will promote independence and outcomes for customers by helping them to find solutions with their own assets wherever possible, rather than assessing for services. Early intervention and offering support recovery where appropriate will help people achieve maximum independence levels.

The Department works with its partners to improve the customer's journey, by reducing hand-offs and duplication, and increasing self service.

By making these improvements, the Department also plans to minimise the costs of long term support and ensures everyone makes the contribution they are able to.

Library, Heritage and Adult Education Services

These services will retain good standards by providing cutting edge technology and being responsive to customer needs.

Library space will be utilised to its maximum potential for other activities and to increase commercial income. For adult learning, a new commissioning based model has been adopted, with the aim of maximising residents' access to lifelong learning.

Housing Needs

The Department is looking for new ways of increasing affordable housing supply and of finding solutions for people in housing need. This involves deepening partnerships both within and outside the council (e.g. landlords) and investigating alternative methods of service delivery, including online processes and shared services.

Public Health

The service aims to 'make health everyone's business' and, by working with colleagues in the Council, Clinical Commissioning Group and voluntary sector, continues to work towards the prevention and reduction of health inequalities.

The Department's key performance indicators show a range of performance, with areas of significant achievement and areas where performance needs to be improved.

For the rate of delayed transfers of care from hospital (both Merton & NHS responsible), performance has improved and work on a strategic, operational and commissioning level continues so that the gains from integrated and collaborative working can ensure continual improvement towards achieving this target.

The Department is pleased that the number of users accessing the library service has significantly exceeded the target for the year. Web based resources continue to be developed to further improve the Council's excellent library service, which recently received 100% satisfaction rating in its last customer survey.

The Department also achieved its target for the number of homelessness preventions. Wherever possible the Council is committed to preventing homelessness; interventions can include negotiating with the landlord, resolving Housing Benefit issues, assistance with rent arrears or providing alternative accommodation to achieve this target.

Environmental and Regeneration Department

The Department has recently undergone a considerable transformation as a result of the significant changes in the delivery of services required to meet the Authority's financial challenges whilst supporting its ambition to become London's Best Council.

In particular, for some of its core services including Waste Collection, Street Cleaning, Parks and Vehicle Maintenance, the department has moved from being a direct provider to acting in a clienting/ commissioning role. With the neighbouring boroughs in the South London Waste Partnership (SLWP), major long-term contracts have been signed with experienced providers. This shift to commissioning will continue, ensuring quality services are contracted effectively from third parties in many service areas.

The Department also aspires to increase the number of services that are provided in conjunction with other local authorities. The well established and successful Regulatory Services Partnership with the London Borough of Richmond is likely to be expanded and other areas of the Department, notably building control, are also exploring options for working in partnership with others short of fully shared services.

Another key departmental priority is the Place Shaping Agenda – working to deliver growth and regeneration across the Borough and improving the management of public space. This will include the establishment of a Merton Housing Company and other vehicles for supporting appropriate growth strategies. Major transformation initiatives are planned for the Borough's town centres over the next few years.

The performance indicators above support the conclusion from review of all indicators that the principal services of the Department - those that are of most concern to residents - are largely being delivered in line with expectations and to appropriate standards. The cleanliness of the Borough, the effectiveness of the refuse collection service and the efficiency of the administrative role of the Authority are all high priorities.

4. Statement of Accounts

The Statement of Accounts is comprised of the following statements:

- The Movement in Reserves Statement (MIRS) shows the movement in the year on the different reserves held by the Authority and is used to adjust the net surplus or deficit on the Comprehensive Income and Expenditure Statement (CIES) to the amount chargeable under statute to the Authority's general fund.
- The Comprehensive Income and Expenditure Statement (CIES) shows
 the accounting cost in the year of providing services for the functions for
 which the Authority is responsible and demonstrates how they have been
 financed.
- The Balance Sheet summarises the Authority's financial position at yearend.
- The Cash Flow Statement summarises the inflows and outflows of cash arising from transactions with third parties for revenue and capital purposes.
- The Expenditure and Funding Analysis demonstrates to council tax
 payers how the funding available to the authority (ie government grants, rents,
 council tax and business rates) for the year has been used in providing
 services in comparison with those resources consumed or earned by
 authorities in accordance with generally accepted accounting practices.
- Notes to the Core Financial Statements provides additional information which supports and explains the figures in the core financial statements.
- Accounting Policies explains the basis for the recognition, measurement and disclosure of figures in the accounts.

- The Collection Fund reflects the statutory requirement for billing authorities to maintain a separate account that shows the transactions of the Authority in relation to non-domestic rates and council tax.
- Pension Fund Accounts shows the contributions to and the benefits paid from the pension fund and identifies the investments which make up the assets of the fund.
- Statement of Responsibilities for the Statement of Accounts sets out the different responsibilities of the Authority and the Director of Corporate Services.

Core Financial Statements

1. Comprehensive Income and Expenditure Statement

This statement shows the accounting cost in the year of providing services in accordance with generally accepted accounting practices, rather than the amount to be funded from taxation. Authorities raise taxation to cover expenditure in accordance with statutory requirements; this may be different from the accounting cost. The taxation position is shown in both the Expenditure and Funding Analysis and the Movement in Reserves Statement.

2015/16 Re-stated		ed		2016/17			
Gross	Gross	Net		Gross	Gross	Net	
Expenditure	Income	Expenditure		Expenditure	Income	Expenditure	
	2000	2000		2000			
£000	£000	£000		£000	£000	£000	
005.007	(400.05.4)	44744	Continuing Operations	040.000	(400.005)	50.005	
205,067	(160,354)	44,714	Children, Schools and Families	213,690	(160,665)	53,025	
85,058	(20,260)	64,797	Community and Housing	87,444	(18,345)	69,099	
119,553	(106,103)	13,451	Corporate Services	118,177	(105,962)	12,215	
60,650	(28,287)	32,363	Environment and Regeneration	64,246	(33,714)	30,532	
10,926	(10,458)	468	Public Health	11,120	(11,356)	(236)	
481,254	(325,462)	155,792	Cost of services	494,677	(330,042)	164,635	
ŕ	, ,	(3,745)	Other operating income and expenditure (Note 3)	·	, , ,	(5,223)	
		17,209	Financing and investment income and expenditure (Note 4)			20,028	
		(173,958)	Taxation and non-specific grant income (Note 5)			(168,743)	
		(4,702)	(Surplus) or Deficit on Provision of			10,697	
		(13,016)	Services (Surplus) or deficit on revaluation of non- current assets (Note 17)			(50,269)	
		0	Impairment losses on non-current assets (Note 17)			3,130	
		(45,072)	Remeasurement of the net defined benefit liability/(asset) (Notes 17 & 32)			92,839	
		(58,088)	Other Comprehensive Income and Expenditure			45,699	
		(62,790)	Total Comprehensive Income and Expenditure			56,396	

^{*}The 2015/16 presentation of Continuing Operations has been re-stated, to reflect the Authority's internal management structure, rather than Sercop. This is to comply with CIPFA's new 2016/17 reporting requirements.

The Total Comprehensive Expenditure is debited to the Authority's reserves, as detailed by the Movement in Reserves Statement. This reserves movement can also be seen in the Balance Sheet.

2. Movement in Reserves Statement

This statement shows the movement from the start of the year to the end on the different reserves held by the authority, analysed into 'usable reserves' (ie those that can be applied to fund expenditure or reduce local taxation) and other 'unusable reserves'. The statement shows how the movements in year of the authority's reserves are broken down between gains and losses incurred in accordance with generally accepted accounting practices and the statutory adjustments required to return to the amounts chargeable to council tax for the year. The net increase/decrease line shows the statutory General Fund Balance movements in the year following those adjustments.

	General Fund Balances	Capital Receipts Reserves	Capital Grants Unapplied	Total Usable Reserves	Unusable Reserves	Total Authority Reserves
	£000	£000	£000	£000	£000	£000
Balance at 01 April 2015	(67,576)	(31,263)	(5,715)	(104,554)	53,536	(51,018)
Movement in reserves during 2015/16						
Total Comprehensive Income and Expenditure	(4,702)	0	0	(4,702)	(58,088)	(62,790)
Adjustments between accounting basis & funding basis under regulations (Note 18)	4,933	1,681	1,562	8,176	(8,176)	0
(Increase)/Decrease in Year	231	1,681	1,562	3,474	(66,264)	(62,790)
Balance at 31 March 2016 carried forward	(67,345)	(29,582)	(4,154)	(101,080)	(12,728)	(113,808)

	General Fund Balances	Capital Receipts Reserves	Capital Grants Unapplied	Total Usable Reserves	Unusable Reserves	Total Authority Reserves
	£000	£000	£000	£000	£000	£000
Balance at 1 April 2016	(67,345)	(29,582)	(4,154)	(101,080)	(12,728)	(113,808)
Movement in reserves during 2016/17						
Total Comprehensive Income and Expenditure	10,697	0	0	10,697	45,699	56,396
Adjustments between accounting basis & funding basis under regulations (Note 18)	(4,611)	6,596	(3,098)	(1,113)	1,113	0
(Increase)/Decrease in Year	6,086	6,596	(3,098)	9,584	46,812	56,396
Balance at 31 March 2017 carried forward	(61,259)	(22,986)	(7,251)	(91,496)	34,084	(57,412)

3. Balance Sheet

The Balance Sheet shows the value of the Authority's assets and liabilities as at 31st March. The Authority's net assets (assets less liabilities) are matched by the Authority's reserves.

31 March 2016			31 March 2017
20.0			
£000	-	Notes	£000
461,133	Property, Plant & Equipment	19	513,119
669	Heritage Assets	21	802
5,000	Long Term Investments	9 & 10	5,000
1,291	Intangible Assets	20	1,379
8,095	Long Term Debtors	7	8,510
476,187	Long Term Assets		528,810
80,873	Short Term Investments	9 & 10	66,030
46	Inventories	36	35
30,225	Short Term Debtors	7	30,772
7,288	Assets Held for Sale	22	7,000
23,311	Cash and Cash Equivalents	14	30,410
141,744	Current Assets		134,247
(16,178)	Short Term Borrowing	9 & 10	(15,145)
(59,345)	Short Term Creditors	8	(63,293)
(1,445)	Current Provisions	11	(757)
(76,968)	Current Liabilities		(79,195)
(6,516)	Provisions	11	(5,518)
(116,976)	Long Term Borrowing	9 & 10	(113,010)
(32,346)	Other Long Term Liabilities	9	(30,939)
(263,154)	Pension Liability	32	(368,109)
(8,162)	Capital Grants Receipts in Advance	6	(8,874)
(427,155)	Long Term Liabilities		(526,450)
113,808	Net Assets		57,412
(101,080)	Usable Reserves	16	(91,496)
(101,080)	Unusable Reserves	17	34,085
(12,720)	Total Reserves	17	(57,412)
(113,000)	I Olai NESEI VES		(31,412)

4. Cash Flow Statement

The Cash Flow Statement shows the changes in cash and cash equivalents of the authority during the reporting period. The statement shows how the authority generates and uses cash and cash equivalents by classifying cash flows as operating, investing and financing activities. The amount of net cash flows from operating activities indicates the extent to which the operations of the authority are funded by way of taxation and grant income or from the recipients of services provided by the authority. Investing activities represent the extent to which cash outflows have been made for resources, which are intended to contribute to the authority's future service delivery. Cash flows arising from financing activities are useful in predicting claims on future cash flows by providers of capital (i.e. borrowing) to the authority.

2015/16		2016/17
	<u> </u>	
£000		£000
(4,702)	Net (surplus) or deficit on the provision of services	10,697
(30,553)	Adjustments to net surplus or deficit on the provision of services for non cash movements (note 15a) Adjustments for items included in the net surplus or deficit	(32,710)
23,671	on the provision of services that are investing and financing activities (note 15b)	25,493
	The state of the s	
(11,583)	Net Cash flows from Operating Activities (note 15c)	3,479
8,423	Investing Activities (note 15d)	(14,364)
(827)	Financing Activities (note 15e)	3,786
(3,987)	Net (increase) or decrease in cash and cash equivalents	(7,099)
19,324	Cash and cash equivalents at the beginning of the reporting period	23,311
23,311	Cash and cash equivalents at the end of the reporting period (Note 14)	30,410

NOTES TO THE CORE FINANCIAL STATEMENTS

	Page
1. Income and Expenditure	19
2. Debtors, Creditors and Cash Flows	28
3. Reserves	46
4. Capital	59
5. Schools	70
6. Members, Officers and Related Parties	73
7. Pension Fund	79
8. Other Disclosure Notes	87
9. Technical Annex – Accounting Policies	95

INCOME AND EXPENDITURE

1. Expenditure and Funding Analysis

The objective of the Expenditure and Funding Analysis is to demonstrate to council tax payers how the funding available to the authority (ie government grants, rents, council tax and business rates) for the year has been used in providing services in comparison with those resources consumed or earned by authorities in accordance with generally accepted accounting practices. The Expenditure and Funding Analysis also shows how this expenditure is allocated for decision making purposes between the Council's departments. Income and expenditure accounted for under generally accepted accounting practices is presented more fully in the Comprehensive Income and Expenditure Statement.

Expenditure and Funding Analysis 2016/17						
_Department	Net Expenditure Chargeable to General Fund Balances £000	Differences between General Fund and CIES £000	Net Expenditure in the CIES £000			
Children, Schools and Families	55,663	(2,638)	53,025			
Community and Housing	67,116	1,983	69,099			
Corporate Services	9,011	3,204	12,215			
Environment and Regeneration	22,698	7,834	30,532			
Public Health	(331)	95	(236)			
Sub-total	154,157	10,478	164,635			
Other income and expenditure	(148,071)	(5,867)	(153,938)			
(Surplus) or deficit	6,086	4,611	10,697			
Opening General Fund balances	(67,345)					
Closing General Fund balances	(61,259)					

Analysis of Differences between General Fund and CIES

	Accounting	g Basis and Fun	ding Basis		
2016/17 Department	Adjustments for capital purposes (1) £000	Net change for pensions adjustments (2) £000	Other statutory adjustments (3)	Other presentational differences (4) £000	Total adjustments £000
Children, Schools and Families	(97)	4,095	2,204	(8,841)	(2,638)
Community and Housing Corporate	2,911	1,376	(39)	(2,265)	1,983
Services	4,875	(4,444)	(23)	2,796	3,204
Environment and Regeneration Public Health	14,486 0	1,856 88	(44) 0	(8,464) 7	7,834 95
Sub-total of adjustments within net cost of services	22,175	2,972	2,098	(16,767)	10,478
Other income and expenditure	(32,085)	9,144	308	16,767	(5,867)
Total adjustments	(9,910)	12,116	2,406	0	4,611

1. Adjustments for capital purposes

This column adds in depreciation and impairment and revaluation gains and losses in the services line, and for:

- Other operating expenditure adjusts for capital disposals with a transfer of income on disposal of assets and the amounts written off for those assets.
- Financing and investment income and expenditure the statutory Minimum Revenue Provision charge for capital financing and other revenue contributions are deducted from other income and expenditure as these are not chargeable under generally accepted accounting practices.
- Taxation and non-specific grant income and expenditure capital grants are
 adjusted for income not chargeable under generally accepted accounting
 practices. Revenue grants are adjusted from those receivable in the year to
 those receivable without conditions or for which conditions were satisfied
 throughout the year. The Taxation and Non Specific Grant Income and
 Expenditure line is credited with capital grants receivable in the year without
 conditions or for which conditions were satisfied in the year.

2. Net change for the pensions adjustments

This column adjusts for the difference between pension contributions paid in year and the cost of pensions as calculated on an IAS 19 basis:

- For services this represents the removal of the employer pension contributions made by the authority as allowed by statute and the replacement with current service costs and past service costs.
- For financing and investment income and expenditure the net interest on the defined benefit liability is charged to the CIES.

3. Other statutory adjustments

This column adjusts for other differences between amounts debited/credited to the Comprehensive Income and Expenditure Statement and amounts payable/receivable to be recognised under statute, including:

- The charge under Taxation and non-specific grant income and expenditure represents the difference between what is chargeable under statutory regulations for council tax and NDR that was projected to be received at the start of the year and the income recognised under generally accepted accounting practices in the Code. This is a timing difference as any difference will be brought forward in future surpluses or deficits on the Collection Fund.
- An adjustment for any unused employee holiday balances at year-end, which
 must be charged to the CIES, but is not chargeable to the General Fund (the
 charge is transferred to the accumulated absences reserve).

4. Presentational differences

This column adjusts for presentational differences, such as for leases and certain grants, between internal management reporting and reporting as per the Code of Practice.

2015/16 Comparative Figures

Expenditure and Funding Analysis 2015/16						
Department	Net Expenditure Chargeable to General Fund Balances £000	Differences between General Fund and CIES £000	Net Expenditure in the CIES £000			
Children, Schools and Families	52,509	(7,796)	44,714			
Community and Housing	63,085	1,712	64,797			
Corporate Services	11,811	1,640	13,451			
Environment and Regeneration	28,657	3,706	32,363			
Public Health	468	0	468			
Sub-total	156,530	(737)	155,792			
Other income and expenditure	(156,298)	(4,196)	(160,494)			
(Surplus) or deficit	231	(4,933)	(4,702)			
Opening General Fund balances	(67,576)					
Closing General Fund balances	(67,345)					

	Accounting	g Basis and Fun	ding Basis		
2015/16 Department	Adjustments for capital purposes (1) £000	Net change for pensions adjustments (2) £000	Other statutory adjustments (3)	Other presentational differences (4)	Total adjustments
<u> </u>	2000	2000	2000	2000	2000
Children, Schools and Families Community and	(1,531)	4,619	(732)	(10,151)	(7,796)
Housing Corporate	911	1,487	0	(686)	1,712
Services	2,198	(2,953)	0	2,395	1,640
Environment and					
Regeneration	10,531	1,819	0	(8,644)	3,706
Public Health	0	0	0	0	0
Sub-total of adjustments within net cost of					
services	12,109	4,972	(732)	(17,087)	(737)
Other income and expenditure	(31,868)	9,434	1,152	17,087	(4,196)
Total adjustments	(19,759)	14,406	420	0	(4,933)

2. EXPENDITURE AND INCOME BY NATURE

The Authority's expenditure and income is analysed as follows:

	2015/16	2016/17
	£000	£000
EXPENDITURE		
Employee expenses*	197,580	206,742
Other service expenses	274,324	268,821
Depreciation, Impairment losses and (revaluation		
increases) - Note 18	10,885	19,500
Support Service Recharges	(1,535)	(385)
Interest Payments (Note 9)	10,255	10,137
Precepts & Levies (Note 3)	926	928
Interest on net defined benefit liability (asset) (Note		
32)	9,434	9,144
Loss on disposal of academies (Note 4)	0	3,049
Expenditure relating to trading accounts (Note 4)	170	522
Total Expenditure	502,039	518,457
INCOME		
Fees, charges and other service income	(61,663)	(71,681)
Interest & investment income (Note 9)	(1,850)	(1,621)
Taxation & non-specific grant income (Note 5)	(173,958)	(168,743)
Government grants (Note 6)	(263,799)	(258,361)
Gain or loss on disposal of fixed assets (Note 3)	(4,671)	(6,151)
Other finance and investment income (Note 4)	(800)	(1,202)
Total Income	(506,741)	(507,760)
(Surplus) or Deficit on the Provision of Services	(4,702)	10,697

^{*}Includes the following expenditure on staff employed at voluntary-aided and foundation schools:

Employee Expenditure	2015/16 £'000	2016/17 £'000
VA Schools Total	28,162	29,171
Foundation Schools Total	5,627	5,950
Total	33,789	35,121

A segmental analysis of certain types of income and expenditure, as required by the Code of Practice (paragraph 3.4.2.99), is shown below:

2016/17 Segmental Analysis	Fees, charges and other service income £000	Revenues from transactions with other operating segments of the authority	Depreciation, amortisation and revaluations £000
Children, Schools and Families	(5,455)	4,846	(985)
Community and Housing	(15,230)	4,946	1,207
Corporate Services	(17,325)	(16,669)	4,875
Environment and Regeneration	(33,314)	6,338	14,402
Public Health	(358)	155	0
Total	(71,680)	(385)	19,500

2015/16 Segmental Analysis	Fees, charges and other service income	Revenues from transactions with other operating segments of the authority £000	Depreciation, amortisation and revaluations
Children, Schools and Families	(5,767)	5,179	(2,028)
	, ,	,	
Community and Housing	(14,913)	5,692	464
Corporate Services	(12,844)	(17,943)	2,198
Environment and			
Regeneration	(27,751)	5,358	10,251
Public Health	(388)	178	0
Total	(61,663)	(1,535)	10,885

3. OTHER OPERATING INCOME AND EXPENDITURE

2015/16		2016/17
£000		£000
926	Precepts and Levies	928
(4,671)	(Gains)/ losses on the disposal of non-current assets	(6,151)
(3,745)	Total	(5,223)

4. FINANCING AND INVESTMENT INCOME AND EXPENDITURE

2015/16		2016/17
£000		£000
10,255	Interest payable and similar charges (Note 9)	10,137
9,434	Net interest on defined pension liability (Note 32)	9,144
(1,850)	Interest receivable and similar income (Note 9)	(1,621)
170	Trading accounts not related to services (Note 35)	522
0	Loss on the disposal of academies	3,049
(800)	Other (income)/expenditure	(1,202)
17,209	Total	20,028

5. TAXATION AND NON-SPECIFIC GRANT INCOMES

2015/16		2016/17
£000		£000
(80,155)	Council tax income	(82,394)*
(25,695)	Non domestic rates (see Note 6) Non-ringfenced government grants (see Note 6)	(25,880)*
(16,327)	Capital grants and contributions (see Note 6)	(16,214)
(173,958)	Total	(168,743)

^{*}Figures include £1,617k council tax income and £242k NDR income, which had been over-paid by taxpayers prior to 2010/11. These receipts have been recognised in 2016/17 because they are now beyond the statutory period during which they could legally be reclaimed.

6. GRANT INCOME

The London Borough of Merton credited the following grants, contributions, donations and taxation income to the Comprehensive Income and Expenditure Statement in 2016/17:

	2015/16	2016/17
Credited to Taxation and Non Specific Grant	000£	£000
Income		
Council Tax	(80,155)	(82,394)
Revenue Support Grant	(30,425)	(23,156)
Business Rates	(25,695)	(25,880)
Top-up Grant	(7,841)	(7,906)
Capital Grant Income	(16,327)	(16,214)
PFI Contribution	(4,797)	(4,797)
New Homes Bonus Grant	(3,679)	(4,734)
Section 31 Grant	(1,051)	(817)
Council Tax Freeze Grant	(867)	0
Education Services Grant	(2,594)	(2,350)
Other grants under £1 million	(528)	(495)
Total	(173,958)	(168,743)
Credited to Services		
Grants over £1million		
Schools Delegated Budget	(138,183)	(138,705)
Housing Benefits Subsidy	(91,149)	(87,302)
Public Health Grant	(10,071)	(10,998)
Benefits Administration	(1,074)	(985)
Pupil Premium	(5,991)	(5,875)
Sixth Form Funding	(5,543)	(5,436)
Universal Infant Free School Meals	(2,206)	(2,347)
Adult Education Main	(1,487)	(1,075)
Total grants under £1million*	(8,095)	(5,636)
Total Grants	(263,799)	(258,361)
Contributions over £1million		
Contributions from CCG	(1,429)	(1,165)
Registered Nursing Care Contribution	(1,237)	(59)
Local Taxation Services	(1,001)	(972)
Shared Legal Service	(4,204)	(7,059)
Recharge for out of borough SEN support	(1,267)	(1,001)
Total contributions under £1million	(10,166)	(8,725)
Total Contributions	(19,304)	(18,980)
TOTAL GRANTS AND CONTRIBUTIONS Trant income credited to services to fund REFCUS	(283,103)	(277,341)

^{*}Includes grant income credited to services to fund REFCUS.

The Authority has received a number of capital grants that have yet to be recognised as income as they have conditions attached to them, which if not met, will require the monies to be returned. The balances at the year end are shown in the following table.

Long Term Liabilities - Capital Grants Receipts in Advance

	2015/16	2016/17
	£000	£000
Government Grants and other contributions	(616)	(353)
2. Section 106	(6,943)	(8,067)
3. Schools Capital Grants	(604)	(454)
Total	(8,162)	(8,874)

DEBTORS, CREDITORS AND CASH FLOWS

7. DEBTORS

In 2016/17, the Council implemented a new financial system, which provides a superior analysis of debtor and creditor classifications from FY2016/17 onwards. This superior analysis accounts for significant year-on-year movements between debtor/creditor categories compared to 2015/16. It has not been possible to re-state 2015/16 comparatives and the accounts preparer has concluded that a re-statement would not add any material benefit to users of the accounts.

Gross	Impairment	31 March		Gross	Impairment	31 March
Debt		2016		Debt		2017
		Net Debt				Net Debt
£000	£000	£000		£000	£000	£000
			Long Term Debtors			
776	0	776	Other local authorities	741	0	741
10,921	(3,602)	7,319	Bodies external to general government	14,153	(6,384)	7,769
11,697	(3,602)	8,095	Total Long Term Debtors	14,894	(6,384)	8,510
			Short Term Debtors			
5,286	0	5,286	Central government bodies	4,143	0	4,143
0	0	0	NHS bodies	1,707	0	1,707
0	0	0	Public corporations and trusts	170	0	170
0	0	0	Other local authorities	1,480	0	1,480
36,162	(11,304)	24,858	Bodies external to general government	31,995	(8,724)	23,271
41,529	(11,304)	30,225	Total Short Term Debtors	39,496	(8,724)	30,772
53,226	(14,906)	38,320	Total Debtors	54,390	(15,108)	39,282

Financial Instruments in Debtors

Gross	Impairment	31 March		Gross	Impairment	31 March
Debt		2016		Debt		2017
		Net Debt				Net Debt
£000	£000	£000	_	£000	000£	£000
			Long Term Debtors			
776	0	776	Other local authorities	741	0	741
7,338	(463)	6,875	Bodies external to general government	7,492	(522)	6,970
8,114	(463)	7,651	Total Long Term Debtors	8,233	(522)	7,711
			_			
			Short Term Debtors			
0	0	0	NHS bodies	1,707	0	1,707
0	0	0	Public corporations and trusts	170	0	170
0	0	0	Other local authorities	1,480	0	1,480
17,763	(2,372)	17,763	Bodies external to general government	23,222	(2,438)	20,784
20,135	(2,372)	17,763	Total Short Term Debtors	26,579	(2,438)	24,141
			Total Financial Instruments in			
28,249	(2,835)	25,414	Debtors	34,812	(2,960)	31,852

8. CREDITORS

31 March 2016		31 March 2017
		£000
2000	Short Term Creditors	2000
(3,352)	Central government bodies	(12,551)
(1,420)	Other local authorities	(3,955)
(217)	NHS bodies	(1,554)
0	Public Corporations and Trusts	(223)
(54,356)	Bodies external to general government	(45,012)
(59,345)	Total Short Term Creditors	(63,293)

Financial Instruments in Creditors

31 March 2016		31 March 2017
£000		£000
2000	Short Term Creditors	2000
0	Central government bodies	(4,695)
(756)	Other local authorities	(3,955)
(217)	NHS bodies	(1,554)
0	Public Corporations and Trusts	(223)
(38,898)	Bodies external to general government	(28,950)
	Total Financial Instruments in Short Term	
(39,871)	Creditors	(39,376)

9. FINANCIAL INSTRUMENTS

Financial Instruments are contractual arrangements for the transfer of cash and include all debtors and creditors arising other than from statutory requirements. They do not include debtors and creditors that arise through statutory requirements such as local taxes and government grants.

The Authority is required to disclose the risks inherent in its usage of financial instruments in its treasury activities, their significance, and how they are managed (Note 10). The following tables show the location of financial instruments within the Authority's accounts.

Categories of Financial Instruments

	Long	-term	Curi	rent
	31 March 2016	31 March 2017	31 March 2016	31 March 2017
	£000	£000	£000	£000
Investments				
Loans and receivables	5,000	5,000	80,873	66,030
Total investments	5,000	5,000	80,873	66,030
Debtors				
Loans and receivables	7,651	7,711	17,763	24,141
Total debtors	7,651	7,711	17,763	23,941
Borrowings				
Financial liabilities at amortised cost	116,976	113,010	16,178	15,145
Total borrowings	116,976	113,010	16,178	15,145
Other Liabilities				
PFI and Finance Lease Liabilities	32,226	30,841	1,638	1,560
Total other liabilities	32,226	30,841	1,638	1,560
Short Term Creditors				
Other Financial liabilities at amortised cost	N/A	N/A	38,233	34,279
Total creditors	N/A	N/A	38,233	34,279

The Authority's policy is to undertake its treasury activities within the scope of the CIPFA Code of Practice for Treasury Management. The annual treasury strategy, which is approved by Council, is developed with recognition of treasury risks, and includes Prudential Indicator limits for the overall amount of borrowing. The term (maturity) and fixed/variable interest rate characteristics of borrowing and investment are also considered. The treasury strategy also sets out the Authority's criteria for the minimum creditworthiness required for investment counter parties.

Income, Expense, Gains and Losses

		2015/16			2016/17		
	Financial Liabilities measured at amortised cost Financial Assets: Loans and Receivables Total		Financial Liabilities measured at amortised cost	Financial Assets: Loans and Receivables	Total		
	£000	£000	£000	£000	£000	£000	
Interest Expense - Borrowings Interest Expense - Finance	6,702	0	6,702	6,805	0	6,805	
Leases	3,533	0	3,533	3,302	0	3,302	
Fee Expenses	19	0	19	29	0	29	
Total Expenses in Surplus or Deficit on the Provision of Services	10,254	0	10,254	10,137	0	10,137	
Interest Income - Investments	0	(1,124)	(1,124)	0	(828)	(828)	
Interest Income - Finance Leases	0	(726)	(726)	0	(793)	(793)	
Total income in Surplus or Deficit on the Provision of Services	0	(1,850)	(1,850)	0	(1,621)	(1,621)	
Net gain/loss for the year	10,254	(1,850)	8,404	10,137	(1,621)	8,516	

Investments

All short and long-term investments are in compliance with the Authority's investment policy.

Investment Profile		31 March 2016	31 March 2017
		£000	£000
Long term		5,000	5,000
Short term		80,400	65,900
Accrued Investment Income		473	130
Total		85,873	71,030
Investments - Movement in	year		000£
Investments at 1 April			
2016			85,873
Change in investment manage	ged internally		(14,500)
Change in accrued investment	nt income		(343)
Investment at 31 March 201	17		71,030
Long term investment (book	value)		5,000
Short term investment (book	value)		65,900
			Unrealised
	Book Value	Fair Value	Profits/(Losses)
	£000	£000	£000_
Managed Internally	66,030	66,087	57
Managed Externally	5,000	5,000	0
Total	71,030	71,087	57

Fair Value of Assets and Liabilities

Fair value is defined as 'the price that would be received to sell an asset or paid to transfer a liability in an orderly transaction between market participants at the measurement date'. Fair value has been assessed by calculating the present value of the cash flows that take place over the remaining life of the instruments (Level 2 in the IFRS fair value hierarchy).

The fair value of the Authority's internally managed investment portfolio is not materially different to the book value, and is disclosed in the table above.

The fair value of the Authority's investments is greater than the book value because the Council's portfolio of assets includes a number of fixed rate investments where the interest rate receivable is higher than the rates available for similar investments in the market at the balance sheet date. This shows a notional future gain based on economic conditions at 31 March 2017 arising from counter-parties' commitment to pay interest to the Council above current market rates.

In line with FRS25, IFRS7 and IFRS13 on Financial Instruments, the Authority has calculated the fair value of its borrowing portfolio in the following table. The calculation of fair value involves estimating the premium payable on each loan if it were redeemed at year end, and adding this to the outstanding principal. All loans are at fixed rates and do not include derivatives, to which the Authority is directly exposed. The Authority is not able to package its debt as a marketable security and no adjustment is required to the book value of these loans on the balance sheet.

The methods and assumptions used in the valuation technique were:

- For Public Works Loan Board (PWLB) debt, fair values as at 31st March 2017 published by PWLB have been used.
- For other market debt, Net Present Value (NPV) methodology has been used, which provides an estimate of the value of future payments in today's terms. The discount rate used in the NPV calculation is usually equal to the current rate in relation to the same instrument from a comparable lender and would be the rate applicable in the market on the date of valuation, for an instrument with the same duration date to maturity.

Borrowing at source -	31 Marc	ch 2016	31 March 2017		
Fair Value	Fair Value Book Value		Fair Value	Book Value	
	£000	£000	£000	£000	
Public Works Loan Board	66,548	52,010	70,307	52,010	
Market Loan	96,423	63,000	107,355	63,000	
Temporary Loan	15,008	15,000	9,998	10,000	
Stock Loan	2,271	1,966	2,077	1,966	
Total	180,250	131,976	189,737	126,976	

Borrowing - Maturity		
Profile	31 March 2016	31 March 2017
	£000	£000
Less than 1 year	15,000	13,966
Between 1 and 2 years	3,966	0
Between 2 and 5 years	0	4,000
Between 5 and 10 years	30,510	26,510
More than 10 years	82,500	82,500
Total Borrowings	131,976	126,976
Accrued Interest	1,178	1,179
	133,154	128,155

Balance Sheet figures are based upon the maturity profile of borrowings. No early repayment or impairment is recognised. Instruments with maturity of less than 12 months or trade or other receivables, fair value is assessed as the carrying amount or the billed amount. The fair value of the Council's total liabilities is greater than the carrying amount because the Council's portfolio of loans includes a number of fixed rate loans where the interest rate payable is higher than the rates available for similar loans in the market at the balance sheet date. This shows a notional future loss based on economic conditions at 31 March 2017 arising from a commitment to pay interest to lenders above current market rates. The fair value of PWLB loans of £70.3m measures the economic effect of the terms agreed with the PWLB compared with estimates of the terms that would be offered for market transactions undertaken at the Balance Sheet date. The difference between the carrying amount and the fair value measures the additional interest that the Authority will pay over the remaining terms of the loans under the agreements with the PWLB, against what would be paid if the loans were at prevailing market rates. However, the Authority has a continuing ability to borrow at concessionary rates from the PWLB rather than from the markets.

10. NATURE AND EXTENT OF RISKS ARISING FROM FINANCIAL INSTRUMENTS

The Council's activities expose it to a variety of financial risks including:

Credit Risk

Credit risk arises in the lending of surplus funds to banks, building societies and other local authorities as well as credit exposures to the Authority's customers.

Lending and Investments

In the case of lending/investing surplus funds, risk is minimised through the Authority's credit policy that seeks to ensure that invested funds (deposits) are at relatively low risk of deposit-taker default. The policy sets a minimum level of creditworthiness for deposits in individual financial institutions, assessed by reference to data from commercial credit rating agencies and credit default swap data. The minimum credit criteria for 2016/17 were as follows:

Category	Fitch	Moody's	Standard & Poor's	Definition
		Banks an	d Building So	cieties
Short Tem	F1	P-1	A-1	Highest credit quality on a 12 month view
Long Term	A-	А3	A-1	Very low expectation of credit risk developing
Viability/Rating	bbb+	C-	n/a	Adequate institution with limited weakness
Support	1	n/a	n/a	Expectation of central government support
Money Market Funds	AAAmmf	Aaa-mf	AAAm	

In addition to deposits in higher rated deposit-takers, the Authority may use an AAA rated Money Market Fund, (which spreads risk taking across deposit takers), and may also place deposits in UK public sector institutions, such as local authorities. At 31st March 2017 the disposition of investments was:

Category	£000	%	Spread (number of counterparties)	Fitch Rating
UK Clearing Banks	43,000	60.6%	2	F1, A, a-,1
UK Building Society	14,900	21.0%	1	F1, A, a-,1
Local Authority	3,000	4.2%	1	n/a
Pooled Property Fund	5,000	7.1%	1	AAAmmf
Non UK Banks	5,000	7.1%	1	AAA
Total	70,900	100%	6	

A high credit standard increases concentration of deposits in fewer institutions than would ideally be the case. However, it is considered that in prevailing market circumstances high credit quality is crucial, and outweighs the alternative of a wider spread of deposits across less well-rated counterparties. As and when credit ratings allow, efforts will be made to spread investment across additional deposit-takers.

<u>Current Deposits and Trade</u> Debtors

No losses or impairments were incurred in 2016/17, nor are expected for the duration of current deposits. The Authority does not generally allow credit for customers. The Authority's maximum potential exposure to credit risk is with trade debtors, which are reviewed individually to assess risk of default and need for a provision. Factors taken into account in the assessment include the stability of the organisation, the size of the debt, the age of the debt and what, if any, security such as a charge on property has been provided. The past-due amount of trade debts can be analysed by age as follows:

	31 March 2016	31 March 2017
	£000	£000
< 3 months	6,758	9,327
3 to 12 months	1,904	2,220
> 1 year	4,213	3,360
Total	12,875	14,907

<u>C</u>ash

The Authority's cash is held in a UK clearing bank and when the balance is significant, deposits are spread across a number of institutions to reduce risk.

Liquidity Risk

The Authority's ability to pay its financial commitments as and when due is supported by substantial resources. Also, it has a comprehensive cash flow management system that seeks to ensure that cash is available as needed. It plans a balanced annual budget that provides sufficient revenue to cover annual expenditure, and has access to borrowings from money markets and the Public Works Loans Board.

There is no significant risk that the Authority will be unable to raise finance to meet its commitments under financial instruments, although there is risk the Authority may be bound to replenish some of its borrowings at a time of unfavourable interest rates.

The maturity profile is designed to limit the consequence of significant amounts of finance being required when market conditions are difficult or expensive. The maturity analysis of financial liabilities is set out in the following table:

	31 N	larch 2016	31 March 2017	
	£000	%	£000	%_
Under 12 months	15,000	11.4%	13,966	11.0%
1yr to 2yrs	3,966	3.0%	0	0.0%
2yrs to 5yrs	0	0.0%	4,000	3.2%
5yrs to 10yrs	30,510	23.1%	26,510	20.9%
10yrs and over	82,500	62.5%	82,500	65.0%
Total	131,976	100%	126,976	100%

The above represents the nominal exposure to debt maturities, but some Lenders Option (LOBO) debt allows the Lender to prompt a repayment by requesting an

interest rate change that is unacceptable to the Authority. The risk of this occurring is limited by the current rate of interest on such debt, which is higher than current and forecast market rates. The Authority is therefore not exposed to immediate refinancing risk. In addition, if redemption were required, the Authority has adequate resources to finance it, and its occurrence would currently offer the prospect of cost saving.

LOBO debt exposure with market rates of:	Prospectively repayable / requiring Refinance	Proportion of total debt
	£000	%
4.00 - 4.99%	5,000	3.9
5.00 - 5.99%	34,000	26.8
6.00 - 6.99%	15,500	12.2
7.00 - 7.99%	2,000	1.6
8.00 - 8.99%	6,500	5.1
Total	63,000	49.6

None of the above debt is reasonably in prospect of option exercise. Liquidity is supported by the significant funds the Authority has under short-term cash investment. Fixed interest rate deposits (investments) are placed in maturities that balance the need to support liquidity for day-to-day cash flow needs with the spreading of investments over a range of periods to optimise investment return.

At 31st March 2017 the sources of potential borrowing appear unimpaired, and the maturity profile of investments, available to support liquidity going forward, is as follows:

Maturity Profile of Investments	£000	%_
April to June 2017	8,000	11.3
July to September 2017	21,900	30.9
October to December 2017	8,000	11.3
January 2018 to March 2018	23,000	32.4
April 2018 to June 2018	0	0.0
June 2018 to September 2018	0	0.0
October 2018 and beyond	10,000	14.1
	70,900	100.0

The Authority did not experience any liquidity problems in 2016/17 and does not anticipate any for 2017/18.

Interest Rate (or Market) Risk

The Authority is exposed to interest rate movements on its borrowings and investments as follows:

 Borrowing at variable rates – the interest expense charged to the Comprehensive Income and Expenditure Statement can rise or fall.

- Investments at variable rates the interest income credited to the Comprehensive Income and Expenditure Statement will rise or fall accordingly.
- Borrowing at fixed rates the fair value of the borrowing liability will fall if market rates rise and increase if rates fall.
- Investments at fixed rates the fair value of the assets will fall if rates rise and increase if rates fall.

If market interest rates move by 0.5% and 1.0%, with other variables held constant, the financial effect on the portfolio is estimated to be:

	2016/17	0.50%	1.00%	Mitigation
	£000	£000	£000	
Borrowings Investments	126,976 (70,900)	635 (355)	1,270 (709)	In the short term, a 0.5% or 1.0% rise in market interest rate is unlikely to have any impact on the existing debt portfolio because of the LOBO rates in the portfolio. On the other hand, should a 0.5% or 1.0% change in market interest rate be translated directly into a corresponding increase in investment rates, the existing investment portfolio will be affected to the extent by which the Authority is locked into its investments until maturity. A premium would be payable to unwind the fixed
Impact on CIES	N/A	280	561	deposits.

Borrowings

The Authority's portfolio of borrowings is effectively on long-term fixed rates, and the consequence of exposure to short-term rate movements is very limited. Prudential Indicators, incorporated into treasury strategy, set limits to control exposure to this prospective risk and the policy of maintaining a spread of transaction maturities over time acts to average and moderate the consequences of interest rate movements.

Maturity in	At 31	st March 2016	At 31st March 2017	
	£000	Interest Rate %	£000	Interest Rate %
Under 12 months	15,000	0.6	13,966	3.1
1 to 2 years	3,966	9.6	0	-
2 to 5 years	0	-	4,000	6.8
5 to 10 years	30,510	6.1	26,510	5.9
10 to 15 years	4,500	8.4	4,500	8.4
15 to 20 years	12,500	5.2	12,500	5.2
25 to 30 years	13,500	6.6	13,500	6.6
35 to 40 years	32,000	4.6	32,000	4.6
45 to 50 years	20,000	5.0	20,000	5.0
	131,976	5.1	126,976	5.3

Prudential Indicator Limits

Maximum % exposure to	2016/17	2017/18	2018/19	2019/20
Fixed rates	100	100	100	100
Variable rates	50	50	50	50

Investments

Investment strategy seeks to exploit the forecast trend in interest rates. If rates are expected to rise, then investments tend to be placed on variable rate terms or short fixed period to allow early re-investment at higher rates. If they are expected to fall, an extended fixed period will maintain income at a higher rate for longer. However, interest rate forecasts do not imply certainty, and optimising investment returns has to be balanced with the need to maintain adequate liquidity. Against this background a Prudential Indicator controls the balance between short-term investments, influenced by liquidity, and longer strategic investment.

	2016/17	2017/18	2018/19	2019/20
Maximum				
investment over 1				
year as				
percentage of total				
investments	50	50	50	50

At 31st March 2017, the investment portfolio's exposure to interest rates is set out in the following table.

_Deposit Maturity in:	At 31st	March 2016	At 31st March 2017		
	£000	Interest Rate %	£000	Interest Rate %	
0-3 months	4,300	1.0	8,000	0.4	
3-6 months	31,950	0.9	21,900	0.4	
6-9 months	33,200	1.0	8,000	1.0	
9-12 months	10,950	0.4	23,000	0.8	
over 12 months	5,000	4.0	10,000	2.5	
	85,400	1.1	70,900	0.9	

Note: Time deposits incur penalties if called before the end date, while the pooled property would incur selling fees.

PFI Borrowing

The PFI loans or liabilities and rate of interest payable are derived from the unitary payment schedule with New Schools and do not change.

Price Risk

The Authority (excluding its Pension Fund, which is subject to separate constraints) does not currently invest in financial instruments that are subject to market price volatility. If this were to change then the treasury strategy would be developed to manage these risks.

Foreign Exchange Risk

The Authority has no financial assets or liabilities denominated in foreign currencies (other than in respect of its Pension Fund), and thus has no exposure to loss arising from movements in exchange rates.

Refinancing and Maturity Risk

The Authority maintains a significant debt and investment portfolio. Whilst the cash flow procedures above are considered against the refinancing risk procedures, longer-term risk to the Council relates to managing the exposure to replacing financial instruments as they mature. This risk relates to both the maturing of longer-term financial liabilities and longer-term financial assets.

The approved treasury indicator limits for the maturity structure of debt and the limits placed on investments made for greater than one year in duration are the key parameters used to address this risk. The Council's approved treasury and investment strategies address the main risks and the central treasury team address the operational risks within the approved parameters. This includes:

- monitoring the maturity profile of financial liabilities and amending the profile through either new borrowing or the rescheduling of the existing debt; and
- monitoring the maturity profile of investments to ensure sufficient liquidity is available for the Council's day-to-day cash flow needs, and the spread of longerterm investments provide stability of maturities and returns in relation to the longer-term cash flow needs.

Overall Procedures for Managing Risk

The Authority's overall risk management programme focuses on the unpredictability of financial markets, and seeks to minimise potential adverse effects on the resources available to fund services.

11. PROVISIONS

	Short Term Provisions					
	Housing	Single Status	NDR Appeals	Housing Benefit Grant Clawback	Total	
	£000	£000	£000	£000	£000	
Balance at 1 April 2016	(234)	(52)	(185)	(974)	(1,445)	
Additional provisions made in 2016/17	0	0	(581)	0	(581)	
Amounts written back to revenue in 2016/17	231	0	0	693	924	
Adjustment between short and long term provision	0	0	(176)	0	(176)	
Amounts used in 2016/17	4	52	185	281	521	
Balance at 31 March 2017	0	0	(757)	(0)	(757)	

	Long 1	Long Term Provisions				
	Insurance Fund	NDR Appeals	Total			
	£000	£000	£000			
Balance at 1 April 2016	(4,319)	(2,197)	(6,516)			
Additional provisions made in 2016/17	(960)	0	(960)			
Adjustment between short and long term provision	0	176	176			
Amounts used in 2016/17	1,104	678	1,782			
Balance at 31 March 2017	(4,175)	(1,343)	(5,518)			

Outstanding Legal Cases

The Authority is not involved in any legal cases other than those already disclosed as contingent liabilities.

Injury and Damage Compensation Claims:

• Insurance Fund

The Authority, in line with most other authorities, self-insures for claims up to a certain value. As part of this it maintains an Insurance Fund to cover claims. The authority tops up the fund at year end, so it is maintained within the limits recommended by the authority's actuaries.

Other Provisions:

Housing

Following the stock transfer agreement made in March 2010, the authority set aside £0.343m as a provision for claims arising from health and safety and various design issues. At 31/03/2016, £0.234m remained in the provision for settlement of outstanding contracts. However, during 2016/17, the deadline for receiving new claims in relation to the stock transfer expired, therefore the provision has been written back to revenue.

Single Status

Single Status is a national agreement reached in 1997 aimed at modernising pay and rewards in Local Government. The agreement covers the introduction of a single job evaluation (JE) scheme for all Authority workers, a standardised working week and a pay and grading review which recognises equal pay for work of equal value. A further national implementation agreement was reached in 2004 under which local authorities would complete and implement local pay reviews. In 2016/17, the Authority utilised the provision in full, making payments totalling £0.052m. The remaining outstanding liability for single status allowances is not sufficiently material to require further provision.

NDR Appeals £2.100m

The Authority has a provision of £2.10m (£0.757m current, £1.353m non- current) for its share of appeals against NDR (Business Rates) charges. During 2016/17, £0.863m was charged against the provision, and an additional £0.581m set-aside to cover future appeals. The total £2.100m provision reflects an estimate of the potential effects of appeals that may be settled in future years.

Housing Benefit Grant Clawback

Following the audit of past grant claims, which had resulted in repayments to central government, the Authority provided £0.974m in 2015/16 to cover any future repayments due. During 2016/17, a charge of £281k was made against the provision in respect of prior grant claims. Following improvements to internal controls and a successful audit of 2015/16's grant claim, it is no longer probable that a repayment will be due to central government in respect of 2016/17's grant claim. Therefore, the remaining provision has been written back to revenue, with a sum set-aside within the Corporate Services earmarked reserve.

12. CONTINGENT LIABILITIES

Social Services

The Council faces two judicial reviews relating to social services. The first relates to a claim for the Council to fund an applicant's long term, preferred placement in care. The Council is defending itself against the claim, but if unsuccessful would be liable to fund the long-term placement and meet the applicants legal costs, estimated at £80,000.

The second judicial review claim was settled for £47,000 after year-end, on 7th April.

Due to inherent uncertainties surrounding the outcome of judicial reviews, the Council had not made provision for these in the accounts.

Employment Disputes

There are currently six employment disputes, where claims either have been or may be made against the Authority. The combined maximum, potential liability of the six disputes is estimated at £327k, however the Authority believes the true value of the claims to be significantly lower. Where appropriate, the Authority defends itself against claims and due to inherent uncertainties surrounding the outcome of disputes, the Council has not made provision for these in the accounts.

Education

There are currently two Special Education Needs Tribunal cases of note, with a combined maximum, potential liability estimated at £58k. Due to inherent uncertainties surrounding the outcome of tribunals, the Council has not made provision for these in the accounts.

Civil Litigation

There are currently three civil claims against the Authority, with a combined maximum, potential liability estimated at £65k. The Authority is defending the claims and due to the inherent uncertainty surrounding the outcome, the Council has not made provision for these in the accounts.

13. CONTINGENT ASSETS

Proceeds of Crime Act 2002 (POCA)

The Authority has a POCA Order following an LBM trading standards prosecution of a betting scam. A confiscation order of £6.1m was made in May 2014, to be paid by 14th November 2014, of which the Council would receive 37.5%, less the costs of the financial investigator. The sum was not paid in time and the defendants were consequently committed to serve seven and a half years imprisonment. However, the term of imprisonment does not extinguish the confiscation order and the £6.1million remains payable if the hidden assets can be traced.

Connexions Consortium

In 2011, the Connexions Consortium (which included LB Merton) terminated a contract with Centre for British Teachers Schools Trust (CfBT) in response to the withdrawal of government funding. At that point there was a dispute regarding whether redundant staff should have transferred back to the Royal Borough of Kingston-upon-Thames before being made redundant. The case was subsequently resolved by an industrial tribunal.

After meeting the costs associated with the tribunal cases, there remains a residual balance which will be held by RB Kingston until the threat of contractual litigation from CfBT no longer exists. The limitation period within which CfBT could commence an action of breach of contract expires on 12th July 2017. RB Kingston will continue to hold the balance until 13th July 2017, at which stage the funds will be distributed in accordance with the previously agreed formula for cost sharing. For LB Merton the total estimated refund will be £51,000.

14. CASH AND CASH EQUIVALENTS

The balance of Cash and Cash Equivalents is made up of the following elements:

31 March 2016		31 March 2017
£000		£000
2,049	Main bank account	12,865
1,322	Cash in transit (held by agents)	(137)
19,921	Cash advanced to schools	17,663
20	Cash advanced to establishments (Cash imprests)	19
23,311	Total Cash and Cash Equivalents	30,410

15. CASH FLOWS

15a. Adjustments to Net Surplus or Deficit on the Provision of Services for Non-Cash Movements

2015/16_	ADJUSTMENTS TO NET SURPLUS OR DEFICIT ON THE	2016/17
£000	PROVISION OF SERVICES FOR NON-CASH MOVEMENTS	000£
2000	Non Cash Movements	2000
(16,711)	Depreciation	(17,171)
5,972	(Impairment)/Revaluation increases	(1,791)
(584)	Amortisation	(538)
(2,600)	Carrying amount of non-current assets and non-current	(3,146)
(2,000)	assets held for sale, sold or derecognised	(3,140)
(14,406)	Movement in Pension Liability	(12,116)
(14,400)	(Increase)/decrease in provision for the impairment of bad	(12,110)
(120)	debts	(202)
(629)	(Increase)/decrease in Provisions	1,686
(023)	(indicase)/decrease in Frovisions	1,000
(29,078)		(33,278)
	Accruals Adjustments	
(22)	Increase/(decrease) in Inventories	(11)
4,451	Increase/(decrease) in Debtors	1,164
151	Increase/(decrease) in Interest Debtors	(343)
(6,036)	(Increase)/decrease in Creditors	(241)
(18)	(Increase)/decrease in Interest Creditors	(2)
(1,474)		567
(1,4/4)		307
(30,553)	Total	(32,710)

15b. Adjustments for Items Included in the Net Surplus or Deficit on the Provision of Services that are Investing and Financing Activities

2015/16		2016/17
	ADJUSTMENTS FOR ITEMS INCLUDED IN THE SURPLUS OR DEFICIT ON THE PROVISION OF SERVICES THAT ARE INVESTING AND	
£000	FINANCING ACTIVITIES	£000
6,357	Proceeds from the sale of PP&E, investment property and intangible assets	6,634
17,314	Any other items for which the cash effects are investing or financing cash flows	18,859
23,671	Total	25,493

15c. Cash Flow Statement - Operating Activities

2015/16		2016/17
	CASH FLOW STATEMENT - OPERATING	
£000	ACTIVITIES	£000
(20,102)	Employee and running costs less income	(4,663)
(1,699)	Interest received from investments and finance leases	(1,964)
6,685	Interest paid on borrowings	6,803
3,533	Interest paid in respect of finance leases	3,302
(11,583)	Net cash flows from operating activities	3,479

15d. Cash Flow Statement - Investing Activities

2015/16		2016/17
£000	CASH FLOW STATEMENT - INVESTING ACTIVITIES	£000
2000	CASITI LOW STATEMENT - INVESTING ACTIVITIES	2000
30,325	Purchase of property, plant and equipment, investment property and intangible assets	26,370
403,555	Purchase of short-term and long-term investments	383,400
(6,357)	Proceeds from the sale of property, plant and equipment,	(6,634)
	investment property and intangible assets	
(404,255)	Proceeds from short-term and long-term investments	(397,900)
(14,845)	Other receipts from investing activities	(19,600)
8,423	Net cash flows from investing activities	(14,364)

15e. Cash Flow Statement - Financing Activities

2015/16		2016/17
	CASH FLOW STATEMENT - FINANCING	
£000	ACTIVITIES	£000
(20,000)	Cash receipts of short and long term borrowing	0
1,842	Cash payments for the reduction of finance leases	1,249
16,910	Repayment of short- and long-term borrowing	5,000
421	Other payments/(receipts) from financing activities	(2,463)
	_	
(827)	Net cash flows from financing activities	3,786

RESERVES

16. USABLE RESERVES

	Balance			Balance			Balance
Usable Reserves	at	Transfers	Transfers	at	Transfers	Transfers	at
	31 March	out	in	31 March	out	in	31 March
	2015	2015/16	2015/16	2016	2016/17	2016/17	2017
	£000	£000	£000	£000	£000	£000	£000
General Fund:							
Balances held by schools	(8,535)	0	(1,969)	(10,504)	2,258	0	(8,246)
General Fund Balances	(15,151)	0	0	(15,151)	2,372	0	(12,778)
Earmarked reserves	(43,890)	9,450	(7,250)	(41,690)	5,762	(4,307)	(40,235)
Total General Fund	(67,575)	9,450	(9,219)	(67,345)	10,393	(4,307)	(61,259)
Capital:							
Capital Receipts Reserves	(31,263)	9,082	(7,401)	(29,582)	12,993	(6,397)	(22,986)
Capital Grants Unapplied	(5,715)	4,266	(2,705)	(4,154)	830	(3,928)	(7,251)
Total Capital	(36,978)	13,349	(10,106)	(33,735)	13,823	(10,325)	(30,237)
Total Usable Reserves	(104,554)	22,798	(19,324)	(101,080)	24,216	(14,632)	(91,496)

General Fund Balance - This fund includes any surplus after meeting net expenditure on Council services.

Earmarked Reserves - Earmarked reserves are amounts set aside from the General Fund to provide financing for future expenditure plans. Also included in this note are amounts held by schools under delegated schemes and amounts set aside to meet future insurance claims. (see Note 11 for detail)

Capital Receipts Reserve - This represents receipts from the sale of land and other assets. The reserve can be used for the repayment of external loans, or transferred to the capital adjustment account to finance capital expenditure.

Capital Grants Unapplied - These are unapplied capital grants set aside for future capital expenditure. The balance includes Community Infrastructure Levy receipts totalling £6.75m.

Transfers to/from Earmarked Reserves

	Balance at 31st March	Net Transfer (to)/from	Balance at 31st March	Net Transfer (to)/from	Balance at 31st March
Reserve	2015	Reserve	2016	Reserve	_ 2017_
_					
	£000	£000	£000	£000	000£
Outstanding Council Programme Board	(9,515)	3,233	(6,282)	1,363	(4,919)
For use in future years' budgets Revenue reserve for	(5,752)	(113)	(5,865)	(1,924)	(7,789)
capital/revenuisation	(6,062)	(1,685)	(7,747)	932	(6,815)
Renewable energy reserve	(1,441)	(82)	(1,523)	0	(1,523)
Repairs and renewals fund	(1,424)	200	(1,224)	77	(1,147)
Transforming families reserve	(414)	414	0	0	0
Pension fund additional contribution	(63)	0	(63)	(434)	(497)
Local land charges	(1,419)	(226)	(1,645)	(258)	(1,903)
Apprenticeships	(648)	242	(406)	104	(303)
Community care reserve	(1,386)	0	(1,386)	0	(1,386)
Local welfare support reserve	(614)	81	(533)	90	(443)
Economic development strategy	(1,148)	529	(620)	518	(101)
Corporate services reserves	(182)	(108)	(290)	(486)	(776)
Wimbledon tennis courts renewal	(77)	(25)	(101)	(25)	(126)
Governor support reserve	(52)	33	(19)	(24)	(43)
Redundancy costs reserve	0	0	0	(600)	(600)
New homes bonus scheme	0	(1,037)	(1,037)	746	(291)
Adult social care contributions	(425)	75	(350)	350	0
Culture & environment contributions	(447)	313	(134)	120	(13)
Culture & environment grants	(363)	(50)	(413)	163	(250)
Childrens & education grants	(650)	279	(371)	65	(307)
Supporting people balances	0	(65)	(65)	65	0
Housing planning development grants	(190)	89	(101)	101	(0)
Housing GF grants	(106)	0	(106)	0	(106)
Public health grant reserve	(1,154)	1,132	(22)	(325)	(347)
Children, schools & families reserve	0	(365)	(365)	365	0
Insurance reserves	(1,955)	0	(1,955)	0	(1,955)
DSG reserve	(3,585)	(784)	(4,368)	705	(3,663)
Refund of school PFI contributions	(400)	300	(100)	0	(100)
Schools reserve	(52)	52	(0)	0	(0)
School Standard Fund	0	0	0	(6)	(6)
Schools PFI fund	(4,366)	(235)	(4,600)	(226)	(4,826)
Total Earmarked Reserves	(43,890)	2,200	(41,690)	1,455	(40,235)

Purpose of Earmarked Reserves

<u>Outstanding Council Programme Board:</u> This reserve is held to fund the transformation of services for the Council.

<u>For use in future years' budgets:</u> These funds are used to balance any budgetary gaps, as identified in the medium term financial strategy, until agreed savings are achieved.

Revenue reserve for capital/revenuisation: The reserve provides revenue support towards funding capital expenditure and, where necessary, funds revenue expenditure which has been re-classified from the capital programme.

<u>Renewable energy:</u> To fund the cost of implementing renewable energy measures with lower carbon impact in Council buildings, as part of the Authority's strategy to reduce its environmental impact.

Repairs and renewals fund: To support day-to-day revenue expenditure, such as maintenance work, on fixed assets.

<u>Transforming families reserve:</u> The reserve is held to fund central government's troubled families initiative.

<u>Pension fund additional contribution:</u> This reserve is used to fund the costs of any enhanced early retirement benefits, which must be borne by the general fund.

<u>Local Land Charges:</u> The reserve will be used to fund any liability arising from potential legal challenges in relation to local land charges.

<u>Apprenticeships:</u> The reserve is used to fund the Authority's apprenticeship scheme.

<u>Community care reserve:</u> Used to fund learning and disability transition expenditure, including TUPE and redundancy cost from the NHS, and other learning and disability related expenditure.

<u>Local welfare support reserve:</u> Reserve holds any underspend arising from the local welfare support scheme.

<u>Economic development strategy:</u> For projects that support economic development in the Borough.

Governor support reserve: Service provided jointly with LB Sutton. This reserve holds an underspend from prior years. Expenditure must be agreed jointly by the two Boroughs.

<u>Wimbledon tennis courts renewal</u>: Funds held in accordance with the agreement for the upkeep of Merton's tennis courts.

<u>Corporate services reserves:</u> This reserve funds corporate projects and also provides a contingency to cover any Housing Benefit Subsidy Grant that may be clawed back from the Council by the Department of Work and Pensions.

<u>New homes bonus scheme:</u> Top-slice funding received from the Greater London Authority. The funds must be used to deliver three specific projects that contribute to London - Brighter Business: Resilience through energy efficiency; Morden Masterplanning; and Morden Retail Gateway.

<u>Adult social care contributions:</u> To be spent on vital social care services that also benefit the NHS.

<u>Culture & environment contributions:</u> The grants and funds will mainly be spent on the weekly collection support scheme.

<u>Culture & environment grants:</u> To hold unspent funds from various grants, including: Trees for Cities, Air Quality, Heat Networks Delivery Unit and Sports Blast

<u>Children & education grants:</u> The reserve holds unspent receipts from the following grants: Social Work Improvement Fund Training, Troubled Families, Adoption Reform, and SEN Reform.

Housing planning development grants; Funds are used to support housing planning developments.

Housing GF grants: Used to fund rent deposits for homeless people.

<u>Public health grant reserve:</u> Carry forward of unspent public health grant. The funds will be spent on public health related services

<u>Insurance reserves:</u> The Authority, in line with most other local authorities, self-insures for claims up to a certain value. The insurance reserve is held for this purpose.

<u>DSG reserve:</u> The reserve holds prior year underspends on the Dedicated Schools Grant. It is used to fund projects determined by the Schools Forum.

<u>Schools reserve:</u> Resources to support inspections preparation, project support, capacity building for transformation and commissioning post funding.

<u>Refund of schools' PFI contributions:</u> To fund the reimbursement of previous overpayments, made by three schools to the Authority, towards the Private Finance Initiative Scheme (see Note 27).

<u>Schools PFI fund:</u> Programmed reserve to balance general fund contributions to the PFI scheme evenly over the contract term.

17. UNUSABLE RESERVES

31 March 2016		31 March 2017
£000		£000
(84,678)	Revaluation Reserve	(128,905)
(187,067)	Capital Adjustment Account	(203,225)
263,154	Pensions Reserve	368,109
(5,319)	Deferred Capital Receipts Reserve	(5,481)
(1,703)	Collection Fund Adjustment Account	(1,395)
2,884	Accumulated Absences Account	4,983
(12,728)	Total Unusable Reserves	34,084

Revaluation Reserve

The Revaluation Reserve contains the gains made by the London Borough of Merton arising from increases in the value of its Property, Plant and Equipment and Intangible Assets. The balance is reduced when assets with accumulated gains are:

- revalued downwards or impaired and the gains are lost
- used in the provision of services and the gains are consumed through depreciation, or
- disposed of and the gains are realised.

The Reserve contains only revaluation gains accumulated since 1st April 2007, the date that the Reserve was created. Accumulated gains arising before that date are consolidated into the balance on the Capital Adjustment Account.

	2015/16 £000			2016/17 £000
	(73,934)	Balance at 1st April		(84,678)
(13,016)		Upward revaluation of assets	(50,269)	
0		Downward revaluation of assets and impairment losses not charged to the Surplus/ Deficit on the Provision of Services	3,130	
	(13,016)	Surplus or deficit on revaluation of non-current assets not posted to the Surplus or Deficit on the Provision of Services		(47,139)
2,271		Difference between fair value depreciation and historical cost depreciation	1,987	
1		Accumulated gains on assets sold or scrapped	925	
	2,272	Amount written off to the Capital Adjustment Account		2,912
	(84,678)	Balance at 31st March		(128,905)

Capital Adjustment Account

The Capital Adjustment Account absorbs the timing differences arising from the different arrangements for accounting for the consumption of non-current assets and for financing the acquisition, construction or enhancement of those assets under statutory provisions. The account is debited with the cost of acquisition, construction or enhancement as depreciation, impairment losses and amortisations are charged to the Comprehensive Income and Expenditure Statement (with reconciling postings from the Revaluation Reserve to convert fair value figures to a historical cost basis). The account is credited with the amounts set aside by the authority as finance for the costs of acquisition, construction and enhancement.

The account also contains revaluation gains accumulated on Property, Plant and Equipment before 1st April 2007, the date that the Revaluation Reserve was created to hold such gains.

	2015/16_	_		2016/17
	£000 (161,565)	Balance at 1st April		£000 (187,067)
	(2,272)	Amounts written out of the Revaluation Reserve		(2,912)
	(2,212)	7 mounts written out of the revalidation reserve		(2,012)
		Reversal of items relating to capital expenditure debited or credited to the Comprehensive Income and Expenditure Statement		
16,711		Charges for depreciation and impairment of non-current assets	17,171	
2,106		Revaluation losses charged to CIES for Property, Plant and Equipment where there is no prior Revaluation Reserve balance	12,071	
		Reversal of impairment charges to the CIES of non-current assets in prior years where the non-current assets have had an upward		
(8,078)		revaluation in year	(10,280)	
584		Amortisation of intangible assets	538	
1,006		Revenue expenditure funded from capital under statute	3,200	
		Amounts of non-current assets written off on derecognition or sale as		
2,600		part of the gain/ loss on disposal to the CIES	3,146	0=040
	14,929			25,846
	12,657	Net reversal of the cost of non-current assets consumed in the year		22,935
		in the year		
		Capital financing applied in the year:		
(9,082)		Use of Capital Receipts Reserve to finance new capital expenditure Application of grants and contributions to capital financing from the	(12,993)	
(18,895)		Capital Grants Unapplied Account	(15,791)	
		Statutory provision for the financing of capital investment charged		
(9,276)		against the General Fund	(8,615)	
(1,036)		Capital expenditure charged against the General Fund	(1,842)	
	(38,289)			(39,242)
	130	Loan Repayments		149
	(187,067)	Balance at 31st March		(203,225)

Pensions Reserve

The Pensions Reserve absorbs the timing differences arising from the different arrangements for accounting for post employment benefits and for funding benefits in accordance with statutory provisions. The authority accounts for post employment benefits in the Comprehensive Income and Expenditure Statement as the benefits are earned by employees accruing years of service, updating the liabilities recognised to reflect inflation, changing assumptions and investment returns on any resources set aside to meet the costs. However, statutory arrangements require benefits earned to be financed, as the authority makes employer's contributions to pension funds or eventually pays any pensions for which it is directly responsible. The debit balance on the Pensions Reserve therefore shows a substantial shortfall in the benefits earned by past and current employees and the resources the authority has set aside to meet them. The statutory arrangements will ensure that funding will have been set aside by the time the benefits come to be paid.

2015/16		2016/17
£000		£000
293,820	Balance at 1st April	263,154
(45,072)	Remeasurements of the net defined benefit liability/asset	92,839
31,310	Reversal of items relating to retirement benefits debited or credited to the Surplus or Deficit in the Provision of Services in the Comprehensive and Expenditure Statement	29,906
(16,904)	Employer's pensions contributions and direct payments to pensioners payable in the year	(17,790)
263,154	Balance at 31st March	368,109

Deferred Capital Receipts Reserve

The Deferred Capital Receipts Reserve holds the gains recognised on the disposal of non-current assets but for which cash settlement has yet to take place. Under statutory arrangements, the authority does not treat these gains as usable for financing new capital expenditure until they are backed by cash receipts. When the deferred cash settlement eventually takes place, amounts are transferred to the Capital Receipts Reserve.

2015/16		2016/17
£000		£000
(5,547)	Balance at 1st April	(5,319)
217	Correction of balance relating to previous years	(176)
11	Transfer of deferred sale proceeds credited as part of the gain/ loss on disposal to the Comprehensive Income and Expenditure Statement	14
(5,319)	Balance at 31st March	(5,481)

Collection Fund Adjustment Account

The Collection Fund Adjustment Account manages the differences arising from the recognition of Council Tax and Business Rates income in the Comprehensive Income and Expenditure Statement as it falls due from Council Tax and Business Rates payers compared with the statutory arrangements for paying across amounts to the General Fund from the Collection Fund.

2015/16		2016/17
£000		£000
(2,854)	Balance at 1st April	(1,703)
1,152	Amount by which council tax income credited to the Comprehensive Income and Expenditure Statement is different from council tax income calculated for the year in accordance with statutory requirements	308
(1,703)	Balance at 31st March	(1,395)

Accumulated Absences Account

The Accumulated Absences Account absorbs the differences that would otherwise arise on the General Fund Balance from accruing for compensated absences earned but not taken in the year, e.g. annual leave entitlement carried forward at 31st March. Statutory arrangements require that the impact on the General Fund Balance is neutralised by transfers to or from the Account.

2015/16		2016/17
£000		£000
3,616	Balance at 1st April	2,884
(3,616)	Settlement or cancellation of accrual made at the end of the preceding year	(2,884)
2,884	Amount accrued at 31st March	4,983
	Amount by which officer remuneration charged to the Comprehensive Income and Expenditure Statement on an accruals basis is different	
(732)	from remuneration chargeable in the year in accordance with statutory requirements	2,098

18. ADJUSTMENTS BETWEEN ACCOUNTING BASIS AND FUNDING BASIS UNDER REGULATIONS

The following tables detail the adjustments that are made to the total comprehensive income and expenditure recognised by the authority in the year in accordance with proper accounting practice to the resources that are specified by statutory provisions as being available to the authority to meet future capital and revenue expenditure.

2016/17

	Usable Re	serves		S
	General Fund Balance	Capital Receipts Reserves	Capital Grants Unapplied	Movement in Unusable Reserves
	£000	£000	£000	£000
Adjustments primarily involving the Capital Adjustment Account:				
Reversal of items debited or credited to the				
Comprehensive Income and Expenditure Statement:				
Charges for depreciation and impairment of non current assets	(17,171)			17171
Revaluation losses on Property Plant and Equipment Reversal of impairment charges to the CIES of non-current assets in prior years where the non-current assets have had an upward revaluation in	(12,071)			12,071
year	10,280			(10,280)
Amortisation of intangible assets	(538)			538
Revenue expenditure funded from capital under statute	(3,200)			3,200
Amounts of non current assets written off on disposal or	(3,146)			3,146
sale as part of the gain/loss on disposal to the				
Comprehensive Income and Expenditure Statement				
Insertion of items not debited or credited to the				
Comprehensive Income and Expenditure Statement:				
Statutory provision for the financing of capital investment	8,615			(8,615)
Capital expenditure charged against the General Fund balance	1,842			(1,842)
Adjustments primarily involving the Capital Grant				
Unapplied Account:				
Capital grants and contributions unapplied credited to the	18,889		(3,928)	(14,961)
Comprehensive Income and Expenditure Statement				
Application of grants to capital financing transferred to the			830	(830)
Capital Adjustment Account				
Adjustments primarily involving the Capital Receipts Reserve:				
Transfer of cash sale proceeds credited as part of the	6,249	(6,249)		
gain/loss on disposal to the Comprehensive Income and				
Expenditure Statement				

	Usable Re	eserves		S
	General Fund Balance	Capital Receipts Reserves	Capital Grants Unapplied	Movement in Unusable Reserves
	£000	£000	£000	£000
Use of the Capital Receipts Reserve to finance new capital expenditure		12,993		(12,993)
Repayment of debt		(149)		149
Adjustments primarily involving the Deferred Capital				
Receipts Reserve (England and Wales):				
Transfer of deferred sale proceeds credited as part of the	(14)			14
gain/loss on disposal to the Comprehensive Income and				
Expenditure Statement				
Correction of balance relating to previous years	176			(176
Adjustments involving the Pensions Reserve:				
Reversal of items relating to retirement benefits debited	(29,906)			29,90
or credited to the Comprehensive Income and Expenditure				
Statement (see Note 32)				
Employer's pensions contributions and direct payments to	17,790			(17,790
pensioners payable in the year				
Adjustments involving the Collection Fund Adjustments				
Account:				
Amount by which council tax income credited to the	(308)			308
Comprehensive Income and Expenditure Statement is				
different from council tax income calculated for the				
year in accordance with statutory requirements				
Adjustment involving the Accumulated Absences Account				
Amount by which officer remuneration charged to the				
Comprehensive Income and Expenditure Statement on an	(2,098)			2,098
accruals basis is different from remuneration chargeable in the				
year in accordance with statutory requirements				
Total Adjustments	(4,611)	6,596	(3,098)	1,11

2015/16

	Usa	able Reserv	/es	Ñ
	General Fund Balance	Capital Receipts Reserves	Capital Grants Unapplied	Movement in Unusable Reserves
	£000	£000	£000	£000
Adjustments primarily involving the Capital Adjustment Account:				
Reversal of items debited or credited to the				
Comprehensive Income and Expenditure Statement:				
Charges for depreciation and impairment of non current assets	(16,711)			16,711
Revaluation losses on Property Plant and Equipment Reversal of impairment charges to the CIES of non-current assets in prior years where the non-current assets have had an upward revaluation in	(2,106)			2,106
year	8,078			(8,078)
Amortisation of intangible assets	(584)			584
Revenue expenditure funded from capital under statute	(1,006)			1,006
Amounts of non current assets written off on disposal or	(2,600)			2,600
sale as part of the gain/loss on disposal to the				
Comprehensive Income and Expenditure Statement				
Insertion of items not debited or credited to the				
Comprehensive Income and Expenditure Statement:				
Statutory provision for the financing of capital investment	9,276			(9,276)
Capital expenditure charged against the General Fund balance	1,036			(1,036)
Revaluation gains charged direct to Revaluation Reserve				
Adjustments primarily involving the Capital Grant				
Unapplied Account:				
Capital grants and contributions unapplied credited to the	17,333		(2,705)	(14,628)
Comprehensive Income and Expenditure Statement			,	, , ,
Application of grants to capital financing transferred to the			4,266	(4,266)
Capital Adjustment Account				
Adjustments primarily involving the Capital Receipts Reserve:				
Transfer of cash sale proceeds credited as part of the	7,271	(7,271)		
gain/loss on disposal to the Comprehensive Income and				
Expenditure Statement				

	Usa	ble Reserv	es	es
	General Fund Balance	Capital Receipts Reserves	Capital Grants Unapplied	Movement in Unusable Reserves
	£000	£000	£000	£000
Use of the Capital Receipts Reserve to finance new capital expenditure Repayment of debt		9,082 (130)		(9,082) 130
Adjustments primarily involving the Deferred Capital				
Receipts Reserve (England and Wales):				
Transfer of deferred sale proceeds credited as part of the gain/loss on disposal to the Comprehensive Income and Expenditure Statement	(11)			11
Correction of balance relating to previous years	(217)			217
Adjustments involving the Pensions Reserve:				
Reversal of items relating to retirement benefits debited	(31,310)			31,310
or credited to the Comprehensive Income and Expenditure				
Statement (see Note 32)				
Employer's pensions contributions and direct payments to	16,904			(16,904)
pensioners payable in the year				
Adjustments involving the Collection Fund Adjustments				
Account:				
Amount by which council tax income credited to the	(1,151)			1,151
Comprehensive Income and Expenditure Statement is				
different from council tax income calculated for the				
year in accordance with statutory requirements				
Adjustment involving the Accumulated Absences Account				
Amount by which officer remuneration charged to the	732			(732)
Comprehensive Income and Expenditure Statement on an				
accruals basis is different from remuneration chargeable in the				
year in accordance with statutory requirements				
Total Adjustments	4,933	1,681	1,562	(8,176)

CAPITAL

19. PROPERTY, PLANT AND EQUIPMENT

Movements on Balances

Depreciation

The following useful lives and depreciation rates have been used in the calculation of depreciation:

Other Land and Buildings
 Vehicles, Plant, Furniture & Equipment
 Infrastructure
 20 - 50 years
 5 - 10 years
 25 years

Amortisation

Intangible Assets are amortised over 5 years

Capital Commitments

At 31st March 2017, the Authority has entered into a number of contracts for the construction or enhancement of Property, Plant and Equipment in 2017/18 and future years totalling an estimated £11.3m (£7.5m at 31/03/2016).

	Other Land and Buildings	Vehicles, Plant, Furniture & Equipment	Infrastructure Assets	Community Assets	Surplus Assets	Assets under construction	Total Property, Plant and Equipment	PFI Assets Included in Property, Plant and Equipment
	£000	£000	£000	£000	£000	£000	£000	£000
Cost or Valuation								
At 1 April 2016	354,927	20,584	155,577	0	7,026	1,472	539,586	57,376
Correction of balance relating to previous years	10	(37)	0	0	0	0	(27)	0
Additions	12,416	2,694	8,709	916	0	2,064	26,800	75
Revaluation increase/(decreases)	31,540	(1,908)	0	(916)	0	0	28,716	0
recognised in the Surplus/Deficit								
on the Provision of Services								
Derecognition - Disposals	(3,210)	(5,923)	0	0	0	0	(9,133)	0
Assets reclassified (to)/from held for Sale	288	0	0	0	0	0	288	0
At 31 March 2017	395,971	15,410	164,286	0	7,026	3,536	586,229	57,451
Accumulated Depreciation and Impairment								
At 1 April 2016	9,334	12,444	56,673	0	0	0	78,452	1,218
Correction of balance relating to previous years	0	(37)	0	0	0	0	(37)	0
Depreciation Charge	8,368	2,580	6,223	0	0	0	17,171	1,222
Depreciation written out to the Revaluation								
Reserve	(14,579)	(1,912)	0	0	0	0	(16,490)	0
Derecognition - Disposals	(147)	(5,840)	0	0	0	0	(5,986)	0
At 31 March 2017	2,977	7,236	62,897	0	0	0	73,110	2,440
Net Book Value								
At 31 March 2017	392,994	8,174	101,389	0	7,026	3,536	513,119	55,011
At 31 March 2016	345,593	8,140	98,904	0	7,026	1,472	461,133	56,158

Comparative Movements in 2015/16:

	Other Land and Buildings	S Vehicles, Plant, Furniture & Equipment	o O Infrastructure Assets	c c c c c c c c c c c c c c c c c c c	e Surplus Assets	e Assets under construction	Total Property, Plant and Equipment	PFI Assets Included in September 1999 Property, Plant and Equipment
Cost or Valuation	2000	2000	2000	2000	2000	2000	2000	2000
At 1 April 2015	328,956	22,782	157,446	0	2,000	358	511,542	57,295
Correction of balance relating to previous years	48	(48)	0	0	0	0	0	0
Additions	15,668	1,364	9,023	668	0	1,114	27,837	81
Revaluation increase/(decreases) recognised in the Revaluation Reserve	11,080	0	0	0	0	0	11,080	0
Revaluation increase/(decreases) recognised in the Surplus/Deficit on the Provision of Services	6,639	0	0	(668)	0	0	5,972	0
Derecognition - Disposals	0	(3,475)	(10,892)	0	0	0	(14,367)	0
Derecognition - Other	(2,439)	(39)	0	0	0	0	(2,478)	0
Reclassified to surplus assets	(5,026)	0	0	0	5,026	0	0	0
At 31 March 2016	354,927	20,584	155,577	0	7,026	1,472	539,586	57,376
Accumulated Depreciation and Impairment								
At 1 April 2015	4,056	12,345	61,521	0	0	0	77,922	0
Depreciation Charge	7,357	3,309	6,045	0	0	0	16,711	1,218
Depreciation written out to the Revaluation Reserve	(1,936)	0	0	0	0	0	(1,936)	0
Derecognition - Disposals	0	(3,199)	(10,892)	0	0	0	(14,091)	0
Derecognition - Other	(142)	(11)	0	0	0	0	(154)	0
At 31 March 2016	9,334	12,444	56,673	0	0	0	78,452	1,218
Net Book Value								
At 31 March 2016	345,593	8,140	98,904	0	7,026	1,472	461,133	56,158
At 31 March 2015	324,900	10,436	95,925	0	2,000	358	433,619	57,295

20. INTANGIBLE ASSETS

The London Borough of Merton accounts for its software as intangible assets, to the extent that the software is not an integral part of a particular IT system and accounted for as part of the hardware item of Property, Plant and Equipment. The intangible assets include both purchased licences and internally generated software.

All software is given a finite useful life, based on assessments of the period that the software is expected to be of use to the London Borough of Merton. The useful life assigned to the major software suites used by the London Borough of Merton is 5 years.

The carrying amount of intangible assets is amortised on a straight-line basis. The amortisation of £0.54m charged to revenue in 2016/17 (£0.58m in 2015/16) was charged to the IT Administration cost centre and then absorbed as an overhead across all the service headings in the Net Expenditure of Services. It is not possible to quantify exactly how much of the amortisation is attributable to each service heading.

The movement on Intangible Asset balances during the year is as follows:

	2015/16 Intangible Assets	2016/17 Intangible Assets
Delenge at start of years	£000	£000
Balance at start of year:	2 701	2.072
Gross carrying amounts Accumulated amortisation	3,701	2,973
	(2,062)	(1,682)
Net carrying amount at start of year	1,639	1,291
Disposals:		
Gross carrying amounts	(963)	(1 160)
, ,	` '	(1,168)
Accumulated amortisation	963	1,168
Additions:		
Purchases	235	626
Amortisation for the period	(584)	(538)
7 thortioalion for the period	(004)	(000)
Net carrying amount at end of year	1,291	1,379
Comprising:		
Gross carrying amounts	2,973	2,431
Accumulated amortisation	(1,682)	(1,052)
	1,291	1,379

21. HERITAGE ASSETS

The authority's collection of Heritage Assets consists of Regalia and Art. Much of the art is on display within the Civic Centre and Libraries. The Regalia is not generally accessible other than when in use and the higher value items are stored securely. All Heritage Assets are held on the Balance Sheet at insurance value, which is based on market values. Valuations were carried out in February 2017 by qualified external valuers, Denham's, a Sussex based firm of auctioneer's founded in 1884. There are four items within the Art collection and nine items within the Regalia with a valuation of £20,000 or above. The highest value item is the Chain of Office of the Mayor of the former Borough of Wimbledon, which has been valued at £104,000.

The following table shows the carrying value of Heritage Assets held by the authority at the Balance Sheet date:

	Art Collection £000	Regalia & Ceremonial £000	Total Assets £000
Cost or Valuation			
1 April 2016	197	472	669
Revaluations	(6)	139	133
31 March 2017	191	611	802

22. ASSETS HELD FOR SALE

	Current	
	2015/16	2016/17
	£000	£000
Balance outstanding at start of year Assets reclassified (to)/from Other Land & Buildings	7,288 0	7,288 (288)
The balance relates to property, plant and equipment- a car park at Wimbledon and garages at Ravensbury Avenue to be sold to developer.		
Balance outstanding at year end	7,288	7,000

23. IMPAIRMENT LOSSES

The Authority carried out an impairment review in 2016/17, the result of which was that there were no impairment losses recognised in the year.

24. CAPITAL EXPENDITURE AND CAPITAL FINANCING

The total amount of capital expenditure incurred in the year is shown in the table below (including the value of assets acquired under finance leases and PFI/PP contracts), together with the resources that have been used to finance it. Where capital expenditure is to be financed in future years by charges to revenue as assets are used by the London Borough of Merton, the expenditure results in an increase in the Capital Financing Requirement (CFR), a measure of the capital expenditure incurred historically by the London Borough of Merton that has yet to be financed. The CFR is analysed in the following table:

	2015/16	2016/17
	£000	£000
Opening Capital Financing Requirement	207,826	198,616
Capital Investment		
Property, Plant and Equipment	27,837	26,261
Intangible Assets	235	1,164
Revenue Expenditure Funded from Capital Under Statute	1,006	3,200
Sources of Finance	(0.000)	(40,000)
Capital receipts	(9,082)	(12,993)
Government grants and other contributions	(18,895)	(15,791)
Sums set aside from revenue:		
Direct revenue contributions	(1,036)	(1,842)
MRP	(9,276)	(8,616)
Closing Capital Financing Requirement	198,616	190,000
	100,010	.00,000
Decrease in underlying need to borrowing (unsupported by	(9,210)	(8,616)
government financial assistance)		
Increase/(Decrease) in Capital Financing Requirement	(9,210)	(8,616)

25. LEASES

Authority as Lessee

Finance Leases

In the past the Authority has acquired a variety of assets, including operational buildings and IT equipment, under finance leases. The last such lease for IT equipment has now ended and current policy is not to enter into any more. The assets acquired under these leases are carried as Property, Plant and Equipment in the Balance Sheet at the following net amounts:

31 March 2016		31 March 2017
£000		£000
2,544	Other Land and Buildings	2,871
	Vehicles, Plant, Furniture and	
261	Equipment	162
2,805	Total	3,033

The authority is committed to making minimum payments under these leases comprising settlement of the long term liability for the interest in the property acquired by the authority and finance costs that will be payable by the authority in future years while the liability remains outstanding.

The minimum lease payments are made up of the following amounts:

31 March 2016		31 March 2017
£000		£000
	Finance lease liabilities (net present value minimum lease payments):	
293	- current	79
553	- non current	390
62	Finance costs payable in future years	1
908	Total minimum lease payments	470

The minimum lease payments will be payable over the following periods:

	Minimum Lease Payments		Finance Lease Payments	
	31 March 31 March		31 March	31 March
	2016	2017	2016	2017
	£000	£000	£000	£000
Not later than one year Later than one year and not later than	293	79	293	79
five years	352	123	290	123
Later than five years	263	268	263	267
Total	908	470	846	469

The finance lease payments represent the long term liability excluding interest costs.

The minimum lease payments do not include rents that are contingent on events taking place after the lease was entered into, such as adjustments following rent reviews. In 2016/17, £0.264m contingent rents were payable by the Authority (£0.291m in 2015/16).

Operating Leases

The authority has acquired Land, Buildings and Vehicles by entering into operating leases. The minimum lease payments due under non-cancellable leases in future years are:

31 March 2016 £000		31 March 2017 £000
214	Not later than one year	1,465
665	Later than one year and not later than five years	5,670
1,066	Later than five years	6,023
1,945	Total	13,158

Authority as Lessor

Finance leases

The authority has leased out property at a number of sites across the borough on a finance lease basis. The authority has a gross investment in the lease, made up of the minimum lease payments expected to be received over the remaining term and the residual value anticipated for the property when the lease comes to an end. The minimum lease payments comprise settlement of the long term debtor for the interest in the property acquired by the lessee and finance income that will be earned by the authority in future years whilst the debtor remains outstanding.

The gross investment is made up of the following:

31 March 2016		31 March 2017
£000		£000
	Finance lease debtor (net present value of minimum lease payments):	
12	- current	15
5,484	- non current	5,469
20,054	Unearned finance income	19,729
2	Unguaranteed residual value of property	2
25,552	Gross investment in lease	25,215

The gross investment in the lease and the minimum lease payments will be received over the following period:

	Gross investment in the Lease		Minimum Lease Payments	
_	31 March 31 March		31 March 2016	31 March 2017
_	£000	£000	£000	£000
Not later than one year Later than one year and not later than	337	340	337	340
five years	1,360	1,360	1,360	1,360
Later than five years	23,855	23,515	23,852	23,512
Total	25,552	25,215	25,549	25,212

The minimum lease payments receivable do not include rents that are contingent on events taking place after the lease was entered into, such as adjustments following rent reviews. In 2016/17, £0.738m contingent rents were receivable by the authority (£0.339m in 2015/16).

Operating Leases

The authority leases out property and equipment under operating leases for the following purpose:

- For the provision of community services, such as sports facilities, tourism services and community centres.
- For economic development purposes to provide suitable affordable accommodation for local businesses.

The future minimum lease payments receivable under non-cancellable leases in future years are:

31 March 2016		31 March 2017
		_
£000		£000
3,055	Not later than one year	2,957
9,496	Later than one year and not later than five years	9,858
29,949	Later than five years	26,951
42,500		39,765

The minimum lease payments receivable do not include rents that are contingent on events taking place after the lease was entered into, such as adjustments following rent reviews.

SCHOOLS

26. DEDICATED SCHOOLS GRANT

The authority's expenditure on schools is funded primarily by Dedicated Schools Grant (DSG), which is provided by the Department for Education. DSG is ring-fenced and can only be applied to meet expenditure properly included in the Schools Budget, as defined in the School Finance and Early Years (England) Regulations 2015. The Schools Budget includes elements for a range of educational services provided on an authority-wide basis and for the Individual Schools Budget (ISB), which is divided into a budget share for each maintained school. Details of the deployment of DSG receivable for 2016/17 are as follows:

	Central	Individual	Total
	Expenditure	Schools	Expenditure
-	£'000	Budget_ £'000	£'000
Final DSG for 2016/17 before Academy recoupment			156,540
Academy figure recouped for 2016/17			(17,835)
Total DSG figure after Academy recoupment for 2016/17			138,705
Plus: Brought forward from 2015/16			4,368
Less: Carry-forward to 2017/18 agreed in advance			(3,901)
Agreed initial budgeted distribution in 2016/17	19,131	120,041	139,172
In year adjustments			0
Final budgeted distribution for 2016/17	19,131	120,041	139,172
Less: Actual central expenditure	(19,577)		(19,577)
Less: Actual ISB deployed to schools		(119,833)	(119,833)
Plus: Local authority contribution for 2016/17	0	0	0
Carry forward for 2016/17	(446)	208	(238)
Carry-forward to 2017/18 agreed in advance			3,901
Total carry forward 2017/18			3,663

The £3.663m balance is held in the DSG earmarked revenue reserve (see Note 16).

The following table shows a breakdown of the Authority's schools, by category, and the net surplus/(deficit) attributable to each.

School Category		2015/	16	2016/17	
		Number of Schools	Net surplus/ (deficit) £'000	Number of Schools	Net surplus/ (deficit) £'000
	Primary*	30	5,093	29	3,463
Maintained	Secondary	2	1,905	2	1,676
	Primary	11	1,366	11	999
Voluntary Aided	Secondary	2	551	2	563
Foundation	Foundation		600	1	316
Special Schools		4	988	4	1,229
Total		50	10,503	49	8,246

During 2016/17, one primary school became an Academy.

27. PRIVATE FINANCE INITIATIVES AND SIMILAR CONTRACTS

Property, Plant and Equipment

The Authority has a Private Finance Initiative (PFI) scheme under which six secondary schools were rebuilt by a PFI operator, NewSchools Ltd. Following a partial termination of the contract in 2006, two schools were transferred to academies. In 2013, a third school also became an academy, but remains within the PFI scheme. Under the PFI contract, which runs until 2030, NewSchools Ltd are contracted to provide soft services (such as caretaking and facilities maintenance) to the remaining three schools and one academy, in return for an annual payment. The contract does not allow for any of the four remaining schools to leave the arrangement before 2030. At the end of the arrangement, the Authority will retain ownership of the school land and buildings.

Value of Assets Held

The Authority's accounts include school buildings constructed under the PFI scheme.

	31 March 2016	31 March 2017	
	£000	2000	
Gross Value	57,376	57,451	
Accumulated Depreciation	(1,218)	(2,440)	
Net	56,158	55,011	

Value of Liabilities

The Authority has two long term liabilities relating to the original PFI scheme of six schools. The first liability is in respect of the capital works on the two schools that became academies in 2006. The second liability is in respect of the capital works incurred on the remaining three schools and one academy within the PFI scheme. The total combined liability is shown in the following table:

	Capital	Interest	Services	Total	
	£000	£000	£000	£000	
Mar 2018	1,481	3,441	4,087	9,008	
Mar 2019 - 2023	8,519	17,389	23,806	49,714	
Mar 2024 - 2028	14,830	16,752	22,905	54,487	
Mar 2029 - 2030	7,102	9,467	11,837	28,406	
Liability at 31st March 2017	31,932	47,049	62,635	141,617	
Liability at 31st March 2016	33,277	50,053	69,805	153,135	
Liability at 31st March 2015	34,734	54,860	75,339	164,932	

Partial Termination

	Capital	Interest	Services	Total
	£000	000£	£000	000£
Mar 2018	686	973	0	1,659
Mar 2019 - 2023	4,242	4,053	0	8,295
Mar 2024 - 2028	6,000	2,295	0	8,295
Mar 2029 - 2030	3,045	273	0	3,318
Liability at 31st March 2017	13,973	7,594	0	21,567
Liability at 31st March 2016	14,613	8,613	0	23,226
Liability at 31st March 2015	15,210	9,675	0	24,885

Three Schools and One Academy

	Capital	Interest incl. Contingent Rent	Services	Total
	£000	£000	£000	£000
Mar 2018	795	2,468	4,087	7,349
Mar 2019 - 2023	4,277	13,336	23,806	41,419
Mar 2024 - 2028	8,830	14,457	22,905	46,192
Mar 2029 - 2030	4,057	9,194	11,837	25,088
Liability at 31st March 2017	17,959	39,455	62,635	120,050
Liability at 31st March 2016	18,664	41,440	69,805	129,909
Liability at 31st March 2015	19,524	45,185	75,339	140,047

MEMBERS, OFFICERS AND RELATED PARTIES

28. MEMBERS' ALLOWANCES

The cost of members' allowances to the Authority is shown in the table below. The allowances include employer's national insurance contributions totalling £28k (£28k in 2015/16).

	2015/16	2016/17
	£000	£000
Salaries	0	0
Allowances	723	721
Expenses	0	0
Total	723	721

29. OFFICERS' REMUNERATION

The following table shows the number of staff whose total remuneration, excluding pensions contribution but including gross salary, expense allowances, supplements, compensation for loss of office (i.e. redundancy) and benefits, exceed £50,000 in bands of £5,000.

CIPFA guidance states that the disclosure should exclude staff where the authority is not the employer i.e. teaching staff employed at voluntary aided and foundation schools. Therefore, 58 voluntary aided and foundation school employees have been excluded from both 2016/17 and 2015/16 figures.

Remuneration Band	2015/16	2015/16	2016/17	2016/17
£	Teaching	Other	Teaching	Other
	Staff	Staff	Staff	Staff
50,000 - 54,999	65	53	76	50
55,000 - 59,999	44	26	36	21
60,000 - 64,999	13	19	22	16
65,000 - 69,999	13	9	8	18
70,000 - 74,999	9	15	11	16
75,000 - 79,999	5	4	8	3
80,000 - 84,999	3	1	5	2
85,000 - 89,999	2	4	1	4
90,000 - 94,999	2	5	4	3
95,000 - 99,999	0	1	0	2
100,000 - 104,999	1	0	0	0
105,000 - 109,999	1	0	0	1
110,000 - 114,999	1	0	0	1
115,000 – 119,999	0	2	1	1
120,000 - 124,999	0	1	1	0
125,000 - 129,999	0	0	0	0
130,000 - 134,999	1	0	0	0
135,000 - 139,999	0	3	0	3
140,000 - 144,999	0	0	0	0
145,000 – 149,999	0	0	0	0
150,000 - 154,999	0	0	0	0
155,000 – 159,999	0	0	0	0
160,000 - 164,999	0	0	0	0
165,000 - 169,999	0	0	0	0
170,000 – 174,999	0	0	0	0
175,000 – 179,999	0	0	0	0
180,000 - 184,999	0	0	0	0
185,000 - 189,999	0	1	0	1
Total	160	144	173	142

The numbers of exit packages with total cost per band and total cost of compulsory and other redundancies are set out in the following table. In line with CIPFA guidance, three foundation school employees have been excluded from 2016/17 figures and six voluntary aided and foundation school employees has been excluded from 2015/16 figures.

Exit package cost band (including special payments)	Number of compulsory redundancies		Number of other departures agreed		Total number of exit packages by cost band		Total cost of exit packages in each band	
£	2015/16	2016/17	2015/16	2016/17	2015/16	2016/17	2015/16	2016/17
							£	£
0 - 20,000	65	58	30	19	95	77	806,887	423,316
20,001 - 40,000	12	6	8	4	20	10	556,312	295,896
40,001 - 100,000	3	1	2	3	5	4	285,523	193,314
TOTAL	80	65	40	26	120	91	1,648,722	912,526

In accordance with the Accounts and Audit Regulations, there is a legal requirement to report the remuneration of certain senior employees:

- Senior employees whose salary is £150,000 or more per year must be identified by name
- Senior employees who meet the regulation's definition and whose salary is between £50,000 and £150,000 must be listed by job title. Current Directors have chosen to be named to aid transparency.

The following table provides this detail for 2016/17 and also the 2015/16 comparative year data with supporting sub-notes.

	20	115/16			2016/17			
Sub- Notes	Remuneration £	Employer's Pension contributions £	Total £	Post holder information	Sub- Notes	Remuneration £	Employer's Pension contributions £	Total £
6	185,000	25,715	210,715	Chief Executive Ged Curran	1	186,682	25,972	212,654
7	135,000	18,765	153,765	Director of Corporate Services Caroline Holland	2	136,351	18,953	155,304
8	119,660	7,882	127,542	Director of Community and Housing Simon Williams	3	109,522	0	109,522
9	135,000	18,765	153,765	Director of Children, Schools and Families Yvette Stanley	4	136,155	18,926	155,081
10	135,000	18,765	153,765	Director of Environment & Regeneration Chris Lee	5	136,155	18,926	155,081

Sub-notes 2016/17

1. Mr G. Curran, Chief Executive, remuneration was a salary of £186,682. Four additional separate payments were received, totalling £11,893, for Borough Returning Officer duties at the GLA election on 5 May 2016, Returning Officer duties at Figges Marsh and St Helier by elections on 5 May and 19 May 2016 respectively, and Counting Officer duties at the EU Referendum on 23 June

- 2016. A further £800 payment was also received for Local Authority Gold Team duties.
- 2. Ms C. Holland, Director of Corporate Services, remuneration was a salary of £136,351. Two separate payments were received, totalling £4,004, for Deputy Borough Returning Officer duties at the GLA election on 5 May 2016, and Deputy Counting Officer duties at the EU Referendum on 23 June 2016. A further £800 payment was also received for Local Authority Gold Team duties.
- 3. Mr S. Williams, Director of Community and Housing, remuneration was a salary of £109,522. Two additional separate payments were received, totalling £568, for Borough Returning Officer Assistant and Polling Station Inspector duties at the GLA election on 5 May 2016.
- 4. Ms Y. Stanley, Director of Children, Schools and Families, remuneration was a salary of £136,155. Two separate payments, totalling £568, were received for Borough Returning Officer Assistant and Polling Station Inspector duties at the GLA election on 5 May 2016.
- 5. Mr C. Lee, Director of Environment and Regeneration, remuneration was a salary of £136,155. Four separate payments, totalling £870, were received for Borough Returning Officer Assistant and Polling Station Inspector duties at the GLA election on 5 May 2016, and for Counting Officer Assistant and Polling Station Inspector at the EU Referendum on 23 June 2016.

2015/16

- 6. Mr G. Curran, Chief Executive, remuneration was a salary of £185,000. Two additional separate payments were received, totalling £7,336, for Local Authority Gold Team duties and for Acting Returning Officer duties at the General election on 7th May 2015 respectively.
- 7. Ms C. Holland, Director of Corporate Services, remuneration was a salary of £135,000. Two additional separate payments of £3,122 were received for Local Authority Gold Team duties and Deputy Local Returning Officer duties at the General election on 7th May 2015 respectively.
- 8. Mr S. Williams, Director of Community and Housing, remuneration was a salary of £119,660. Two additional separate payments were received, totalling £688, for Acting Returning Officer Assistant and Polling Station Inspector duties at the General elections on 7th May 2015. During 2015/16, the Director's contracted hours reduced from 1.0 full time equivalent to 0.8.
- Ms Y. Stanley, Director of Children, Schools and Families, remuneration was a salary of £135,000. Two separate payments, totalling £870, were received for Acting Returning Officer Assistant and Polling Station Inspector duties at the General elections on 7th May 2015.
- 10. Mr C. Lee, Director of Environment and Regeneration, remuneration comprised of salary of £135,000. Two separate payments, totalling £870,

were received Acting Returning Officer Assistant and Polling Station Inspector duties at the General election on 7th May 2015.

30. RELATED PARTIES

During the year, transactions with related parties arose as follows:

Central Government

The UK Government has significant influence over the operations of the Authority. It provides the statutory framework within which the Authority operates and the majority of its funding in the form of grants and prescribes the terms of many of the transactions that the Authority has with other parties (e.g. Council Tax bills, housing benefits). Details of grants received from government departments are set out in Note 6.

Members

Members of the Authority have direct control over the financial and operating decisions of the Authority. The total of members' allowances paid in 2016/17 is shown in Note 28.

This disclosure note has been prepared using the Authority's Register of Members' Interest in addition to a specific declaration obtained in respect of related party transactions from members and senior officers. The Authority issued 60 standard letters to members; 59 have responded to date.

During 2016/17, members of the Authority (or members of their immediate family or household) had links with the following organisations, which undertook related party transactions with LBM to the gross value of £6.29m (net £6.08m). The amounts disclosed below are those material to either party of the related party transaction (i.e. the Authority or the other entity).

Organisation	rganisation Nature of transaction	
		£000
Friends in St Helier	Grant Received from LBM	30
Merton and Morden Guild	Grant Received from LBM	30
Merton Priory Homes (MPH)	Capital receipts paid to LBM as part of VAT sharing and sale proceeds from Right to Buy agreements with MPH	(6,187)
North East Mitcham Community Association	Funding received from LBM	37
Faith in Action	Grant Received from LBM	10
Total		(6,080)

Senior Officers

Senior officers of the Authority also have direct control over the financial and operating decisions of the Authority. Senior officers are required to make a specific

declaration in respect of related party transactions. The Authority issued 29 standard letters to current senior officers; there have been 29 responses.

Three senior officers are directors of CHAS 2013 Ltd (see note 34). Otherwise, senior officers within the Authority did not hold any positions in other organisations which would enable them to significantly influence the policies of the Authority and result in a related party transaction of a material nature.

Voluntary Organisations

The Authority made grants and payments totalling £0.107m to voluntary and other organisations whose senior management included members of the Authority (or members of their immediate family or household). These payments are summarised in the above disclosure on members' related party transactions. In all instances the grants were made with proper consideration of declarations of interest. The Authority's Register of Members' Interest is open to public inspection on the Authority's website.

Pension Fund

The Pension Fund is a separate entity from the authority with its own Statement of Accounts. In 2016/17 an administration fee of £0.368m was paid by the Fund to the Authority (£0.323m in 2015/16, see Pension Fund Accounts, Note 11).

Entities Controlled by the Authority

Details of the transactions between the Authority and its subsidiary CHAS2013 Ltd are disclosed in Note 34.

PENSION FUND

31. PENSION SCHEMES ACCOUNTED FOR AS DEFINED CONTRIBUTION SCHEMES

Teachers employed by the Authority are members of the Teachers' Pension Scheme, administered by Capita Teachers' Pensions on behalf of the Department for Education (DfE). The scheme provides teachers with specified benefits upon their retirement, and the Authority contributes towards the costs by making contributions based on a percentage of members' pensionable salaries.

The scheme is a multi-employer defined benefit scheme. The scheme is unfunded and the Department for Education uses a notional fund as the basis for calculating the employers' contribution rate paid by local authorities. In 2016/17, the employer's contribution was 16.48% (15.49% average in 2015/16). Valuations of the notional fund are undertaken every four years.

The scheme has in excess of 3,700 participating employers and consequently the Authority is not able to identify its share of the underlying financial position and performance of the scheme with sufficient reliability for accounting purposes. For the purposes of this Statement of Accounts, it is therefore accounted for on the same basis as a defined contribution scheme. As a proportion of the total contributions into the Teachers' Pension Scheme during the year ending 31st March 2017, the Authority's own contributions equate to approximately 0.1%.

The Authority is responsible for the costs of any additional benefits awarded upon early retirement outside of the terms of the teachers' scheme. The Authority is not liable to the scheme for any other entities' obligations under the plan.

The Authority also pays an employer's contribution of 14.3% (14.0% in 2015/16) to the NHS Pension Scheme, for staff who transferred to the Authority but remain in the NHS scheme. The NHS scheme was previously a defined benefit scheme, with staff benefits linked to their average earnings in the final ten years of employment. From 1st April 2015, it became a career average revalued earnings scheme.

Contributions to the scheme for the current and previous year are set-out in the table below:

_	2015/16	2016/17
	£000	£000
Authority's contribution to DfE teacher's pension scheme	8,092	8,612
Authority's contribution to NHS pension scheme	120	116

Assuming a 1% staff pay award in 2017/18, an estimate of the contributions to be paid in the next financial year would be:

DfE Teacher's Pension Scheme: £8.70m

NHS Pension Scheme: £0.12m

32. DEFINED BENEFIT PENSION SCHEMES

Participation in Pension Schemes

As part of the terms and conditions of employment of its officers, the Authority makes contributions towards the cost of post employment benefits. Although the benefits will be payable in the future, (when employees retire), the Authority is required to disclose current payments towards employees' future entitlements.

The Authority participates in two post employment schemes:

- The Local Government Pension Scheme is administered locally by the London Borough of Merton, in accordance with the Local Government Pension Scheme Regulatory Framework 2015/16. This is a defined benefit scheme, whereby both the Authority and employees make contributions into a fund. The contributions are calculated with the aim of balancing pension liabilities and investment assets. The benefits payable in respect of service from 1st April 2014 are based on career average revalued earnings, rather than final salary. The scheme accounts are prepared in accordance with the Code of Practice on Local Authority Accounting in the UK 2016/17, which governs the preparation of financial statements for Local Government Pension Scheme funds.
- Discretionary post retirement benefits to fund early retirement. This is an unfunded defined benefit arrangement. Liabilities are recognised when awards are made but there is no accompanying investment builtup to meet these pension liabilities, so cash has to be generated to meet actual pension payments as they fall due.

Transactions relating to Post-employment Benefits

The following transactions have been made in the Comprehensive Income and Expenditure Statement and the General Fund Balance via the Movement in Reserves Statement during the year.

The cumulative remeasurement of the net defined benefit liability/asset recognised in the Comprehensive Income and Expenditure Statement is a loss of £92.839m (£45.072m gain in 2015/16).

	Local Governmen	
		n Scheme
	2015/16	2016/17
	£000	£000
Comprehensive Income and Expenditure Statement		
Cost of Services:		
Service Cost	21,421	20,269
Administration	455	493
Finance and Investment Income and Expenditure		
Net interest on defined liability	9,434	9,144
Total Post Employment Benefit Charged to	31,310	29,906
the Surplus or Deficit on the Provision of		
Services		
Other Post Employment Benefit Charged to the		
Comprehensive Income and Expenditure		
Statement		
Remeasurements of the net defined benefit liability/asset	(45,072)	92,839
Total Post Employment Benefit Charged to		
the Comprehensive Income and Expenditure Statement	(13,762)	122,745
Movement in Reserves Statement:		
Reversal of net charges made to the Surplus or Deficit for the		
Provision of Services for post employment benefits in accordance	(31,310)	(29,906)
with the Code	,	, , ,
Actual amount charged against the General		
Fund Balance for pensions in the year:		
Employers' contributions payable to scheme	16,904	17,790

Assets and Liabilities in relation to Post-Employment Benefits
Reconciliation of present value of the scheme liabilities (defined benefit obligation):

		overnment n Scheme
	2015/16	2016/17
	£000	£000
Opening Defined Benefit Obligation	775,379	745,771
Current Service Cost	20,728	20,713
Interest Cost	25,282	26,479
Change in financial assumptions Change in demographic assumptions Experience loss/(gain) on defined benefit obligation	(55,638) 0 (1,128)	189,704 13,256 (9,271)
Liabilities extinguished on settlements	(7)	(3,008)
Estimated benefits paid net of transfers in	(22,855)	(21,162)
Past service costs including curtailments	696	675
Contributions by Scheme participants	5,095	5,290
Unfunded pension payments	(1,781)	(1,711)
Defined Benefit Obligation at end of period	745,771	966,736

Reconciliation of fair value of the scheme (plan) assets:

		overnment n Scheme
_	2015/16	2016/17
	£000	£000
Opening fair value of Scheme assets	481,560	482,618
Interest on assets Return on assets less interest Other actuarial gains/(losses)	15,848 (11,694) 0	17,335 88,891 11,959
Actuarial gains (losses)	-	-
Administration expenses	(455)	(493)
Contributions by employer including unfunded	16,904	17,790
Contributions by Scheme participants	5,095	5,290
Estimated benefits paid plus unfunded net of transfers in	(24,636)	(22,873)
Settlement prices received/(paid)	(4)	(1,889)
Fair value of Scheme assets at end of period	482,618	598,628

The expected return on scheme assets is determined by considering the expected returns available on the assets underlying the current investment policy. Expected yields on fixed interest investments are based on gross redemption yields as at the balance sheet date.

Expected returns on equity investments reflect long-term real rates of return experienced in the respective markets. The estimated asset allocation for LBM as at 31st March is as follows:

	201	5/16	2016/17		
LBM asset share - bid value	£000	%	£000	%	
Equities	338,868	70	429,655	72	
Gilts	113,595	24	144,647	24	
Property	15,315	3	20,303	3	
Cash	14,840	3	4,023	1	
Total	482,618	100	598,628	100	

The above asset valuations are all based on Level 1 inputs (from the IFRS fair value hierarchy), with the exception of the property, which is valued using Level 1 and Level 2 inputs.

Scheme History

Present Value	2012/13	2013/14	2014/15	2015/16	2016/17
	£000	£000	£000	£000	£000
The Local Government Pension Scheme					
(LGPS)	(589,722)	(630,064)	(748,920)	(722,264)	(937,022)
Unfunded Liabilities	(23,119)	(24,634)	(26,459)	(23,507)	(29,714)
Fair value of assets in the LGPS	417,967	430,372	481,560	482,618	598,628
Surplus / (Deficit) in the scheme	(194,874)	(224,326)	(293,819)	(263,154)	(368,109)

The liabilities show the underlying commitments that the authority has in the long run to pay retirement benefits. The total liability of £368.1m has a substantial impact on the net worth of the authority as recorded in the balance sheet. However, statutory arrangements for funding the deficit mean that the financial position of the authority remains healthy. The Authority, through the advice of the actuary, provides additional employers contributions to the fund in support of the recovery of past service deficiencies over a twelve year period. The deficit on the local government scheme will be made good by increased contributions over the remaining working life of employees, as assessed by the scheme actuary.

Basis for Estimating Assets and Liabilities

	2015/16	2016/17
Long Term expected rate of return on assets in the scheme:	%	%
Mortality Assumptions		
Longevity at 65 for current pensioners retiring today at 65:		
Men	22.5	24.4
Women	25.8	26
Longevity at 65 for future pensioners retiring in 20 years at 65:		
Men	24.8	26.6
Women	28.1	28.3
Rate of Inflation	2.3	2.7
Rate of increase in salaries	4.1	4.2
Rate of increase in pensions	2.3	2.7
Rate for discounting scheme liabilities	3.6	2.7
Take up option to convert annual pension into retirement lump		
sum	50.0	50.0

The current estimate of the duration of the Authority's liabilities is 18 years.

The following assumptions have also been made:

Members will retire at one retirement age for all tranches of benefit, which will be the pension weighted average tranche retirement age.

10% of active members will take up the option under the new LGPS to pay 50% of contributions for 50% of benefits.

Sensitivity Analysis

A sensitivity analysis on the major assumptions used in calculating the Fund liabilities is shown in the following table.

Sensitivity Analysis	£000	£000	£000
Adjustment to discount rate	+0.1%	0.0%	-0.1%
Present value of total obligation	949,313	966,736	984,496
Projected service cost	31,527	32,289	33,070
Adjustment to long term salary increase	+0.1%	0.0%	-0.1%
Present value of total obligation	968,761	966,736	964,727
Projected service cost	32,289	32,289	32,289
Adjustment to pension increases and deferred revaluation	+0.1%	0.0%	-0.1%
Present value of total obligation	982,455	966,736	951,305
Projected service cost	33,070	32,289	31,526
	4.37		4.37
Adjustment to mortality age rating assumption	+1 Year	None	-1 Year
Present value of total obligation	1,003,603	966,736	931,266
Projected service cost	33,319	32,289	31,291

The sensitivity analysis shows the impact of adjusting individual assumptions. The analysis does not show the impact of adjusting combinations of assumptions, as this cannot easily be measured.

Estimation of Contributions to be paid in 2017/18

The table below shows the estimated contributions to be paid to the plan during 2017/18, assuming a 1% staff pay award.

	2016/17	2017/18
	Actual	Estimated
	£000	£000
Employers contributions -normal	11,901	13,144
Employers Additional Funding (Deficit Funding)	4,548	3,338
Employers Additional Funding (Pension Strain)	964	974
Employees contributions	5,762	5,820
Total	23,175	23,275

Associated Risks

Participating in a defined benefit pension scheme means that the Authority is exposed to a number of risks:

- Investment risk. The Fund holds investment in asset classes, such as equities, which have volatile market values and while these assets are expected to provide real returns over the long-term, the short-term volatility can cause additional funding to be required if a deficit emerges.
- Interest rate risk. The Fund's liabilities are assessed using market yields on high quality corporate bonds to discount the liabilities. As the Fund holds assets such as equities the value of the assets and liabilities may not move in the same way.
- Inflation risk. All of the benefits under the Fund are linked to inflation and so deficits may emerge to the extent that the assets are not linked to inflation.
- Longevity risk. In the event that the members live longer than assumed a deficit will emerge in the Fund. There are also other demographic risks.

In addition, as many unrelated employers participate in the London Borough of Merton Pension Fund, there is an orphan liability risk where employers leave the Fund but with insufficient assets to cover their pension obligations so that the difference may fall on the remaining employers.

All of the risks above may also benefit the Authority e.g. higher than expected investment returns or employers leaving the Fund with excess assets which eventually get inherited by the remaining employers.

OTHER DISCLOSURE NOTES

33. EVENTS AFTER BALANCE SHEET DATE

To date, there have been no post balance sheet events.

34. INTEREST IN SUBSIDIARIES & JOINT VENTURES

Subsidiary

CHAS 2013 Ltd provides businesses with health and safety pre-qualification assessments to nationally recognised standards.

CHAS 2013 Ltd is a wholly owned subsidiary of LB Merton, based in the Authority's offices at the Civic Centre in Morden. Its board of directors is chaired by LBM's Director of Corporate Services.

LBM's investment in CHAS 2013 Ltd is recognised and measured at cost in the Authority's balance sheet. LBM is exposed to variable returns from CHAS 2013 Ltd. In 2016/17, CHAS 2013 Ltd's total comprehensive income was £0.9m (£0.5m in 2015/16). Dividends received by LBM from CHAS 2013 Ltd are recognised within the Authority's comprehensive income and expenditure statement (CIES). In 2016/17, £0.4m dividend income was recognised (nil in 2015/16).

Separate from any dividends, CHAS 2013 Ltd also makes an annual licence fee payment to LBM, for use of intellectual property owned by the Authority. In 2016/17, the licence fee was £0.8m (2015/16 £0.8m), which has been recognised within financing and investment income and expenditure in the CIES. CHAS 2013 Ltd also makes a payment to LBM in return for the provision of support services, such as finance and HR. Support service and other recharges in 2016/17 totalled £1.29m.

LB Merton provides a banking facility to CHAS2013 Ltd. The cash balance generated by CHAS 2013 Ltd is held by LB Merton in its single entity Balance Sheet, with a corresponding creditor to reflect that this sum is owed to CHAS 2013 Ltd. At 31/03/2017, the sum owed to CHAS 2013 Ltd was £1.6m (£2.5m at 31/03/2016).

Audited abbreviated accounts of CHAS 2013 Ltd are filed with Companies House and available on request from:

London Borough of Merton Civic Centre London Road Morden SM4 5DX

On the grounds of materiality, it is considered unnecessary to produce Group Accounts which consolidate CHAS 2013 Ltd with the single entity accounts of the Authority. This is because they would not have a material effect on the overall

financial statements and therefore their inclusion would not provide any further benefit to the users of the Statement of Accounts.

Joint Venture

The Merton and Sutton Joint Cemetery Board (MSJCB) oversees the Merton and Sutton Joint Cemetery, which is situated on Garth Road in Morden.

MSJCB is jointly controlled by the London Boroughs of Merton and Sutton. Any cash balance belonging to MSJCB is held by LB Merton in its single entity Balance Sheet, with a corresponding creditor to reflect the sum owed to MSJCB. At 31/03/2017, including cash held and loans to MSJCB, there was a net debtor balance of £108k (net creditor balance of £24k at 31/03/2016).

On the grounds of materiality, consolidated Group Accounts for MSJCB and LB Merton have not been produced.

Audited accounts of MSJCB are available on request from:

London Borough of Merton Civic Centre London Road Morden SM4 5DX

35. TRADING OPERATIONS

The Authority has established trading units where the service is required to operate in a commercial environment and balance its budget by generating income from other parts of the Authority or from other organisations. A brief description is given below:

- Printing and Graphic Design: design and printing of official documents.
- Translation Services: provides translation and interpreting services.
- Transport: recharged income and expenditure for service department vehicles

Included within Financing and	2015/16	2016/17	
and Expenditure			
		£000	£000
	Turnover	(498)	(310)
	Expenditure	402	510
Printing and Graphic Design	(Surplus)/Deficit	(96)	200
	Turnover	(520)	(438)
	Expenditure	383	359
Translation Services	(Surplus)/Deficit	(137)	(79)
	Turnover	(9,740)	(10,303)
	Expenditure	10,143	10,704
Transport	(Surplus)/Deficit	403	401
All trading operations		2015/16	2015/16
		£000	£000
	Turnover	(10,758)	(11,051)
	Expenditure	10,928	11,573
Total	(Surplus)/Deficit	170	522

36. INVENTORIES

The stock balance of £0.036m in 2016/17 represents the complete stock relating to the Partnership Agreement with the Merton Clinical Commissioning Group and Integrated Community Equipment Services (ICES).

	Consumable		
	Stores 2015/16 2016/17 £000 £000		
Balance outstanding at the start of the year	68	46	
Purchases	730	746	
Recognised as an expense in the year	(752)	(757)	
Balance outstanding at year-end	46	35	

37. POOLED BUDGETS – Partnerships - Section 75

Community Equipment Services

During 2016/17 the Authority has continued to host a Partnership Agreement with the Merton Clinical Commissioning Group, under Section 75 of the National Health Service Act 2006, to provide integrated community equipment services (ICES). This includes the continued operation of the pooled funds in respect of these services.

POOLED FUND FOR COMMUNITY EQUIPMENT	Total	Total
SERVICES IN MERTON		
MEMORANDUM ACCOUNT	2015/16	2016/17
	£000	£000
INCOME		
PARTNERS' CONTRIBUTIONS		
Brought forward	199	217
LB Merton	330	339
Merton CCG	247	7
Additional From LB Merton	200	200
TOTAL CONTRIBUTIONS	976	763
EXPENDITURE		
Community Equipment Services	730	746
Stock Adjustment	22	11
Management & Support Costs	6	6
TOTAL EXPENDITURE	758	763
NET (UNDER) / OVERSPEND CARRIED FORWARD	(217)	0

Better Care Fund

The Better Care Fund (BCF) is a major policy initiative between local authorities, clinical commissioning groups and NHS providers. Its primary aim is to drive closer integration of care services and to improve outcomes for patients, service users and carers.

In 2016/17, the Authority commenced a partnership agreement, under Section 75 of the National Health Service Act 2006, with Merton Clinical Commissioning Group (CCG) in respect of the Better Care Fund. The CCG receives the full BCF allocation from NHS England, then transfers a proportion (£5,508,000 in 2016/17) into a pooled fund, hosted by the Authority, to be spent on services. The Authority makes a £1 contribution to the pool. The gross income and expenditure of the partnership is shown in the table below. As per accounting standards, the Authority records only its £1 share of the pooled funds as expenditure in its Comprehensive Income and Expenditure Statement (CIES). The CCG's contribution, therefore, is not recognised in the Authority's CIES.

Better Care Fund Pooled Budget - Income and	Total	Total
Expenditure	2015/16	2016/17
	£000	£000
Merton CCG contribution to pool	(5,508)	(5,508)
LBM contribution to pool	0	0
Total contributions	(5,508)	(5,508)
Expenditure		
Integrated Locality Teams	650	650
Seven Day Working	500	500
Community Equipment and Adaptions	200	200
Protecting and Modernising Social Care	3,577	3,577
Investing in Integration Infrastructure	181	181
Developing Personal and Health Care Budgets	400	400
Total revenue expenditure	5,508	5,508
Net	0	0

Mental Health Service

There is a delegated S75 budget for the Mental Health Service, hosted by the South West London & St George's Mental Health NHS Trust. This is an arrangement where placements and staff costs in the provision of a Mental Health Service are shared between LBM and the NHS.

The Trust recharges LBM monthly with the Health staff cost. In 2016/17, LBM's expenditure totalled £0.755m, which is reported in the CIES.

38. EXTERNAL AUDIT COSTS

The Authority has incurred the following costs in relation to the audit of the Statement of Accounts, certification of grant claims and statutory inspections and to non-audit services provided by the authority's external auditors:

	2015/16	2016/17
	£000	£000
Fees payable to the External Auditor with regard to audit services carried out by the appointed auditor for the		
year	185	172
Fees payable to the External Auditor for other services provided in year	9	14
Total	193	186

39. TRUST FUNDS

Funds for which the authority acts as custodian trustee are displayed below.

2016/17	Income £000	Expenditure £000	Assets £000
LBM Funds			
Tamworth Recreation External Investments			
The Investment with Black Rock Merrill Lynch investment managers held on behalf of Tamworth Recreation Grounds. This is the investment's market value.	0	0	184
Tamworth Recreation Ground & Allotment			
This Trust Fund was set up to fund works at Tamworth Recreation Ground and allotments. Amount shows all internal funds held by LBM on behalf of Tamworth.	0	0	15
Established by the authority pre 1990s			
Maintenance of Graves			
This Trust Fund was set up for the maintenance of graves in perpetuity. The amount shows all internal funds held in LBM bank accounts.	0	0	23
Established pre 1990s from residence estates naming LBM as a beneficiary			
Allotments for Working Men Established in 1922 to provide allotment gardens for working men at the frontage to			
Cambridge Road situated in Cottenham Park, Wimbledon. The area covered being 10.5 acres.			
Rock Terrace Trust	0	0	1
Established under the indenture dated 19th March 1925. LBM holds the premises "to the intent that the same shall be held used and enjoyed as an open space for the use and			
recreation of the public"	0	0	60
Total	0	0	283

The £283,000 total comprises £184,000 held in an external investment fund, which is shown at market value, and £99,000 cash held in the Authority's bank account. The £99,000 is shown within Short Term Creditors on the Balance Sheet.

2015/16	Income	Expenditure	Assets
	£000	000 <u>3</u>	000£
Tamworth Recreation External Investments			
The Investment with Black Rock Merrill Lynch investment managers held on behalf of Tamworth Recreation Grounds. This is the investment's market value.	0	0	157
Tamworth Recreation Ground & Allotment			
This Trust Fund was set up to fund works at Tamworth Recreation Ground and allotments. Amount shows all internal funds held by LBM on behalf of Tamworth. Established by the authority pre 1990s	0	0	15
Maintenance of Graves			
This Trust Fund was set up for the maintenance of graves in perpetuity. The amount shows all internal funds held in LBM bank accounts.	0	0	23
Established pre 1990s from residence estates naming LBM as a beneficiary			
Allotments for Working Men Established in 1922 to provide allotment gardens for working men at the frontage to Cambridge Road situated in Cottenham Park, Wimbledon. The area covered being 10.5 acres.	0	0	1
Rock Terrace Trust			
Established under the indenture dated 19th March 1925. LBM holds the premises "to the intent that the same shall be held used and enjoyed as an open space for the use and recreation of the public"	0	0	60
Total	0	0	256

40. On-Street Parking Account

The Council maintains a memorandum account in respect of on street parking to show how the income from it is spent. In 2016/17 the Council made a surplus of £7.55m (£4.82m in 2015/16), which was applied notionally as a contribution to concessionary fares, the costs of which are in the Community and Housing budget. This contribution was less than the full cost of concessionary fares which was £9.32m in 2016/17 (£9.01m in 2015/16). In the event that the surplus exceeded the cost of concessionary fares, the excess would be applied to fund day-to-day carriageway and footway maintenance, the cost of which was £1.14m in 2016/17 (£1.02m in 2015/16). Were any surplus to exceed both the cost of concessionary and day-to-day maintenance, any remaining excess would be applied to fund carriageway and footway planned maintenance.

2015/16			2016/17					
On Street Parking	Bus Lanes	Moving Traffic Violations	Total	On-Street Parking Account	On Street Parking	Bus Lanes	Moving Traffic Violations	Total
£000	£000	£000	£000		£000	£000	£000	£000
				Income				
(2,605)	(452)	(1,226)	(4,282)	Penalty Charge Notices	(2,977)	(1,177)	(3,070)	(7,223)
(1,167)	0	0	(1,167)	Residents' Parking Permits	(1,239)	0	0	(1,239)
(835)	0	0	(835)	Residents' Visitors' Parking Permits	(870)	0	0	(870)
(233)	0	0	(233)	Business Parking Permits	(223)	0	0	(223)
(34)	0	0	(34)	Teachers Parking Permits	(39)	0	0	(39)
(2,596)	0	0	(2,596)	On-Street Parking Charges	(2,622)	0	0	(2,622)
(325)	0	0	(325)	Other Income	(416)	0	0	(416)
(7,794)	(452)	(1,226)	(9,471)	Total Income	(8,387)	(1,177)	(3,070)	(12,633)
				Expenditure				
1,019	177	480	1,676	On-Street Parking	906	358	934	2,198
19	3	9	31	Off-Street Parking Spaces	0	0	0	0
144	25	68	236	Parking Management & Planning	97	38	100	236
1,649	286	776	2,711	Parking Enforcement	1,090	431	1,124	2,645
4,963	(39)	(106)	4,817	Contribution to Public Transport (Concessionary Fares)	6,293	349	911	7,554
7,794	452	1,226	9,471	Total Expenditure	8,387	1,177	3,070	12,633

2015/16	Memorandum Items	2016/17
£000	Memorandum items	£000
	Total Expenditure on:	
9,011	Concessionary fares	9,319
1,016	Carriageway & Footway Day-to-Day Maintenance	1,142
10,026	Total	10,461

TECHNICAL ANNEX – ACCOUNTING POLICIES

41. ACCOUNTING POLICIES

i. General Principles

The Statement of Accounts summarises the Authority's transactions for the 2016/17 financial year and its position at the year end of 31st March 2017. The Authority is required to prepare an annual Statement of Accounts by The Accounts and Audit (England) Regulations 2015, in accordance with proper accounting practices. These practices primarily comprise the Code of Practice on Local Authority Accounting in the United Kingdom 2016/17 and the Service Reporting Code of Practice 2016/17, supported by International Financial Reporting Standards (IFRS).

The accounting convention adopted in the Statement of Accounts is principally historical cost, modified by the revaluation of certain categories of non-current assets and financial instruments.

ii. Accruals of Income and Expenditure

Activity is accounted for in the year that it takes place, not simply when cash payments are made or received. In particular:

- Revenue from the provision of services is recognised when the authority can measure reliably the percentage of completion of the transaction and it is probable that economic benefits or service potential associated with the transaction will flow to the authority.
- Supplies are recorded as expenditure when they are consumed where there is a gap between the date supplies are received and their consumption, they are carried as inventories on the Balance Sheet.
- Expenses in relation to services received (including services provided by employees) are recorded as expenditure when the services are received rather than when payments are made.
- Interest receivable on investments and payable on borrowings is accounted for respectively as income and expenditure on the basis of the effective interest rate for the relevant financial instrument rather than the cash flows fixed or determined by the contract.
- Where income and expenditure have been recognised but cash has not been received or paid, a debtor or creditor for the relevant amount is recorded in the Balance Sheet. Where debts may not be settled, the balance of debtors is written down and a charge made to revenue for the income that might not be collected.
- Notwithstanding the accrual principle, some items are recorded as received/paid on the basis that there is no material distortion of the 'true and fair view' concept. These items include:
- a) Housing benefit payments and the related subsidy grant are recorded when the payment to housing benefit recipients falls due.
- b) Income received from Penalty Charge Notices (PCNs) does not equate to the full recorded value of PCNs issued. This is due to prompt payment discounts, disputed notices and other mitigating circumstances. Consequently, income from PCNs is recognised on a

cash basis. This accounting treatment is consistent year-on-year, therefore the revenue impact of not accruing PCN income in the CIES is not material.

iii. Cash and Cash Equivalents

Cash and Cash Equivalents are represented by cash in hand and deposits with financial institutions repayable without penalty on notice of not more than 24 hours. In the Cash Flow Statement, cash and cash equivalents are shown net of bank overdrafts that are repayable on demand and form an integral part of the Authority's cash management.

iv. Prior Period Adjustments, Changes in Accounting Policies and Estimates and Errors

Prior period adjustments may arise as a result of a change in accounting policies or to correct a material error. Changes in accounting estimates are accounted for prospectively, i.e. in the current and future years affected by the change and do not give rise to a prior period adjustment.

Changes to accounting policies are only made when required by proper accounting practices, or when the change provides more reliable or relevant information about the effect of transactions, other events and conditions on the authority's financial position or financial performance. Where a change is made, it is applied retrospectively (unless stated otherwise) by adjusting opening balances and comparative amounts for the prior period as if the new policy had always been applied.

Material errors discovered in prior period figures are corrected retrospectively by amending opening balances and comparative amounts for the prior period.

v. Charges to Revenue for Non-Current Assets

Services, support services and trading accounts are debited with the following amounts to record the cost of holding non-current assets during the year:

- depreciation attributable to the assets used by the relevant service
- revaluation and impairment losses on assets used by the service where there are no accumulated gains in the Revaluation Reserve against which the losses can be written off
- amortisation of intangible non-current assets attributable to the service.

The Authority is not required to raise Council Tax to fund depreciation, revaluation and impairment losses or amortisations. However, it is required to make an annual contribution from revenue towards the reduction in its overall borrowing requirement equal to an amount calculated on a prudent basis determined by the Authority in accordance with statutory guidance. Depreciation, revaluation and impairment losses and amortisations are therefore replaced by the Minimum Revenue Provision (MRP) in the General Fund Balance, by way of an adjusting transaction with the Capital Adjustment

Account in the Movement in Reserves Statement for the difference between the two.

Depreciation is provided for on all non-current assets (other than land) with a determinable finite life, and is calculated on a straight-line basis over the asset's estimated useful economic life.

vi. Council Tax and Non-Domestic Rates

Billing authorities act as agents, collecting council tax and non-domestic rates (NDR) on behalf of the major preceptors (including government for NDR) and, as principals, collecting council tax and NDR for themselves. Billing authorities are required by statute to maintain a separate fund (ie the Collection Fund) for the collection and distribution of amounts due in respect of council tax and NDR. Under the legislative framework for the Collection Fund, billing authorities, major preceptors and central government share proportionately the risks and rewards that the amount of council tax and NDR collected could be less or more than predicted.

Accounting for Council Tax and NDR

The council tax and NDR income included in the Comprehensive Income and Expenditure Statement is the authority's share of accrued income for the year. However, regulations determine the amount of council tax and NDR that must be included in the authority's General Fund. Therefore, the difference between the income included in the Comprehensive Income and Expenditure Statement and the amount required by regulation to be credited to the General Fund is taken to the Collection Fund Adjustment Account and included as a reconciling item in the Movement in Reserves Statement. The Balance Sheet includes the authority's share of the end of year balances in respect of council tax and NDR relating to arrears, impairment allowances for doubtful debts, overpayments and prepayments and appeals.

vii. Employee Benefits

Benefits Payable During Employment

Short-term employee benefits are those due to be settled within 12 months of the year-end. They include benefits such as wages and salaries, paid annual and sick leave and non-monetary benefits in lieu of salary (e.g. childcare vouchers), where material for current employees. They are recognised as an expense for services in the year in which employees render service to the Authority. An accrual is made for the cost of holiday entitlement (or any form of leave, e.g. time off in lieu) earned by employees but not taken before the year-end which employees can carry forward into the next financial year.

Termination Benefits

Termination benefits are amounts payable as a result of a decision by the Authority to terminate an officer's employment before the normal retirement date or an officer's decision to accept voluntary redundancy. They are charged on an accruals basis to the individual services, within the Cost of Services line in the Comprehensive Income and Expenditure Statement when

the Authority is demonstrably committed to the termination of the employment or has made an offer to encourage voluntary redundancy.

Where termination benefits involve the enhancement of pensions, statutory provisions require the General Fund Balance to be charged with the amount payable by the Authority to the pension fund or pensioner in the year, not the amount calculated according to the relevant accounting standards. In the Movement in Reserves Statement, appropriations are required to and from the Pensions Reserve to remove the notional debits and credits for pension enhancement termination benefits and replace them with debits for the cash paid to the pension fund and pensioners and any such amounts payable but unpaid at the year-end.

Post-employment Benefits

Employees of the Authority are members of the following separate pension schemes:

- The Teachers' Pension Scheme, administered by Capita Teachers' Pensions on behalf of the Department for Education (DfE).
- The National Health Service Pension Scheme, administered by NHS Pensions.
- The Local Government Pensions Scheme, administered by the London Borough of Merton.

All schemes provide defined benefits to members (retirement lump sums and pensions), earned as employees worked for the Authority.

However, the arrangements for the teachers' and NHS schemes mean that liabilities for these benefits cannot ordinarily be identified specifically to the Authority. The schemes are therefore accounted for as if they were defined contribution schemes and no liability for future payments of benefits is recognised in the Balance Sheet.

The Local Government Pension Scheme

The Local Government Scheme is accounted for as a defined benefits scheme:

- The liabilities of the Pension Fund attributable to the Authority are included in the Balance Sheet on an actuarial basis using the projected unit method – ie an assessment of the future payments that will be made in relation to retirement benefits earned to date by employees, based on assumptions about mortality rates, employee turnover rates, etc, and projected earnings for current employees.
- Liabilities are discounted to their value at current prices, using a discount rate of 2.7%.
- The assets of the Pension Fund attributable to the Authority are measured at fair value:
 - quoted securities: current bid price
 - unquoted securities: professional estimate
 - unitised securities: current bid price

- property: market value

The change in the net pensions liability is analysed into the following components:

Service cost comprising:

- current service cost the increase in liabilities as a result of years of service earned this year – allocated in the Comprehensive Income and Expenditure Statement to the services for which the employees worked
- past service cost the increase in liabilities as a result of a scheme amendment or curtailment whose effect relates to years of service earned in earlier years – debited to the Surplus or Deficit on the Provision of Services in the Comprehensive Income and Expenditure Statement as part of Corporate Services segment.
- net interest on the net defined benefit liability (asset), ie net interest expense for the authority the change during the period in the net defined benefit liability (asset) that arises from the passage of time charged to the Financing and Investment Income and Expenditure line of the Comprehensive Income and Expenditure Statement this is calculated by applying the discount rate used to measure the defined benefit obligation at the beginning of the period to the net defined benefit liability (asset) at the beginning of the period taking into account any changes in the net defined benefit liability (asset) during the period as a result of contribution and benefit payments.

Remeasurements comprising:

- the return on plan assets excluding amounts included in net interest on the net defined benefit liability (asset) – charged to the Pensions Reserve as Other Comprehensive Income and Expenditure
- actuarial gains and losses changes in the net pensions liability that arise because events have not coincided with assumptions made at the last actuarial valuation or because the actuaries have updated their assumptions – charged to the Pensions Reserve as Other Comprehensive Income and Expenditure

Contributions paid to the Pension Fund:

• Cash paid as employer's contributions to the pension fund in settlement of liabilities; not accounted for as an expense.

In relation to retirement benefits, statutory provisions require the General Fund Balance to be charged with the amount payable by the Authority to the pension fund or directly to pensioners in the year, not the amount calculated according to the relevant accounting standards. In the Movement in Reserves Statement, this means that there are transfers to and from the Pensions Reserve to remove the notional debits and credits for retirement benefits and replace them with debits for the cash paid to the pension fund and pensioners and any such amounts payable but unpaid at the year-end. The negative

balance that arises on the Pensions Reserve thereby measures the beneficial impact to the General Fund of being required to account for retirement benefits on the basis of cash flows rather than as benefits are earned by employees.

Discretionary Benefits

The Authority also has restricted powers to make discretionary awards of retirement benefits in the event of early retirements. Any liabilities estimated to arise as a result of an award to any member of staff (including teachers) are accrued in the year of the decision to make the award and accounted for using the same policies as are applied to the Local Government Pension Scheme.

viii. Events After Balance Sheet Date

Events after the Balance Sheet date are those events, both favourable and unfavourable, that occur between the end of the reporting period and the date when the Statement of Accounts is authorised for issue. Two types of events can be identified:

- those that provide evidence of conditions that existed at the end of the reporting period – the Statement of Accounts is adjusted to reflect such events
- those that are indicative of conditions that arose after the reporting period

 the Statement of Accounts is not adjusted to reflect such events, but
 where a category of events would have a material effect, disclosure is
 made in the notes of the nature of the events and their estimated financial
 effect.

Events taking place after the date of authorisation for issue are not reflected in the Statement of Accounts.

ix. Financial Instruments

Financial Liabilities

Financial liabilities are recognised on the Balance Sheet when the authority becomes a party to the contractual provisions of a financial instrument and are initially measured at fair value and are carried at their amortised cost. Annual charges to the Financing and Investment Income and Expenditure line in the Comprehensive Income and Expenditure Statement for interest payable are based on the carrying amount of the liability, multiplied by the effective rate of interest for the instrument. The effective interest rate is the rate that exactly discounts estimated future cash payments over the life of the instrument to the amount at which it was originally recognised.

Where financial instruments are identified as impaired because of a likelihood arising from a past event that amounts due under the contract will not be made, the asset is written down and a charge made to the relevant service.

For most of the borrowings that the authority has, this means that the amount presented in the Balance Sheet is the outstanding principal repayable (plus accrued interest); and interest charged to the Comprehensive Income and

Expenditure Account is the amount payable for the year according to the loan agreement.

Financial Assets

Financial assets are classified into two types:

- loans and receivables assets that have fixed or determinable payments but are not quoted in an active market
- available-for-sale assets assets that have a quoted market price and/or do not have fixed or determinable payments.

Loans and Receivables

Loans and receivables are recognised on the Balance Sheet when the authority becomes a party to the contractual provisions of a financial instrument and are initially measured at fair value. They are subsequently measured at their amortised cost. Annual credits to the Financing and Investment Income and Expenditure line in the Comprehensive Income and Expenditure Account for interest receivable are based on the carrying amount of the asset multiplied by the effective rate of interest for the instrument. For all of the loans that the authority has made, this means that the amount presented in the Balance Sheet is the outstanding principal receivable (plus accrued interest) and interest credited to the Comprehensive Income and Expenditure Statement is the amount receivable for the year in the loan agreement.

Where premiums and discounts are charged to the Comprehensive Income and Expenditure Account, the Authority charges the whole amount incurred in the year.

In respect of soft loans, where the interest foregone is material, the Authority will recognise it in the CIES.

x. Government Grants and Contributions

Whether paid on account, by instalments or in arrears, revenue grants and third party contributions and donations are recognised as due to the authority when there is reasonable assurance that:

- the authority will comply with the conditions attached to the payments, and
- the revenue grants or contributions will be received.

Amounts recognised as due to the authority are not credited to the Comprehensive Income and Expenditure Statement until conditions attached to the grant or contribution have been satisfied. Conditions are stipulations that specify that the future economic benefits or service potential embodied in the asset in the form of the revenue grant or contribution are required to be consumed by the recipient as specified, or future economic benefits or service potential must be returned to the transferor.

Sums advanced as revenue grants and contributions for which conditions have not been satisfied and are unlikely to be satisfied are carried in the Balance Sheet as creditors. Where conditions are not satisfied but are expected to be met, these are classified as Receipts in Advance. When conditions are satisfied, the revenue grant or contribution is credited to the relevant service line (attributable revenue grants and contributions) or Taxation and Non-specific Grant Income (non-ringfenced revenue grants and all capital grants) in the Comprehensive Income and Expenditure Statement.

Where capital grants are credited to the Comprehensive Income and Expenditure Statement, they are reversed out of the General Fund Balance in the Movement in Reserves Statement. Where the grants have yet to be used to finance capital expenditure, they are posted to the Capital Grants Unapplied reserve. Where they have been applied, they are posted to the Capital Adjustment Account. Amounts in the Capital Grants Unapplied reserve are transferred to the Capital Adjustment Account once they have been applied to fund capital expenditure.

Business Improvement Districts

A Business Improvement District (BID) is a precisely defined area within the local authority's boundaries within which the businesses have voted to invest collectively in local improvements to enhance their trading environment. The authority has two active BIDs and accounts for income received and expenditure incurred (including contributions to the BID project) within the relevant services within the Comprehensive Income and Expenditure Statement.

Community Infrastructure Levy

The Authority has elected to charge a Community Infrastructure Levy (CIL). The levy will be charged on new builds (chargeable developments for the Authority) with appropriate planning consent. The Authority charges for and collects the levy, which is a planning charge. The income from the levy will be used to fund a number of infrastructure projects (these include transport, flood defences and schools) to support the development of the area. CIL is received without outstanding conditions; it is therefore recognised at the commencement date of the chargeable development in the Comprehensive Income and Expenditure Statement in accordance with the accounting policy for government grants and contributions set out above. CIL charges will be largely used to fund capital expenditure and held in the Capital Grants Unapplied Account until used. However, a small proportion of the charges may be used to fund revenue expenditure.

xi. Heritage Assets

Heritage assets are those assets that are intended to be preserved in trust for future generations because of their cultural, environmental or historical associations. They are held by the authority in pursuit of its overall objectives in relation to the maintenance of heritage. The majority of the authority's heritage assets are held in the Civic Centre, with a number of paintings of

minor value held in the authority's libraries around the borough. Heritage assets are measured at valuation in accordance with FRS30 but where it is not possible to obtain a valuation at a cost which is commensurate with the benefit to the users of the financial statements, heritage assets are measured at historical cost (less any depreciation, amortisation and impairment). Depreciation or amortisation is not required on assets with indefinite lives.

xii. Intangible Assets

Expenditure on non-monetary assets that do not have physical substance but are controlled by the authority as a result of past events (e.g. software licences) is capitalised when it is expected that future economic benefits or service potential will flow from the intangible asset to the authority.

Internally generated assets are capitalised where it can be demonstrated that the project is technically feasible and is intended to be completed (with adequate resources being available) and the authority will be able to generate future economic benefits or deliver service potential by being able to sell or use the asset. Expenditure is capitalised where it can be measured reliably as attributable to the asset and is restricted to that incurred during the development phase. Research expenditure cannot be capitalised. Expenditure on the development of websites is not capitalised if the website is solely or primarily intended to promote or advertise the authority's goods or services.

Intangible assets are measured initially at cost. Amounts are only revalued where the fair value of the assets held by the authority can be determined by reference to an active market. In practice, no intangible asset held by the authority meets this criterion, and they are therefore carried at amortised cost. The depreciable amount of an intangible asset is amortised over its useful life to the relevant service line(s) in the Comprehensive Income and Expenditure Statement. An asset is tested for impairment whenever there is an indication that the asset might be impaired – any losses recognised are posted to the relevant service line(s) in the Comprehensive Income and Expenditure Statement.

Where expenditure on intangible assets qualifies as capital expenditure for statutory purposes, amortisation, impairment losses and disposal gains and losses are not permitted to have an impact on the General Fund Balance. The gains and losses are therefore reversed out of the General Fund Balance in the Movement in Reserves Statement and posted to the Capital Adjustment Account and (for any sale proceeds greater than £10,000) the Capital Receipts Reserve.

xiii. Interest in Subsidiaries and Other Entities

The authority has reviewed its relationships with companies and external organisations in accordance with the Code guidelines. In 2016/17, the authority has one subsidiary and one joint venture. The authority has not published Consolidated Group Accounts on the grounds of materiality. Details of the subsidiary and joint venture are disclosed in Note 34.

xiv. Inventories and Long Term Contracts

The inventory balance is the Authority and the Merton Clinical Commissioning Group's shared value of the aids and adaptations stock owned by the Pooled Account. The stock is maintained in partnership with Croydon Integrated Procurement Hub (IPH). Inventories are measured at the lower of cost and current replacement cost.

xv. Jointly Controlled Operations

Jointly controlled operations are activities undertaken by the Authority in conjunction with other venturers that involve the use of the assets and resources of the venturers rather than the establishment of a separate entity. The Authority recognises on its Balance Sheet the assets that it controls and the liabilities that it incurs and debits and credits the Comprehensive Income and Expenditure Statement with the expenditure it incurs and the share of income it earns from the activity of the operation. These arrangements are set out below:-

<u>Shared Human Resources Service:</u> this is a cost-sharing arrangement with the London Borough of Sutton which administers the service and recharges this authority. This recharged cost is accounted for as a rechargeable overhead in the Comprehensive Income and Expenditure Account.

South London Waste Partnership (SLWP): the SLWP is a joint operation with the Royal Borough of Kingston for the collection and disposal of waste. RB Kingston recharges the authority for its share of the cost and this is accounted for as part of the Cultural, Environmental and Planning Service in the Comprehensive Income and Expenditure Account. The SLWP is managed by a joint committee of officers which cannot contract on its own behalf but must do so through one of the participating boroughs.

<u>Shared Internal Audit Service:</u> LB Richmond hosts the service, which provides the internal audit function for LB Merton, RB Kingston, LB Wandsworth and LB Sutton. Each authority makes a financial contribution to LB Richmond. A shared service board with senior representatives from each authority oversees the delivery of the service and arrangements between the boroughs.

<u>South London Legal Partnership:</u> this is a cost-sharing arrangement with the London Borough of Richmond, London Borough of Sutton, the Royal Borough of Kingston-Upon-Thames and London Borough of Wandsworth. The London Borough of Merton administers the service and recharges the other authorities with their share of the cost.

<u>Pooled Budget for Community Equipment Services:</u> this is a cost-sharing arrangement with the Merton Clinical Commissioning Group. The authority's contribution is accounted for in the Community & Housing line in the Comprehensive Income and Expenditure Account. The Balance Sheet contains the value of the pooled aids and adaptations stock.

Better Care Fund: the Authority hosts a pooled budget, under Section 75 of the National Health Service Act 2006, with Merton Clinical Commissioning Group (CCG) in respect of the Better Care Fund. The CCG receives the allocation from the Department of Health. The CCG then appropriates a proportion to the pooled budget to spend on services. Income and expenditure relating to the Authority's contribution to the pooled budget is reported within the Community & Housing line in the Comprehensive Income and Expenditure Account.

Regulatory Services Partnership (RSP): The RSP administers key public protection services including Environmental Health, Trading Standards and Licensing. The partnership is based on a cost-sharing arrangement with the London Borough of Richmond. London Borough of Merton administers the service and recharges Richmond with their share of the cost. The service is governed via a Management Board and a Joint Regulatory Committee.

xvi. Leases

Leases are classified as finance leases where the terms of the lease transfer substantially all the risks and rewards incidental to ownership of the property, plant or equipment from the lessor to the lessee. All other leases are classified as operating leases.

The key consideration for classifying the authority's leases are as follows:-

- Whether the Present Value of the Minimum Lease Payments amounts to substantially all the fair value of the leased asset.
- The duration of the lease agreement in relation to the anticipated economic useful life of the asset.
- Terms in the lease relating to the transfer (or lack thereof) of risks and rewards in relation to the asset.

Where a lease covers both land and buildings, the land and buildings elements are considered separately for classification. Arrangements that do not have the legal status of a lease but convey a right to use an asset in return for payment are accounted for under this policy where fulfilment of the arrangement is dependent on the use of specific assets.

The Authority as Lessee

Finance Leases

Property, Plant and Equipment (PPE) held under finance leases are recognised on the Balance Sheet at the commencement of the lease at its fair value measured at the lease's inception (or the present value of the minimum lease payments, if lower). The asset recognised is matched by a liability for the obligation to pay the lessor. Initial direct costs of the authority are added to the carrying amount of the asset. Contingent rents are charged as expenses in the periods in which they are incurred.

Lease payments are apportioned between:

Item:

Property, Plant and Equipment (PPE)

Uncertainty:

Assets are depreciated over useful lives that are dependent on assumptions about the level of repairs and maintenance that will be incurred in relation to individual assets. The current economic climate and funding position may have an impact on the levels of spending on repairs and maintenance, thus impacting on the useful lives assigned to assets.

Effect if actual result differs from assumptions:

If the useful life of assets is reduced, depreciation increases and the carrying amount of the assets falls. PPE of £513m is included in the accounts. Therefore a 1% movement in value would result in a change of £5.1m. The depreciation charge for PPE in 2016/17 was £17.2m. A movement of 1% would result in a change in the depreciation charge of approximately £0.17m.

Item:

Provisions

Uncertainty:

The authority has made provisions of £4.2m for insurance claims. The fund is used to pay claims for which the authority is self insured. The level of the fund is calculated by a firm of actuaries and is based on a number of assumptions. The current funding climate for local authorities raises the risk of cut backs on repairs and maintenance works, which could lead to greater incidence of claims against the authority.

Effect if actual result differs from assumptions:

If the actuals differ from the assumptions then it is possible that the Insurance Fund would be insufficient to cover the liabilities of the authority and further demands would be made on the General Fund. If future claims exceeded the insurance fund provision by 1%, this would result in an additional £0.04m charge to the General Fund.

Item:

Provision for NDR appeals

Uncertainty:

The authority has made provision of £2.1m for its share of appeals against business rates charges. The amount represents an estimate of the potential effects of appeals and proposals that may be settled in future years. It is based upon the most recent outstanding Rating List proposals provided by the Valuation Office Agency. The potential effect of the proposals is an estimate based on changes in comparable properties, market trends and other valuation issues including the potential for certain proposals to be withdrawn.

 the initial estimate of the costs of dismantling and removing the item and restoring the site on which it is located.

The authority does not capitalise borrowing costs incurred whilst assets are under construction.

Assets are then carried in the Balance Sheet using the following measurement bases:

- infrastructure and assets under construction depreciated historical cost
- surplus assets the current value measurement base is fair value, estimated using Level 1 observable inputs and highest and best use from a market participant's perspective
- all other assets current value, determined as the amount that would be paid for the asset in its existing use (Existing Use Value – EUV).

Where there is no market-based evidence of current value because of the specialist nature of an asset, Depreciated Replacement Cost (DRC) is used as an estimate of current value.

Where non-property assets have short useful lives or low values (or both), depreciated historical cost basis is used as a proxy for current value.

Assets included in the Balance Sheet at current value are revalued sufficiently regularly to ensure that their carrying amount is not materially different from their current value at the year-end, but as a minimum every five years. Increases in valuations are matched by credits to the Revaluation Reserve to recognise unrealised gains. Exceptionally, gains might be credited to the Comprehensive Income and Expenditure Statement where they arise from the reversal of a loss previously charged to a service.

Where decreases in value are identified, they are accounted for as follows:

- where there is a balance of revaluation gains for the asset in the Revaluation Reserve, the carrying amount of the asset is written down against that balance (up to the amount of the accumulated gains)
- where there is no balance in the Revaluation Reserve or an insufficient balance, the carrying amount of the asset is written down against the relevant service line(s) in the Comprehensive Income and Expenditure Statement.

The Revaluation Reserve contains revaluation gains recognised since 1st April 2007 only, being the date of its formal implementation. Gains arising before that date have been consolidated into the Capital Adjustment Account.

Revaluations

The revaluations of the authority's properties, which have been performed during the financial year, were carried out by an internal valuer who is a member of the Royal Institution of Chartered Surveyors.

Revaluations are undertaken as at 31st March.

- a charge for the acquisition of the interest in the PPE applied to write down the lease liability, and
- a finance charge (debited to the Financing and Investment Income and Expenditure line in the Comprehensive Income and Expenditure Statement).

Property, Plant and Equipment recognised under finance leases is accounted for using the policies applied generally to such assets, subject to depreciation being charged over the lease term if this is shorter than the asset's estimated useful life (where ownership of the asset does not transfer to the authority at the end of the lease period).

The authority is not required to raise Council Tax to cover depreciation or revaluation and impairment losses arising on leased assets. Instead, a prudent annual contribution is made from revenue funds towards the deemed capital investment in accordance with statutory requirements. Depreciation and revaluation and impairment losses are therefore substituted by a revenue contribution in the General Fund Balance, by way of an adjusting transaction between the Capital Adjustment Account and the Movement in Reserves Statement for the difference between the two.

Operating Leases

Rentals paid under operating leases are charged to the Comprehensive Income and Expenditure Statement as an expense of the services benefitting from use of the leased PPE. Charges are made on a straight-line basis over the life of the lease, even if this does not match the pattern of payments (e.g. there is a rent-free period at the commencement of the lease).

The Authority as Lessor

Finance Leases

Where the authority grants a finance lease over a property or an item of plant or equipment, the relevant asset is written out of the Balance Sheet as a disposal. At the commencement of the lease, the carrying amount of the asset in the Balance Sheet (whether Property, Plant and Equipment or Assets Held for Sale) is written off to the Other Operating Expenditure line in the Comprehensive Income and Expenditure Statement as part of the gain or loss on disposal. A gain, representing the authority's net investment in the lease, is credited to the same line in the Comprehensive Income and Expenditure Statement also as part of the gain or loss on disposal (i.e. netted off against the carrying value of the asset at the time of disposal), matched by a lease (long-term debtor) asset in the Balance Sheet.

Lease rentals receivable are apportioned between:

- a charge for the acquisition of the interest in the property applied to write down the lease debtor (together with any premiums received), and
- finance income (credited to the Financing and Investment Income and Expenditure line in the Comprehensive Income and Expenditure Statement).

The gain credited to the Comprehensive Income and Expenditure Statement on disposal is not permitted by statute to increase the General Fund Balance and is required to be treated as a capital receipt. Where the amount due in relation to the lease asset is to be settled by the payment of rentals in future financial years, this is posted out of the General Fund Balance to the Deferred Capital Receipts Reserve in the Movement in Reserves Statement. When the future rentals are received, the element for the capital receipt for the disposal of the asset is used to write down the lease debtor. At this point, the deferred capital receipts are transferred to the Capital Receipts Reserve.

The written-off value of disposals is not a charge against Council Tax, as the cost of non-current assets is fully provided for under separate arrangements for capital financing. Amounts are therefore appropriated to the Capital Adjustment Account from the General Fund Balance in the Movement in Reserves Statement.

xvii. Overhead and Support Services

The costs of overheads and support services hosted within Corporate Services are re-charged to service segments in accordance with the Authority's arrangements for accountability and financial performance. The Corporate Services segment does not report such overhead recharges as income, but as a reduction of gross expenditure.

xviii. Property, Plant and Equipment

Assets that have physical substance and are held for use in the production or supply of goods or services, for rental to others, or for administrative purposes and that are expected to be used during more than one financial year, are classified as Property, Plant and Equipment (PPE).

Recognition

Expenditure on the acquisition, creation or enhancement of Property, Plant and Equipment is capitalised on an accruals basis, provided that it is probable that the future economic benefits or service potential associated with the item will flow to the authority and the cost of the item can be measured reliably. Expenditure that maintains but does not add to an asset's potential to deliver future economic benefits or service potential (e.g. repairs and maintenance) is charged as an expense when it is incurred.

De Minimis

Capital expenditure of under £10,000 is charged directly to the Comprehensive Income and Expenditure account.

Measurement

Assets are initially measured at cost, comprising:

- the purchase price
- any costs attributable to bringing the asset to the location and condition necessary for it to be capable of operating in the manner intended by management

Assets regarded by the authority as operational were valued on the basis of Existing Use Value (EUV) or, where this could not be assessed because there was no market for the subject asset, by the Depreciated Replacement Cost method (DRC), subject to the prospect and viability of the occupation and use.

Parks, allotments, cemetery land and crematorium land, which are nonoperational are classified as Community Assets. Community Assets are carried at fair value.

Impairment

Assets are assessed at each year-end as to whether there is any indication that an asset may be impaired. Where indications exist and any possible differences are estimated to be material, the recoverable amount of the asset is estimated and, where this is less than the carrying amount of the asset, an impairment loss is recognised for the shortfall.

Where impairment losses are identified, they are accounted for as follows:

- where there is a balance of revaluation gains for the asset in the Revaluation Reserve, the carrying amount of the asset is written down against that balance (up to the amount of the accumulated gains)
- where there is no balance in the Revaluation Reserve or an insufficient balance, the carrying amount of the asset is written down against the relevant service line(s) in the Comprehensive Income and Expenditure Statement.

Where an impairment loss is reversed subsequently, the reversal is credited to the relevant service line(s) in the Comprehensive Income and Expenditure Statement, up to the amount of the original loss, adjusted for depreciation that would have been charged if the loss had not been recognised.

Depreciation

Depreciation is provided for on all non-current assets (other than land and assets under construction) with a determinable finite life, and is calculated on a straight-line basis over the asset's estimated useful economic life.

Depreciation is calculated on the following bases:

- dwellings and other buildings straight-line allocation over the useful life of the property as estimated by the valuer
- vehicles, plant, furniture and equipment a percentage of the value of each class of asset in the Balance Sheet, as advised by a suitably qualified officer
- infrastructure straight-line allocation over 25 years.

Where a Property, Plant and Equipment asset has major components whose cost is significant in relation to the total cost of the item, the components are depreciated separately.

Revaluation gains are also depreciated, with an amount equal to the difference between current value depreciation charged on assets and the

depreciation that would have been chargeable based on their historical cost being transferred each year from the Revaluation Reserve to the Capital Adjustment Account.

Disposals and Non-Current Assets Held for Sale

When it becomes probable that the carrying amount of an asset will be recovered principally through a sale transaction rather than through its continuing use, it is reclassified as an Asset Held for Sale. The asset is revalued immediately before reclassification and then carried at the lower of this carrying amount and the fair value less costs of sale. Where there is a subsequent reduction in fair value less costs of sale, the loss is posted to the Other Operating Expenditure line in the Comprehensive Income and Expenditure Statement. Gains in fair value are recognised only up to the amount of any previous losses recognised in the Surplus or Deficit on Provision of Services. Depreciation is not charged on Assets Held for Sale.

If assets no longer meet the criteria to be classified as Assets Held for Sale, they are reclassified back to non-current assets and valued at the lower of their carrying amount before they were classified as held for sale; adjusted for depreciation, amortisation or revaluations that would have been recognised had they not been classified as Held for Sale, and their recoverable amount at the date of the decision not to sell.

When an asset is disposed of or decommissioned, the carrying amount of the asset in the Balance Sheet (whether Property, Plant and Equipment or Assets Held for Sale) is written off to the Other Operating Expenditure line in the Comprehensive Income and Expenditure Statement as part of the gain or loss on disposal. Receipts from disposals (if any) are credited to the same line in the Comprehensive Income and Expenditure Statement as part of the gain or loss on disposal (i.e. netted off against the carrying value of the asset at the time of disposal). Any revaluation gains accumulated for the asset in the Revaluation Reserve are transferred to the Capital Adjustment Account. Amounts received for a disposal in excess of £10,000 are categorised as capital receipts. Receipts are credited to the Capital Receipts Reserve, and can only be used for new capital investment, to fund debt redemption premiums (or set aside to reduce the authority's underlying need to borrow (the capital financing requirement)). Receipts are appropriated to the Reserve from the General Fund Balance in the Movement in Reserves Statement.

The written-off value of disposals is not a charge against Council Tax, as the cost of non-current assets is fully provided for under separate arrangements for capital financing. Amounts are appropriated to the Capital Adjustment Account from the General Fund Balance in the Movement in Reserves Statement.

xix. Private Finance Initiative (PFI) and Similar Contracts

PFI and similar contracts are agreements to receive services, where the responsibility for making available the Property, Plant and Equipment needed to provide the services passes to the PFI contractor. As the authority is deemed to control the services that are provided under its PFI schemes, and as ownership of the Property, Plant and Equipment will pass to the authority at the end of the contracts for no additional charge, the authority carries the assets used under the contracts on its Balance Sheet as part of Property, Plant and Equipment.

The original recognition of these assets at fair value (based on the cost to purchase the Property, Plant and Equipment) was balanced by the recognition of a liability for amounts due to the scheme operator to pay for the capital investment.

Non-Current assets recognised on the Balance Sheet are revalued and depreciated in the same way as Property, Plant and Equipment owned by the authority.

The amounts payable to the PFI operators each year are analysed into five elements:

- Fair value of the services received during the year debited to the relevant service in the Comprehensive Income and Expenditure Statement.
- Finance cost an interest charge on the outstanding Balance Sheet liability, debited to the Financing and Investment Income and Expenditure line in the Comprehensive Income and Expenditure Statement.
- Contingent rent increases in the amount to be paid for the property arising during the contract, debited to the Financing and Investment Income and Expenditure line in the Comprehensive Income and Expenditure Statement.
- Payment towards liability applied to write down the Balance Sheet liability towards the PFI operator (the profile of write-downs is calculated using the same principles as for a finance lease)
- Lifecycle replacement costs a proportion of the amounts payable is posted to the Balance Sheet as a prepayment and then recognised as additions to Property, Plant and Equipment when the relevant works are eventually carried out.

xx. Provisions, Contingent Liabilities and Contingent Assets

Provisions

1. General

The Authority makes provision where it has a legal or constructive obligation that probably requires settlement by a transfer of economic benefits and a reliable estimate can be made of the amount of the obligation. The Authority does not normally create provisions for sums less than £250,000.

2. Insurance Fund

The Insurance Fund provides an integral part of our risk management policy to meet claims excluding catastrophic losses, which are insured by an external provider. The level of the fund is based upon a statistical assessment of claims information. The authority makes provision for its legal obligations for claims as at the 31st March each year. Where there is a possibility of further claims for which at this stage the authority is not legally obligated, on grounds of prudence the authority sets aside further sums in a separate Insurance Reserve. The expected timing of a future transfer of economic benefit depends upon the settlement of claims and no assumption has been made in respect of these.

Contingent Liabilities

These are possible liabilities as a result of a past event that will only materialise as a result of an uncertain future event. The authority's policy is to disclose a contingent liability when this criterion has been met.

Contingent Assets

These are possible assets as a result of a past event that will only materialise as a result of an uncertain future event. The authority's policy is to disclose a contingent asset when this criterion has been met.

xxi. Reserves

The authority sets aside specific amounts as usable reserves for future policy purposes or to cover contingencies. These reserves are created by appropriating amounts out of the General Fund Balance. When expenditure from a Usable Reserve is incurred it is charged to the appropriate service in that year and forms part of the Surplus or Deficit in the CIES. The reserve is then appropriated back into the General Fund Balance so that there is no net charge to Council Tax for the expenditure.

The authority has a protocol for setting up and managing usable reserves. Under this protocol usable revenue reserves require the approval of the Director of Corporate Services.

Unusable Reserves are kept to manage accounting processes for non-current assets, local taxation, retirement and employee benefits and do not represent usable resources for the authority.

xxii. Revenue Expenditure Funded from Capital Under Statute

Expenditure incurred during the year that may be capitalised under statutory provisions but does not result in the creation of a non-current asset has been charged as expenditure to the relevant service in the Comprehensive Income & Expenditure Statement in the year. Where the authority has determined to meet the cost of this expenditure from existing capital resources or by borrowing, a transfer in the Movement in Reserves Statement from the General Fund Balance to the Capital Adjustment Account then reverses out the amounts charged so that there is no impact on the level of Council Tax.

xxiii. VAT

Income and expenditure are shown net of VAT. VAT is included in the Comprehensive Income and Expenditure account only where it is irrecoverable.

xxiv. Local Authority Schools in England and Wales

The Code of Practice on Local Authority Accounting in the United Kingdom confirms that the balance of control for local authority maintained schools (ie those categories of school identified in the School Standards and Framework Act 1998, as amended) lies with the local authority. The Code also stipulates that those schools' assets, liabilities, reserves and cash flows are recognised in the local authority financial statements (and not the Group Accounts). Therefore schools' transactions, cash flows and balances are recognised in each of the financial statements of the authority as if they were the transactions, cash flows and balances of the authority.

42. ACCOUNTING STANDARDS THAT HAVE BEEN ISSUED BUT HAVE NOT YET BEEN ADOPTED

There are no accounting standards due to come into force in 2017/18 that would have a material effect on the Council's transactions for 2016/17 and balances at 31 March 2017.

43. CRITICAL JUDGEMENTS IN APPLYING ACCOUNTING POLICIES

In applying certain polices set out in Note 41, the authority has had to make certain judgements about complex transactions or those involving uncertainty about future events. The critical judgements made in the Statement of Accounts are:

- It is expected that future levels of funding will be reduced however this is not expected to influence the authority's ability as a going concern.
- CHAS 2013 Ltd and MSJCB excepted, the authority's relationships with other bodies do not fall within the scope of group accounts. The authority has not published consolidated group accounts on the grounds of materiality.
- The authority is party to a number of joint arrangements; these are set-out in Accounting Policy xv Jointly Controlled Operations.
- The potential outcomes from legal claims are not expected to be material to the Authority's accounts.
- Accounting for Schools in line with accounting standards and the Code on group accounts and consolidation, all maintained schools in the borough are considered to be entities controlled by the Authority. Rather than produce group accounts, the income, expenditure, assets, liabilities, reserves and cash flows of each school are recognised in the Authority's single entity accounts.
- Accounting for Schools Balance Sheet recognition of schools. The Authority recognises the land and buildings used by schools in line with the provisions of the Code of Practice. It states that property used by local authority maintained schools should be recognised in accordance with the asset recognition tests relevant to the arrangements that prevail for the property. The Authority recognises the schools land and buildings on its Balance Sheet where it directly owns the assets, the school or Governing Body own the assets or rights to use the assets have been transferred from another entity. Where the land and building assets used by the school are owned by an entity other than the Authority, school or Governing Body then it is not included on the Authority's Balance Sheet. The exception is where the entity has transferred the rights of use of the asset to the Authority, school or school Governing Body.

44. ASSUMPTIONS MADE ABOUT THE FUTURE AND OTHER MAJOR SOURCES OF ESTIMATION UNCERTAINTY

The Statement of Accounts contains estimated figures that are based on assumptions made by the London Borough of Merton about the future or that are otherwise uncertain. Estimates are made taking into account historical experience, current trends and other relevant factors. However, because balances cannot be determined with certainty, actual results could be materially different from the assumptions and estimates.

The items in the London Borough of Merton's Balance Sheet at 31st March 2017 for which there is a significant possibility of material adjustment in the forthcoming financial year are as follows:

Effect if actual result differs from assumptions:

If the actuals differ from the assumptions this will impact on the NDR surplus/deficit of the Collection Fund for following years, as the cash collected from NDR payers will be different to that anticipated in calculated estimates of NDR collection which are used to determine the Authority's retained income. Similarly, there is a potential impact on possible future safety net and levy payments introduced in the business rate retention scheme, these are calculated by comparing actual amounts collected to the Authority's NDR funding baseline.

Item:

Pension Liability

Uncertainty:

Estimation of the net £368m pension liability depends on a number of complex judgements relating to the discount rate used, the rate at which salaries are projected to increase, changes in retirement ages, mortality rates and expected returns on pension fund assets. A firm of consulting actuaries is engaged to provide the authority with expert advice about the assumptions to be applied.

Effect if actual result differs from assumptions:

The assumptions interact in complex ways and changes in assumptions cannot be easily measured. Refer to Note 32 for further detail.

Collection Fund

This statement represents the transactions of the Collection Fund, a statutory fund separate from the General Fund of the Authority. The presentation of these accounts is based on the Collection Fund Regulations alone and does not take into account the requirement of the Code to show as a liability the shares of the fund balance relating to the Greater London Authority and to central government.

Note 5 to this statement contains this information and thus provides the link between the Collection Fund accounts and the core statements. The Collection Fund accounts for income from Council Tax and Non-Domestic Rates on behalf of the Authority, the Greater London Authority and central government. The costs of administering collection are accounted for in the General Fund.

2015/16				2016/17		
Business Rates	Council Tax	Total		Business Rates	Council Tax	Total
£000	£000	£000		£000	£000	£000
			A) INCOME			-
0	102,566	102,566	Council Tax Receivable	0	102,714	102,714
87,913	0	87,913	Business Rates Receivable	88,341	0	88,341
2,638	0	2,638	Business Rates Supplements Receivable	2,466	0	2,466
90,551	102,566	193,117		90,807	102,714	193,521
			B) EXPENDITURE			
			Apportionment of Previous Year Surplus/(Deficit)			
(655)	0	(655)	Central Government	(2,868)	0	(2,868)
(393)	4,813	4,420	Billing Authority (LBM)	(1,721)	3,200	1,479
(262)	1,300	1,039	Greater London Authority	(1,147)	853	(294)
(1,309)	6,113	4,804		(5,736)	4,053	(1,683)
			C) Precepts, Demands and Shares			
42,550	0	42,550	Central Government (DCLG): NDR	43,873	0	43,873
25,530	77,051	102,581	Billing Authority (LBM): NDR & Council Tax	26,324	78,920	105,244
17,020	20,543	37,563	Greater London Authority: NDR & Council Tax	17,549	19,686	37,235
2,638	0	2,638	Greater London Authority: Business Rates Supplement	2,466	0	2,466
87,737	97,595	185,332		90,212	98,607	188,819
		,	D) Charges to Collection Fund			,
683	1,038	1,721	Less: increase/(decrease) in bad debt provision	673	1,790	2,463
1,305	0	1,305	Less: increase/(decrease) in provision for appeals	1,936	0	1,936
277	0	277	Less: cost of collection	273	0	273
2,265	1,038	3,303		2,882	1,790	4,672
1,858	(2,180)	(323)	Surplus/(Deficit) arising during the year (=A-(B+C+D))	3,449	(1,736)	1,713
(6,205)	5,990	(215)	Surplus/(Deficit) b/fwd 1st April	(4,347)	3,810	(538)
(4,347)	3,810	(538)	Surplus/(Deficit) c/fwd 31st March	(898)	2,074	1,176

1. Council Tax

Council Tax income is derived from charges on the value of residential properties. There are eight separate valuation bands. These bands are based on valuations taken in April 1991 for this specific purpose.

The Council tax base is the total number of properties in each of the eight valuation bands adjusted by a set proportion for each band to convert to the Band D equivalent for that band. The Band D charge is the required income from the Collection Fund divided by the Council Tax base. An individual amount due for each Band is calculated by multiplying the Band D charge by the proportion that is specified for each particular band. The Council Tax base in 2016/17 before adjustments for localisation of Council Tax Support, technical reforms to Council Tax, and allowance for non-collection is 73,343 (71,606for 2015/16). The derivation of this is shown in the table below.

Council Tax Band	Number of Dwellings on Valuation Officers List		Dwellin Discou	per of gs after nts and ptions	Ratio to Band D	Number	valent of Band perties
	2015/16	2016/17	2015/16	2016/17		2015/16	2016/17
A adjust	2	2	1	1	5/9	0	0
Α	1,023	1,033	534	577	6/9	356	385
В	8,139	8,142	5,125	5,355	7/9	3,986	4,165
С	22,099	22,386	16,397	17,039	8/9	14,575	15,146
D	27,497	27,528	22,500	22,896	9/9	22,500	22,896
Е	13,027	13,051	11,498	11,624	11/9	14,053	14,207
F	5,224	5,300	4,777	4,895	13/9	6,900	7,070
G	3,947	3,967	3,689	3,743	15/9	6,148	6,238
Н	1,631	1,669	1,542	1,615	18/9	3,085	3,231
Total					71,601	73,338	
Defence properties					5	5	
Council 1	Tax Base					71,606	73,343

The average Council Tax charge for a Band D property (including the GLA) was £1,382.45 in 2016/17 compared to £1,401.45 in 2015/16. From this an income yield of £98.6m was expected (£97.6m in 2015/16). In 2016/17 the income generated was £102m (£102m in 2015/16) and includes changes to liabilities, exemptions, discounts and the council tax support scheme incurred in the current year but which relate to previous years. This income is received from council taxpayers.

2. Non-Domestic Rates (NDR)

The Authority is responsible for collecting rates due from the business ratepayers in its area. The Valuation Office Agency (VOA) sets the rateable value. These values are then multiplied by a Uniform Business Rate, which is set by Central Government. Under the Business Rates Retention Scheme, the Authority now retains a 30% share of NDR Income. Precepts are also paid from NDR Income to the Greater London Authority (20%) and central government (50%) as shown in the Collection Fund statement.

	31 st March 2016	31 st March 2017
Non-domestic rateable value at year end	£201m	£201m
Number of Hereditaments	5,373	5,378
Uniform Business Rate (in the £)	49.3p	49.7p

The amounts included in the Collection Fund in respect of non-domestic rates were as follows:

	2015/16 £000	2016/17 £000
Gross Rates payable (including net amounts for previous years)	99,843	99,237
Mandatory and discretionary reliefs	(12,105)	(10,150)
Transitional Protection Payments	175	(746)
Business Rates Receivable	87,913	88,341
Provision for bad and doubtful debts Provision for losses on appeals Cost of collection	(683) (1,305) (277)	(673) (1,936) (273)
Net Income	85,648	85,459

Business Rate Supplements (BRS) were introduced by the Business Rate Supplements Act 2009 and related regulations and statutory guidance. The Act confers powers on relevant local authorities 'to impose a levy on non-domestic ratepayers to raise money for expenditure on projects expected to promote economic development.'

LBM have a duty under the BRS Act to collect and enforce the Crossrail BRS on behalf of the GLA. All properties with a rateable value greater than £55,000 pay an additional 2p in the pound.

The amounts included in the Collection Fund in respect of National Business Rate Supplements were as follows:

	2015/16 £000	2016/17 £000
Gross Rates payable	2,891	2,680
Mandatory and discretionary reliefs	(253)	(214)
Net contribution to GLA	2,638	2,466

3. Provisions for Impairment of Bad Debts and Losses on Appeals

The movements in the provisions for impairments of bad debts and for losses on appeals were as below. Following the introduction of the Business Rates Retention Scheme in April 2013, the Authority is liable for its proportionate share of successful appeals against NDR charges made in the period to 2015/16. A provision based on best information available has been made for appeals that are outstanding with the Valuation Office Agency (VOA).

	Balance at 1 st April 2016	Allowance for Impairment	Amounts charged against Allowance	Balance at 31 st March 2017
	£000	£000	£000	£000
Council Tax: Impairment of Bad Debts	5,393	1,790	(704)	6,479
Non-Domestic Rates: Impairment of Bad Debts	2,292	673	(556)	2,409
Non-Domestic Rates: Losses on Appeals	7,939	1,936	(2,875)	7,000
TOTAL	15,624	4,399	(4,135)	15,888

4. Collection Fund Surpluses and Deficits

Council Tax

There is an accumulated surplus of £2.074m on the Collection Fund (£3.810m in 2016/17). This surplus is attributable to the London Borough of Merton and to the Greater London Authority (GLA) and is based on their respective demands upon the Collection Fund. The estimated shares of the fund are shown in the following table.

	2015/16	2016/17	Change in the Year
1	£000	£000	£000
London Borough of Merton Council Tax surplus	(3,007)	(1,663)	1,344
Greater London Authority Council Tax surplus	(803)	(411)	392
Total	(3,810)	(2,074)	1,736

In the Authority's Balance sheet, the Collection Fund balance contains the Authority's share only. The share owed to the Greater London Authority is included in a net balance owed to the Greater London Authority. This treatment is in accordance with the Code. A detailed analysis of the balances is given below.

	Greater	London Borough	Total
L	London Authority	of Merton	
	C000	COOO	C000
	£000	£000	£000
Accumulated surplus as at 1 st April 2016	(803)	(3,007)	(3,810)
Paid to GLA in 2016/17	853	0	853
Transfer to/(from) General Fund in 2016/17	0	3,200	3,200
Surplus/Deficit in 2016/17	(461)	(1,856)	(2,317)
Total	(411)	(1,663)	(2,074)

NDR

There is a deficit of £0.898m on the Collection Fund (£4.347m in 2015/16). This deficit is attributable to the London Borough of Merton, the Greater London Authority and central government; it is based on their respective demands upon the Collection Fund. The estimated shares of the fund are shown in the following table.

	2015/16	2016/17	Change in the Year
	£000	£000	£000
London Borough of Merton NDR surplus	1,304	269	(1,035)
Greater London Authority NDR surplus	869	180	(689)
DCLG NDR Surplus	2,174	449	(1,725)
Total	4,347	898	(3,449)

In the Authority's Balance sheet, the Collection Fund balance contains the Authority's share only. The shares owed to the Greater London Authority and central government are included in net balances owed to the Greater London Authority and central government. This treatment is in accordance with the Code. A detailed analysis of the balances is given below.

	Greater London	DCLG	London Borough	Total
	Authority		of Merton	1
	£000	£000	£000	£000
Accumulated surplus/deficit as at 1 st April 2016	869	2,174	1,304	4,347
Paid to/(from) preceptors in 2016/17	(1,147)	(2,868)	0	(4,015)
Transfer to/(from) General Fund in 2016/17	0	0	(1,721)	(1,721)
Surplus/Deficit in 2016/17	458	1,143	686	2,287
Total	180	449	269	898

5. Link to Core Statements

This note provides the link between the Collection Fund accounts, which are based on the Collection Fund Regulations, and the relevant Core Statements, which are based on the Code.

CIES

The £80.778m Council Tax income and the £25.637m NDR income are the Authority's share of Council Tax and NDR income received in the year according to normal accounting rules. The Council Tax and NDR income which ultimately is credited to the General Fund includes the Authority's share of the Collection Fund surplus or deficit generated from the previous year's income. This shown in the following table.

A further £1.617m council tax income and £0.242m NDR income have also been recognised in the CIES in 2016/17. These are receipts which had been over-paid by

taxpayers prior to 2010/11 and are now beyond the statutory period during which they could legally be reclaimed.

Income and Expenditure	2015/16	2016/17
	£000	£000
Demand on the Fund	77,051	78,920
Transfer of Surplus	4,813	3,200
Total included in I&E under Collection Fund Regulations	81,864	82,120
Adjustment of Collection Fund Surplus under 2011 Code (Reversed in the Movement in Reserves Statement)	(1,709)	(1,342)
Council Taxation Fund Income	80,155	80,778
Movement in Reserves Statement	2015/16 £000	2016/17 £000
Reversal of adjustment of Collection Fund Surplus under 2011 Code	1,709	1,342
Net charge to General Fund, which is based on statutory requirements	81,864	82,120

Income and Evmandiaura	2015/16	2016/17
Income and Expenditure	£000	£000
Demand on the Fund	25,530	26,324
Transfer of Deficit	(393)	(1,721)
Total included in I&E under Collection Fund Regulations	25,137	24,603
Adjustment of Collection Fund Surplus under 2011 Code (Reversed in the Movement in Reserves Statement)	558	1,034
Business Rates Fund Income	25,695	25,637
	2015/16	2016/17
Movement in Reserves Statement		
1	£000	£000
Reversal of adjustment of Collection Fund Surplus under 2011 Code	(558)	(1,034)
Net charge to General Fund, which is based on statutory requirements	25,137	24,603

Balance Sheet

The cash collected by the Authority for Council Tax and NDR belongs proportionately to the Authority and its major preceptors (the GLA and the DCLG). There will therefore be a debtor/creditor position at the end of year to be recognised between the Authority and each of its major preceptors since the net cash paid to each major preceptor in the year will not be its share of cash collected from Council Tax and NDR payers. The amounts paid to preceptors are based on estimates made prior to the financial year as required by statute.

In 2016/17, the net cash paid to major preceptors was less than their proportionate share of net cash collected from Council Tax and NDR debtors/creditors in the year. The Authority has therefore recognised a credit adjustment for the amount underpaid to its major preceptors in the year.

The following table summarises the Council Tax and NDR cash balances for the Collection Fund and the Authority's Balance Sheet. In the Collection Fund column the balance relating to each preceptor is their proportionate share of the surplus/deficit. In the Balance Sheet column the balance relating to each preceptor is a consolidated sum comprising their proportionate share of the surplus/deficit and their proportionate share of arrears, provisions and receipts in advance.

Balance Sheet	Collection Fund 2016/17	Balance Sheet 2016/17
	£000	£000
Council Tax		
Arrears	8,319	6,678
Impairment Allowance for Doubtful	,	,
Debts	(6,479)	(5,201)
Receipts in Advance	(4,643)	(3,728)
Collection Fund (Surplus) / Deficit	(1,663)	(1,663)
GLA	(411)	(963)
Cash	(4,877)	(4,877)
Business Rates		
Arrears	2,985	896
Impairment Allowance for Doubtful	2,000	
Debts	(2,409)	(723)
Impairment for Loss on Appeals	(7,000)	(2,100)
Receipts in Advance	(2,865)	(860)
Collection Fund (Surplus) / Deficit	269	269
GLA	80	(1,678)
DCLG	449	(4,195)
Cash	(8,391)	(8,391)

Cash Flow Statement

The Cash Flow Statement of the Authority, includes within operating activities only its own share of Council Tax net cash collected from Council Tax and NDR debtors in the year; and excludes amounts paid to major preceptors. The difference between the major preceptors' share of the net cash collected from Council Tax and NDR debtors and net cash paid to major preceptors as precepts and settlement of the previous year's surplus or deficit on the Collection Fund is included within financing activities in the Cash Flow Statement.

Pension Fund Accounts

Fund Account	Notes	2015/16 £000	2016/17 £000
Dealings with members, employers and others directly involved in the scheme			
Contributions	7	(21,986)	(23,175)
Transfers in	8	(2,153)	(2,748)
Total Income		(24,139)	(25,923)
Benefits	9	23,734	23,461
Payments to and on account of leavers	10	2,796	1,503
Total Expenditure		26,530	24,964
Net additions/withdrawals from dealings with members		2,391	(959)
Management expenses	11	1,230	1,851
Net additions/withdrawals including fund management expenses		3,621	892
Returns on investments			
Investment income	12	(11,423)	(11,574)
Taxes on income	13	359	249
(Profit) and losses on disposal of investments and changes in the market value of investments	14.3	19,211	(109,202)
Net returns on investments		8,147	(120,526)
Net (increase)/decrease in the net assets available for benefits during the year		11,768	(119,634)
Opening net assets of the scheme		(542,590)	(530,822)
Closing net assets of the scheme		(530,822)	(650,457)

Net Assets Statement

2015/16 £000		Notes	2016/17 £000
530,717	Investment assets	14	650,940
(1,527)	Investment liabilities	14	(2,330)
529,190	Total Investments		648,610
2,619	Current assets	20	2,791
(987)	Current liabilities	21	(945)
530,822	Net assets of the Fund available to Fund benefits at period end		650,457

The Fund's financial statements do not take account of liabilities to pay pensions and other benefits after the period end. The actuarial present value of promised retirement benefits is disclosed in Note 19

Notes to the Pension Fund Accounts 1. Description of Fund

The London Borough of Merton Pension Fund ("the Fund") is part of the Local Government Pension Scheme (LGPS) and is administered by the London Borough of Merton ("the Authority"). The Authority is the reporting entity for this Pension Fund.

The LGPS Regulations require the Authority to maintain specified pension arrangements for eligible employees, and to act as the Administering Authority for these arrangements.

(a) General

The Fund is governed by the Public Service Pensions Act 2013. The Fund is administered in accordance with the following secondary legislation:

- The Local Government Pension Scheme Regulations 2013 (as amended);
- The Local Government Pension Scheme (Transitional Provisions, Savings and amendments) Regulations 2014 (as amended), and;
- The Local Government Pension Scheme (Management and Investment of Funds) Regulations 2016.

The Pension Fund Advisory Committee (PFAC) oversees and advises on investment of the Fund. This Committee comprises Council Members, a pensioner representative, staff side representative and officers, with the Director of Corporate Services responsible for administration. The Authority takes independent professional advice on investment policy and strategy. The Committee is not a full Committee and is ordinarily referred to as a Panel.

The Public Service Pensions Act 2013 requires each fund within the Local Government Pension Scheme, to establish and run a Local Pension Board. Merton's Local Pension Board is responsible for assisting the Council as administering authority to ensure the effective and efficient governance and administration of the Fund and to comply with legislation and with any requirement imposed by The Pensions Regulator.

The Board meets quarterly and has no decision-making powers on policy matters but may make recommendations to PFAC. The Board has four members comprising two employer and two scheme member representatives.

(b) Membership

Certain associated organisations, known as Admitted and Scheduled Bodies, may also participate in the Pension Scheme. The Scheduled Bodies have a right to be incorporated, whereas Admitted Bodies require the agreement of the Administering Authority. In addition to the Authority, the Admitted and Scheduled Bodies that currently contribute to the Fund are shown in the following table:

Admitted Bodies	Scheduled Bodies
 Greenwich Leisure Merton Priory Homes CATCH 22 	 Wimbledon and Putney Commons Conservators Harris Academy Merton Harris Academy Morden Harris Academy Primary St Mark's Academy Benedict Academy Park Community School CHAS (Contractors Health and Safety Assessment Scheme) Beecholme Academy

The following table summarises the membership numbers of the scheme.

2015/16		2016/17
	Active Members	
3,432	London borough of Merton	3,706
205	Scheduled bodies	240
85	Admitted bodies	74
3,722		4,020
	Pensioners	
3,361	London borough of Merton	3,456
151	Scheduled bodies	113
103	Admitted bodies	157
3,615		3,726
	Deferred Pensioners	
4,326	London borough of Merton	4,821
254	Scheduled bodies	306
115	Admitted bodies	112
4,695		5,239

(c) Funding

The scheme is financed by contributions from employees and employers, together with income and proceeds from investment of the Pension Fund administered by the Authority in accordance with the Local Government Pension Scheme (Management and Investment of Funds) Regulations 2013.

Contributions are made by active members of the Fund and range from 5.5% to 12.5% of pensionable pay for the financial year ending 31st March 2017. The employee contributions are matched by the employer contributions which are set based on triennial actuarial funding valuations. The latest valuation occurred at 31 March 2016. Currently, employer contribution rates range from 12.0% to 26.4%. Employers pay a monetary contribution towards past service costs.

(d) Benefits

Prior to 1 April 2014, pension benefits under the LGPS were based on final pensionable pay and length of pensionable service, summarised in the following table.

	Service pre 1 April 2008	Service Post 1 April 2008
Pension	Each year worked is worth 1/80 x final pensionable salary	Each year worked is worth 1/60 x final pensionable salary.
Lump Sum	Automatic lump sum of 3 x pension. In addition, part of the annual pension can be exchanged for a one off tax-free cash payment. A lump sum of £12 is paid for each £1 of pension given up.	Part of the annual pension can

From 1 April 2014, the scheme became a career average scheme, whereby members accrue benefits based on their pensionable pay in that year at an accrual rate of 1/49th. Accrued pension is uprated annually in line with the Consumer Prices Index.

There are a range of other benefits provided under the scheme including early retirement, disability pensions and death benefits.

Normal Pension Age is no longer assumed to be 65, but rather the State Pension Age, which is subject to change. This would affect survivor benefits and ill health provision.

2. Basis of Preparation

The Statement of Accounts summarises the Fund's transactions for the 2016/17 financial year and its financial position at year-end as at 31 March 2017. The accounts have been prepared in accordance with the 'Code of Practice on Local Authority Accounting in the United Kingdom 2016/17', which is based upon International Financial Reporting Standards (IFRS), as amended for the UK public sector.

The financial statements summarise the transactions of the Fund and report on the net assets available to pay pension benefits. They do not take account of obligations to pay pensions and benefits, which fall due after the end of the Fund year. The actuarial position of the Fund, which does take account of such obligations, is disclosed in Note 18.

The Fund Account is operated on an accruals basis except where otherwise stated.

3. Summary of Significant Accounting Policies

Fund account – revenue recognition

3.1 Contributions

Normal contributions, both from members and from the employer, are accounted for on an accruals basis at the percentage rate recommended by the Fund actuary in the payroll period to which they relate.

Employer deficit funding contributions are accounted for on the due date on which they are payable in accordance with the recovery plan under which they are paid. Employers' deficit funding contributions are made on the advice of the Authority's actuary. Their purpose is to finance the recovery of past service deficiencies over an agreed period (currently twelve years).

Refund of contributions have been brought into the accounts on the basis of all valid claims paid during the year rather than the date of leaving or date of retirement.

Where members of the pension scheme have no choice but to receive a refund or single cash sum on retirement, these accounts have included any material amounts as accruals.

3.2 Transfers

Transfer values are sums paid to or received from other pension schemes, relating to periods of previous pensionable employment. These are included on the basis of payments made or receipts received in the case of individual transfers and on an accruals basis for bulk transfers, which are considered material to the accounts.

3.3 Investment income

Investment income is reported gross of taxation, regardless of whether tax may be payable on a portion of that income. Tax paid is reported separately.

Dividend income is recognised on the date the shares are quoted ex-dividend. Any amount not received by the end of the reporting period is disclosed in the net assets statement as a current financial asset.

The figure shown as investment income is made up of different types of income (dividend income for equity and interest income for the bond).

3.4 Interest income

Interest income is recognised in the Fund account as it accrues, using the effective interest rate of the financial instrument as at the date of acquisition or origination. Income includes the amortisation of any discount or premium, transaction costs or other differences between the initial carrying amount of the instrument and its amount at maturity calculated on an effective interest rate basis.

Revenue account – expense items

3.5 Benefits Payable

Pensions and lump-sum benefits payable include all amounts known to be due as at the end of the financial year. Lump sums are accounted for in the period in which the member becomes a pensioner. Any amounts due but unpaid are disclosed in the net assets statement as current liabilities.

3.6 Taxation

The Fund is a registered public service scheme under section 1(1) of Schedule 36 of the Finance Act 2004 and as such is exempt from UK income tax on interest received and from capital gains tax on the proceeds of investments sold. Income from overseas investments suffers withholding tax in the country of origin, unless exemption is permitted. Irrecoverable tax is accounted for as a Fund expense as it arises.

By virtue of LB Merton being the Administering Authority, VAT input tax is generally recoverable on all Fund activities.

3.7 Management Expenses

The code does not require any breakdown of pension fund administrative expenses. However, in the interests of greater transparency, the fund discloses its pension fund management expenses in accordance with CIPFA's Accounting for Local Government Pension Scheme Management Expenses (2016).

(a) Investment Management Expenses

Fees of the external investment Managers and custodian are agreed in the respective mandates governing their appointments. They are deducted from Fund assets by the Fund Managers.

A proportion of the Authority's costs representing management time spent by officers on investment management are charged to the Fund.

(b) Oversight and Governance Costs

All oversight and governance expenses are accounted for on an accruals basis. All staff costs associated with governance and oversight are charged direct to the Fund.

The cost of obtaining investment advice from the external advisor is included in oversight and governance costs.

3.8 Administrative Expenses

All administrative expenses are accounted for on an accruals basis. Pension administration has been carried out by the London Borough of Wandsworth on a shared service basis since 1st December 2013.

Net Asset Statement

3.9 Investment Assets

The Pensions SORP requires that investments should be included at their market value at the date of the Net Assets Statement, where such a value is available. Changes in market value are debited or credited to the Fund Account. The SORP promotes the use of bid values for market values but only where they are quoted prices in an active market. If a market is not active or has not been active since significant change in economic circumstances, then Fund Managers may provide an alternative valuation, which in their professional opinion provides a more reliable basis for market value.

3.10 Financial liabilities

The Fund recognises financial liabilities at fair value as at the reporting date. A financial liability is recognised in the Net Assets Statement on the date the Fund becomes party to the liability. From this date any gains or losses arising from changes in the fair value of the liability are recognised by the Fund.

3.11 Movement in the net market value of investment

Changes in the net market value of investments (including investment properties) are recognised as income and comprise all realised and unrealised profits/losses during the year.

3.12 Foreign currency

Foreign currency transactions are converted into Sterling by the investment managers. This is done at London rates prevailing at close of business on the 31 March 2017.

3.13 Cash

Cash comprises cash in hand and includes amounts held by the Fund's external managers.

3.14 Actuarial present value of promised retirement benefits

The actuarial present value of promised retirement benefits is assessed on a triennial basis by the scheme actuary in accordance with the requirements of IAS19 and relevant actuarial standards.

As permitted under IAS26, the Fund has opted to disclose the actuarial present value of promised retirement benefits by way of a note to the Net Assets Statement (Note 19).

3.15 Provisions

Provisions are liabilities of uncertain timing or amount. Provision is made for unusual items which meet the definition of a provision but only when these are judged to be material to the accounts.

3.16 Additional Voluntary Contributions

Merton Pension Fund provides an Additional Voluntary Contributions (AVC) scheme for its members, the assets of which are invested separately from those of the Pension Fund. The Fund only uses one provider, the Prudential PLC. AVC's are not

included in the accounts in accordance with section 4(2)(b) of the Local Government Pension Scheme (Management and Investment of Funds) Regulations 2009 (SI 2009/3093) but are disclosed in note 22.

3.17 Going Concern

The Pension Fund Accounts have been prepared on a going concern basis.

4. Critical Judgements in Applying Accounting Policies

In applying the accounting policies set out in Note 3 above, the Authority has had to make certain critical judgements about complex transactions or those involving uncertainty about future events.

4.1 Pension Fund Liability

Actuarial valuation of the Fund is carried out every three years and there are annual updates in the intervening years. These valuations determine the Pension Fund liability at a given date. There are various assumptions used by the actuary that underpin the valuations, therefore the valuations are subject to significant variances dependent on the assumptions used.

5. Assumptions Made About the Future and Other Major Sources of Estimation Uncertainty

The main item in the Fund's Net Asset Statement at 31 March 2017 for which there is a significant possibility of material adjustment in the forthcoming financial year is the actuarial present value of promised retirement benefits.

Item	Uncertainties	Effect if actual results differ from assumptions
Actuarial present value of promised retirement benefits.	Estimation of the net liability to pay pensions and the judgements used in these estimations are carried out by the actuary, Barnett Waddingham LLP. The significant judgements are in regard to the discount rate used, salary increase projections, and retirement age.	The impact of a small change in the discount rate of +0.1% would decrease the closing defined benefit obligation by £17.4m and a -0.1% reduction would increase the obligation by £17.8m. An adjustment to the mortality age rating assumption of -1 yr would decrease the obligation by £35.5m.

6. Events After The Reporting Date

Non-Adjusting balance sheet event would be a marked decline in market value of investments at the date the accounts authorised for issue.

To be determined.

7. Contributions Receivable

2015/16	By Category	2016/17
£000		£000
16,489	Employers	17,413
5,497	Members	5,762
21,986	Total	23,175

2015/16	By Authority	2016/17
£000		£000
20,386 1,004	•	21,486 1,145
596		544
21,986	Total	23,175

2015/16	By Type	2016/17
£000		£000
11,601	Employers normal	11,901
5,497	Employees normal	5,762
4,205	Deficit funding	4,548
683	Employers additional	964
21,986	Total	23,175

8. Transfers In From Other Pension Funds

2015/16		2016/17
£000		000£
2,153	Individual Transfers	2,748
2,153	Total	2,748

9. Benefits Payable

2015/16	By Category	2016/17
£000		£000
19,239	Pensions	19,748
3,625	Commutations and lump sum retirement benefits	3,387
870	Lump sum death benefits	326
23,734	Total	23,461

2015/16	By Authority	2016/17
£000		£000
21,908	Administering	21,658
997	Scheduled	978
829	Admitted	825
23,734	Total	23,461

10. Payments to and on Account of Leavers

2015/16		2016/17
£000		£000
2,732	Individual transfers	1,430
29	Refunds of contribution	88
35	State scheme premiums	(15)
2,796	Total	1,503

A payment of £1.98m was made in 2015/16 following the bulk transfer and cessation valuation for South Thames College (previously Merton College).

11. Management Expenses

2015/16		2016/17
£000		£000
323	Administrative costs	368
755	Investment management expenses	1,295
152	Oversight and governance costs	188
1,230	Total	1,851

11a. Investment Management Expenses

2015/16		2016/17
£000		£000
563	Management fees	1,043
0	Performance related fees	9
11	Custody fees	17
181	Transaction costs	226
755	Total	1,295

12. Investment Income

2015/16		2016/17
£000		£000
2,604	Income from bonds	2,359
7,347	Income from equities	7,566
332	Pooled investments – unit trusts and other managed funds	79
616	Pooled property investments	832
524	Other	738
11,423	Total	11,574

13. Taxes on Income

2015/16		2016/17
£000		£000
308	Non-recoverable tax	200
51	Withholding tax	49
359	Total	249

14. Investment

14.1 Asset management arrangements

The management of Pension Fund assets is delegated to external investment managers who are authorised to conduct investment management business in the

UK by the Financial Conduct Authority (FCA). The table below shows the market value of the assets (including accrued dividends) by Fund Manager and the proportion managed by each manager as at 31 March 2017. Derivative assets are recognised at market value, and derivative liabilities are recognised at economic exposure.

2015/16		20		6/17
£000	%	Fund Manager	£000	%
228,098	43	Aberdeen	274,663	42
294,206	56	UBS	366,997	57
6,737	1	Blackrock	6,950	1
529,041	100	Total	648,610	100

£0.15m (2015/16) internally managed funds have not been included in the above analysis.

14.2 Analysis of investment assets and income

An analysis of investment assets at 31 March 2017 is shown in the following table. Derivative assets are recognised at market value, and derivative liabilities are recognised at economic exposure.

Market Value		Market Value
31 March 2016		31 March 2017
£000		000£
	Investment Assets	
130,929	Bonds	153,178
194,037	Equities	236,697
179,624	Pooled investments	232,468
21,183	Pooled property investments	21,321
1,528	Derivative contracts - Futures	2,328
2,005	Cash held with fund managers	3,638
1,261	Investment income due	1,310
530,567	Total Investment Assets	650,940
	Investment Liabilities	
(1,527)	Derivative contracts - Futures	(2,330)
150	Internally managed funds	0
529,190	Net investment assets	648,610

14.3 Reconciliation of movements in investments and derivatives

The following table shows the movement in the market value of investments held during the financial year 2016/2017. The reconciliation shows the opening and closing value of investments analysed into major class of assets. The amount of sales and purchases is also shown. Derivative assets are recognised at market value, and derivative liabilities are recognised at economic exposure.

	Market Value 1 April 2016 £000	Purchases during the year and derivative payments £000	Sales during the year and derivative receipts £000	Change in Market Value during the year: £000	Market Value 31 March 2017 £000
		- 004	(4.000)	22.22.1	
Bonds	130,929	5,881	(4,026)	20,394	153,178
Equities	194,037	46,780	(39,711)	35,591	236,697
Pooled Investments	179,624	24,016	(24,079)	52,907	232,468
Pooled Property	21,183	203	0	(65)	21,321
	525,773	76,880	(67,816)	108,827	643,664
Derivatives (Futures)					
Future Asset	1,528	10,251	(9,837)	386	2,328
Future Liability	(1,527)				(2,330)
	525,774	87,131	(77,653)	109,213	643,662
Other Investment Balances					
Cash with Fund Managers	2,005				3,638
Investment Income Due	1,261				1,310
Realised Loss on FX				(11)	,
External Investments at					
Market Value	529,040			109,202	648,610
Internally Managed Funds	150				
Investment Assets	529,190			109,202	648,610

Reconciliation of movements in investments and derivatives

The table below shows the movement in the market value of investments held during the financial year 2015/2016.

	Market Value 1 April 2015 £000	Purchases during the year and derivative payments £000	Sales during the year and derivative receipts £000	Change in Market Value during the year £000	Market Value 31 March 2016 £000
Bonds	127,116	12,152	(10,356)	2,017	130,929
Equities	200,755	39,676	(29,574)	(16,820)	194,037
Pooled Investments	181,736	17,372	(14,118)	(5,366)	179,624
Pooled Property	15,391	4,808	0	984	21,183
	524,998	74,008	(54,048)	(19,185)	525,773
Derivatives (Futures)					
Future Asset	1,682	7,020	(7,139)	(35)	1,528
Future Liability	(1,681)				(1,527)
	524,999	81,028	(61,187)	(19,220)	525,774
Other Investment Balances					
Cash with Fund Managers	2,145				2,005
Investment Income Due	1,428				1,261
Realised Loss on FX				9	
External Investments at Market Value	528,572			(19,211)	529,040
Internally Managed Funds	13,000				150
Investment Assets	541,572			(19,211)	529,190

14.4 Detail Analysis of Investments

The table below shows an analysis of investment assets between 'UK' and 'overseas' and between 'quoted' and 'unquoted'. The analysis excludes derivatives.

Market Value 31 March 2016 £000		Market Value 31 March 2017 £000
2000		2000
	Bonds	
97,855	Public Sector : UK quoted	115,432
33,074	: Overseas quoted	37,746
130,929	. Ovorocac quetoa	153,178
100,020	Equities (Direct)	100,110
180,088	UK quoted	219,251
13,949	Other European guoted	17,446
194,037	owier zaropodir quotod	236,697
101,001	Pooled Investments	
39,997	UK (Equities)	55,303
27,585	Other European (Equities)	35,301
53,701	American (Equities)	66,106
21,563	Japanese (Equities)	27,652
20,716	Other Overseas (Equities)	25,917
16,062	Developing Markets (Equities)	22,189
6,721	Property Managed Fund/Units quoted	6,935
14,462	Property Managed Fund/Units unquoted	14,386
1,261	Other Investment Balances	1,310
2,005	Cash with Fund Managers	3,638
1,528	Derivatives (Futures)	2,328
205,601		261,065
	Investment Liabilities	== 1,000
(1,527)	Derivatives (Futures)	(2,330)
150	Internally Managed Funds	0
529,190	Total	648,610

14.5 Analysis of derivatives

Futures contracts are used to gain exposure to investment markets without the need to purchase underlying stocks and shares. The economic exposure represents the notional value of stock purchased under futures contracts and is therefore subject to market movements.

The derivative instruments, which are used by the Fund, are FTSE future contracts, which have been applied to the active and passive sub-funds managed by UBS Asset Management. These instruments are essentially used by the Fund Managers for efficient portfolio management.

At 31 March 2017, the value of FTSE futures amounted to less than 0.5% of all equity investment in the Fund (0.5% in 2015/16).

The following table reflects the Fund's exposure to future contracts.

			Market value		Market value
		Economic	31 March	Economic	31 March
		exposure	2016	exposure	2017
Type	Expires	£000	£000	£000	£000
UK Equities	Three – Six months	1,527	1,528	2,330	2,328

14.6 Stock lending

There were no stock lending arrangements in place during the financial year ended 31 March 2017.

14.7 Investments exceeding 5% of net assets

The table below shows investments exceeding 5% of total net assets, (all these investments are pooled).

% Market Value 2015/16	Security	% Market Value 2016/17
12.37	Aberdeen Global II Index Linked	11.90
9.09	UBS Life North America Equity Tracker	9.34
6.25	UBS Life UK Equity Tracker	7.23
6.28	Aberdeen Global II Global Aggregate	5.84
5.11	UBS Life Europe Ex UK Equity Tracker	5.34

The largest single direct holding is HSBC at 1.62% (1.47% in 2015/16).

15. Fair Value – Basis of Valuation

The basis of the valuation of each class of investment asset is set out below. There has been no change in the valuation techniques used during the year. All asets have been valued using fair value techniques which represent the highest and best price available at the reporting date.

Valuation hierarchy	Basis of valuation	Observable and unobservable inputs	Key sensitivities affecting the valuations provided
Level 1	Current market "bid" price	Not required	Not required
Level 1	Current market "bid" price	Not required	Not required
Level 1	Valued from prices set by independent participants in the market	Not required	Not required
Lovel 2	Closing bid price where bid and offer prices are published Closing single price where single price	NAV-based pricing set on a forward pricing basis	Not required
	Level 1 Level 1	hierarchy Basis of valuation Current market "bid" price Current market "bid" price Valued from prices set by independent participants in the market Closing bid price where bid and offer prices are published Closing single price where single price	Valuation hierarchy Basis of valuation Current market "bid" Level 1 Current market "bid" Level 1 Valued from prices set by independent participants in the Level 1 Closing bid price where bid and offer prices are published Closing single price where single price unobservable inputs Not required Simple price pricing set on a forward pricing basis

15a Fair Value Hierarchy

The valuation of financial instruments can be classified into three levels, according to the quality and reliability of information used to determine fair values. All the financial instruments of the Fund are classified as level 1, 2 and 3, as follows:

Level 1 – Financial instruments at Level 1 are those where the fair values are derived from unadjusted quoted prices in active markets for identical assets or liabilities. Products classified as level 1 comprise quoted equities, quoted fixed interest securities, quoted index linked securities and unit trusts. Listed investments are shown at bid prices. The bid value of investment is based on the bid market quotation of the relevant stock exchange.

Level 2 – those financial instruments where market prices are not available. For example, where an instrument is traded in a market that is not considered to be active, or where valuation techniques are used to determine fair value and where these techniques use inputs that are based significantly on observable market data.

Level 3 – those financial instruments where at least one input, that could have a significant effect on the instrument's valuation, is not based on observable market data. Such instruments would include unquoted equity investments and hedge fund of funds, which are valued using various valuation techniques that require significant judgement in determining appropriate assumptions.

The following table provides an analysis of the financial assets and liabilities of the pension fund grouped into Levels 1 and 2, based on the level at which the fair value is observable.

31 Marc	ch 2016		31 March 2017	
Quoted market	Quoted market		Quoted market	Quoted market
price Level	price Level		price Level	price Level
1	2		1	2
£000	£000		£000	£000
		Financial assets at fair value through profit and		
507,379	21,183	loss	625,981	21,321
2,158		Loans and Receivables	3,638	
		Financial Liabilities		
(1,527)		Fair Value through profit and loss	(2,330)	
508,010	21,183	Total	627,289	21,321

16. Financial Instruments

16.1 Classification of financial instruments

The following table analyses the carrying amounts of financial assets and liabilities by category and Net Asset Statement heading.

31	March 2016			31 March 2017		7
Designated at fair value through profit and loss	Restated	Financial liabilities at amortised costs		Designated at fair value through profit and loss	receivables	liabilities at amortised costs
£000	£000	£000		£000	000£	£000
			Financial Assets			
130,929 194,037			Bonds Equities	153,178 236,697		
179,624			Pooled Investments	232,468		
21,183 1,528	2,008 150		Pooled Property Investments Derivative Contracts Cash With Fund Managers Internally Managed Funds	21,321 2,328	3,638 0	
1,261	1,256	0	Other Investment Balances Debtors	1,310	2,712	
528,562	3,414	U		647,302	6,350	0
			Financial Liabilities			
(1,527)			Derivative Contracts Creditors	(2,330)		(689)
(1,527)		(726)		(2,330)	0	(689)
527,035	3,414	(726)		644,972	6,350	(689)

16.2 Net gains and losses on financial instruments

The table below shows net gains on financial assets at fair value through profit and loss.

31 March 2016 £000		31 March 2017 £000
(19,176) (35)	Financial Assets / Liabilities Fair Value through profit and loss Loans and Receivables	109,173 29
(19,211)	Total	109,202

17. Nature and Extent of Risks Arising From Financial Instruments

17.1 Risk and risk management

The Fund's primary long-term risk is that the Fund's assets will fall short of its liabilities (i.e. promised benefits payable to members). Therefore, the aim of investment risk management is to minimise the risk of an overall reduction in the value of the Fund and to maximise opportunity for gains across the whole portfolio.

The Fund achieves this through asset diversification to reduce exposure to market risk (price risk, currency risk and interest rate risk) and credit risk to an acceptable level. In addition, the Fund manages its liquidity risk to ensure there is sufficient liquidity to meet the Fund's forecast cashflows. The Fund manages these investment risks as part of its overall Pension Fund risk management programme.

Responsibility for the Fund's risk management strategy rests with the Pension Fund Advisory Committee. Risk management policies are established to identify and analyse the risks faced by the Authority's pensions operations. The Statement of Investment Principles (SIP) and Risk Register are reviewed regularly to reflect changes in the Fund's strategy, activity and in market conditions. The Fund also ensures authorised investment managers are used through its rigorous Fund Manager's selection process. In addition the Fund employs an advisor who provides advice on investment issues.

17.2 Market risk

The Fund is exposed to market risk from its investment activities especially through its equity holdings. Equity futures contracts and exchange traded option contracts on individual securities may also be used to manage market risks on equity investments. The Fund has one future valued at £2,328,160 (£1,528,250 as at 31 March 2016)

17.3 Price risk

Potential price changes are based on the observed historical volatility of asset class returns. London Borough of Merton asset allocation is predominantly in equities, the majority of which are priced in Sterling. Riskier assets in the Fund such as equities display greater potential price volatility than bonds. The Fund investment managers mitigate this price risk through diversification and the selection of securities. Other financial instruments are monitored by the Authority to ensure they are within limits specified in the Fund investment strategy.

Asset Type	Value at 31 March 2017 £000	% Change	Value on Increase £000	Value on Decrease £000
Cash and cash equivalents				
Cash	3,638	0.01	3,638	3,638
Investment portfolio assets				
UK Equities	274,554	8.05	296,656	252,452
Overseas Equities	194,611	10.29	214,636	174,586
Bonds and Index Linked	153,178	11.03	170,074	136,282
Property	21,321	2.40	21,833	20,809
Income Due	1,310	0.00	1,310	1,310
Fixed Deposits (Internally managed)	0	0.00	0	0
Total Assets	648,612		708,147	589,077

Note: The % change for total assets includes the impact of correlation across asset classes

Asset Type	Value at 31 March 2016 £000	% Change	Value on Increase £000	Value on Decrease £000
Cash and cash equivalents				
Cash	2,008	0.01	2,008	2,008
Investment portfolio assets				
UK Equities	220,085	10.33	242,820	197,350
Overseas Equities	153,576	9.16	167,644	139,508
Bonds and Index Linked	130,929	8.26	141,744	120,114
Proporty	21,183	5.09	22,261	20,105
Property	,		•	,
Income Due	1,261	0.00	1,261	1,261
Fixed Deposits (Internally managed)	150	0.00	150	150
Total Assets	529,192		577,888	480,496

The potential volatilities are consistent with one standard deviation movement in the change in value of the assets over three years. This was applied to the 31 March 2017 asset mix as shown in the following table (Note 17.4):

17.4 Other price risk

Other price risk represents the risk that the value of a financial instrument will fluctuate as a result of changes in market prices (other than those arising from interest rate risk or foreign exchange risk). Whether those changes are caused by factors specific to individual instrument or its issuer or factors affecting all such instruments in the market.

The Fund is exposed to share price risk. This arises from investments held by the Fund for which the future price is uncertain. All securities represent a risk of loss of capital. The maximum risk resulting from financial instruments is determined by the fair value of the financial instruments. The Fund's investment managers aim to mitigate this price risk through diversification and the selection of securities and other financial instruments.

The following table shows the volatility between the asset classes invested in.

Asset Type	Potential market movements (+/-) %
UK Equities	8.05
Overseas Equities	10.29
Bonds and Index Linked	11.03
Cash	0.01
Property	2.40

17.5 Interest rate risk

Generally fixed interest rate investments are subject to interest rate risks, which represent the risk that the fair value of future cash flows of a financial instrument will fluctuate because of changes in market rates. As at 31 March 2017, the Fund's fixed

rate investments were in pooled investments. These internally managed investments are of very short duration.

17.6 Currency risk

Currency risk represents the risk that the fair value of future cash flows of a financial instrument will fluctuate because of changes in foreign exchange rates. The Fund is exposed to currency risk on financial instruments that are denominated in any currency other than the GBP. The majority of foreign equities in the UBS portfolio are priced in GBP thereby reducing currency risk fluctuations. The % change has been derived from the measurement of volatility of the Fund over three years.

The table below shows the currency exposure by asset type as at 31 March 2017.

Accest Time	Value at 31 March 2017	% Channa	Value on Increase	Value on Decrease
Asset Type	£000	Change	£000	£000
Overseas Equities	194,611	8.46	211,075	178,147
Overseas Bonds	37,746	8.46	40,939	34,553
Total Overseas Assets	232,357		252,014	212,700

The table below shows the currency exposure by asset type as at 31 March 2016.

Asset Type	Value at 31 March 2016 £000	% Change	Value on Increase £000	Value on Decrease £000
Overseas Equities	153,576	6.47	163,512	143,640
Overseas Bonds	33,074	6.47	35,214	30,934
Total Overseas Assets	186,650		198,726	174,574

The following table calculates the aggregate currency exposure within the Fund as at 31 March 2017. In doing this we have applied the single outcome to all non-UK assets where the manager has not priced the security in GBP and multiplied the weight of each currency by the change in its exchange rate (relative to GBP) and sum to create the aggregate change.

Currency	Value at 31 March 2017 £000	% Change	Value on Increase £000	Value on Decrease £000
Danish Krone	1,007	9.15	1,099	915
EURO	8,463	9.13	9,236	7,690
Norwegian Krone	351	10.96	389	313
Swedish Krona	2,289	9.07	2,497	2,081
Swiss Franc	5,364	12.46	6,032	4,696
US Dollar	37,785	9.13	41,235	34,335
Total	55,259		60,488	50,030

Currency	Value at 31 March 2016 £000	% Change	Value on Increase £000	Value on Decrease £000
Danish Krone	694	6.83	741	647
EURO	8,653	6.77	9,239	8,067
Norwegian Krone	394	9.40	431	357
Swedish Krona	2,164	7.65	2,330	1,998
Swiss Franc	4,318	9.95	4,748	3,888
US Dollar	33,185	7.78	35,767	30,603
Total	49,408		53,256	45,560

17.7 Credit risk

Credit risk represents the risk that the counterparty to a transaction or financial instrument will fail to discharge an obligation and cause the Fund to incur a financial loss. The market values of investments generally reflect an assessment of credit in their pricing.

Deposits are not made with banks and financial institutions unless they are rated independently and meet the Authority's credit criteria. The average long term credit rating in the bond portfolio is AA as at 31 March 2017. The investment manager reports on the credit quality of the portfolio on a quarterly basis.

The table below shows the credit quality for the Aberdeen Bond portfolio.

Credit Quality	Value at 31 March 2016 £000	Value at 31 March 2017 £000
AAA	3,535	3,829
AA	95,840	117,793
A	12,308	14,399
BBB	16,497	14,399
BB or below	1,309	1,379
Cash	1,440	1,379
Settled Cash	16	29
	130,945	153,207
N/A	150	0
Total	131,095	153,207

17.8 Liquidity risk

The Authority has immediate access to its Pension Fund cash holdings to enable it to meet its financial obligations when due. Within the bond portfolio, the Fund is permitted to hold up to 10% of the Fund in cash for this reason and to ensure that the Fund has available an element of cash to ensure that settlement of the segregated securities traded in the portfolio do not take the cash accounts overdrawn.

Fund cashflow is periodically reviewed by the Pension Fund Panel on a quarterly basis.

17.9 Refinancing risk

This is the risk that the Authority will be bound to replenish a significant proportion of its Pension Fund financial instruments at a time of unfavourable interest rates. The Authority does not have any financial instruments that have a refinancing risk as part of its treasury management and investment strategy.

18. Funding Arrangements

In line with the Local Government Pension Scheme Regulations 2013, the Fund actuary undertakes a funding valuation every three years for the purpose of setting employer contribution rates for the forthcoming triennial period. The last such valuation took place as at 31 March 2016 and the next valuation will take place as at 31 March 2019.

The key elements of the funding policy are:

- 1) To ensure the long-term solvency of the fund, i.e. that sufficient funds are available to meet pension liabilities as they fall due for payment;
- 2) To ensure that employer contribution rates are as stable as possible;
- 3) To minimise the long-term cost of the scheme by recognising the link between assets and liabilities and adopting an investment strategy that balances risk and return:
- 4) To reflect the different characteristics of employing bodies in determining contribution rates where it is reasonable to do so, and;
- 5) To use reasonable measures to reduce the risk to other employers and ultimately to the council tax payer from an employer defaulting on its pension obligations.

The aim is to achieve 100% solvency over a period of 12yrs and to provide stability in employer contribution rates by spreading any increases in rates over a period of time. Solvency is achieved when the funds held, plus future expected investment returns and future contributions, are sufficient to meet expected future pension benefits payable.

As at the 2016 actuarial valuation, the fund was assessed as 94% funded. This corresponded to a deficit of £32.7m. at that time.

The table below shows the funding level and deficit for the past three triennial valuations.

	2010 Valuation	2013 Valuation	2016 Valuation
Funding Level %	84.0	89.0	94.0
Funding (Deficit) £m	(67.2)	(53.2)	(32.7)

The assessed value of assets held by the Fund at 31 March 2016 was £525.5m (2013 valuation: £451.0m), whilst the liabilities accrued in respect of pensionable service were £558.2m (2013 valuation: £504.2m).

The valuation of the fund has been undertaken using the projected unit method under which the salary increase for each member is assumed to increase until they leave

active service by death, retirement or withdrawal from service. The principal assumptions were as follows.

Financial Assumptions

Financial Assumption		31 March 2016	31 March 2013
Discount rate Pay increase	Long Term Short Term	5.5% 3.9% Consumer Price Inflation (CPI) for period from 31 March 2016 to 31 March 2020	5.9% 4.5% CPI for period 31 March 2013 to 31 March 2015
Consumer price inflation (CPI)		2.4%	2.7%
Pension increases		2.4% Funds will pay limited increases for members that have reached Statutory Pension Age (SPA) by 6 April 2016, with the Government providing the remainder of the inflationary increase.	2.7%
Pension increases on GMP		For members that reach SPA after this date, we have assumed that Funds will be required to pay the entire inflationary increases.	No allowances for limit in increase for any members

Demographic Assumptions

The main assumptions are detailed below:

Demographic Assumptions	31 March 2016	31 March 2013
Allowance for improvement in life expectancy	2015 Continous Mortality Investigation (CMI) Model with a long-term rate of improvement of 1.5% p.a.	2012 CMI Model with a long-term rate of improvement of 1.5% p.a.
Allowance for cash commutation	Members will commute pension at retirement to provide a lump sum of 50% of the maximum allowed under HMRC rules and this will be at a rate of £12 lump sum for £1 of pension	Members will commute pension at retirement to provide a lump sum of 50% of the maximum allowed under HMRC rules and this will be at a rate of £12 lump sum for £1 of pension
Allowance for 50:50 membership	Based on members' current section	10% of active members will opt to pay 50% of contributions for 50% of benefits under the new scheme

19. Actuarial Present Value of Promised Retirement Benefits

The accounting standard IAS26 sets out the measurement and disclosure principles for reporting retirement benefit plans. For this purpose the Code of Practice requires that actuarial assumptions and methodology used should be based on IAS19 rather than the assumptions and methodology used for funding purposes. In order to meet this requirement, the Fund's actuary has carried out an additional assessment of the Fund as at 31 March 2017, using a valuation methodology that is consistent with IAS19.

The financial assumptions used for the purposes of the calculations are as follows:

	Assumptions as
	at
	31/03/17
Financial Assumptions	%
Inflation/Pension Increase Rate	2.7
Salary Rate Increase	4.2
Discount Rate	2.7

The value of the Fund's promised retirement benefits as at 31 March 2017 was:

	31/03/16	31/03/17
Year Ended	£m	£m
Present value of promised retirement benefits	790.3	1,002.2

20. Current Assets

	31/03/16 £000	31/03/17 £000
Debtors		
Contributions Due	1,363	79
Sundry Debtors	28	260
Cash in Hand	1,228	2,452
Current Assets	2,619	2,791

Analysis of Debtors

	31/03/16 £000	31/03/17 £000
Administering Body	1,274	38
Admitted and Scheduled Bodies	89	41
Sundry Debtors	28	260
Current Debtors	1,391	339

21. Current Liabilities

Creditors	31/03/16 £000	31/03/17 £000
Fund Managers Fees	(214	(628)
Sundry	(512	(61)
Payroll	(261	(256)
Current Liabilities	(987	(945)

22. Additional Voluntary Contributions

The scheme provides for members to pay Additional Voluntary Contributions (AVCs) to increase their benefit entitlement at retirement, subject to HMRC limits. Under Regulation 4 (2) (b) of the Local Government Pension Scheme (Management and Investment of Funds) Regulations 2009 (SI 2009 No: 3093), AVCs are not included in the Pension Fund accounts but are paid over by the Authority's shared payroll service and invested by a specialist AVC provider, Prudential PLC, independently of the London Borough of Merton Pension Fund.

The amount of additional voluntary contributions paid by members during 2016/17 to AVC schemes outside the Authority's responsibility was £0.172m (£0.127m at 31 March 2016). The external providers have reported that at 31 March 2017 the total value of accumulated AVCs is £2.048m (£1.710m at 31 March 2016).

23. Related Parties

Merton Council

Merton Pension Fund is administered by Merton Council consequently there is a strong relationship between the council and the Pension Fund. During the reporting period, the council incurred costs of £0.36m (2015/16 £0.36m) in relation to the administration of the fund and was subsequently reimbursed by the fund for these expenses. The council is also the single largest employer of members of the pension fund and contributed £16.2m to the fund in 2016/17 (2015/16: £15.3m).

Governance

There have been no related-party disclosures nor material declarable transactions with the Pension Fund during the financial year.

Statements of Responsibilities

The Authority's Responsibilities

The Authority is required:

- To make arrangements for the proper administration of its financial affairs and to ensure that one of its officers has the responsibility for the administration of those affairs. In this Authority, that officer is the Director of Corporate Services.
- To manage its affairs to secure economic, efficient and effective use of resources and to safeguard its assets.
- To approve the Statement of Accounts.

1.1. The Director of Corporate Services' Responsibilities

The Director of Corporate Services is responsible for the preparation of the authority's statement of accounts in accordance with proper practices as set out in the CIPFA/LASAAC Code of Practice on Local Authority Accounting in the United Kingdom (the Code).

In preparing this Statement of Accounts, the Director of Corporate Services has:

- Selected suitable accounting policies and then applied them consistently;
- Made judgements and estimates that were reasonable and prudent;
- Complied with the local authority Code of Practice.

The Director of Corporate Services has also:

- Kept proper accounting records which were up to date;
- Taken reasonable steps for the prevention and detection of fraud and other irregularities.

1.2 Certification of Responsible Finance Officer

I hereby certify that the Statement of Accounts give a true and fair view of the financial position of the Authority at the accounting date and its income and expenditure for the year ended 31st March 2017.

Signed

C Holland

Director of Corporate Services June 2017

1.3 Approval of Accounts by General Purposes Committee

I hereby certify that the Statement of Accounts has been approved by resolution of the Standards and General Purposes Committee of the London Borough of Merton in accordance with the Accounts and Audit (England) Regulations 2015.

Signed

Peter McCabe

Chairman General Purposes Committee

Further information about the accounts is available from:

Director of Corporate Services 8th Floor

Merton Civic Centre

London Road MORDEN Surrey SM4 5DX

Or alternatively, please ask for Stephen Bowsher on 020 8545 3531.

Independent Auditor's Report

The final Auditor's report will be received from Ernst and Young shortly after the Standards and General Purposes Committee on 7^{th} September 2017.

Glossary

ACCOUNTING POLICIES

Rules and practices followed in drawing up the accounts.

ACCOUNTING CODES OF PRACTICE

These are designed to support consistent standards of financial accounting in local authorities. There are two accounting codes :-

The Code of Practice on Local Authority Accounting supports consistent financial reporting at the level of the formal statements of accounts.

The Service Reporting Code of Practice (SerCOP) supports consistent financial reporting between local authorities below the level of the formal statement of accounts. In particular the SerCOP is designed to support consistency and comparability in reporting the cost of individual services and activities.

The IFRS based Code of Practice requires that the analysis of services in the Consolidated Revenue Account should follow that prescribed by the SerCOP.

ACCRUALS

The concept that income and expenditure are recognised as they are earned or incurred, not as money is received or paid. This concept is reflected in the accounts by the inclusion of debtors and creditors.

ACTUARIAL GAINS AND LOSSES

For a defined benefit pension scheme, the changes in actuarial deficits or surpluses that arise because:

- a. Events have not coincided with the actuarial assumptions made for the last valuation (experience gains and losses); or
- b. The actuarial assumptions have changed.

APPROPRIATIONS

The assignment of revenue balances for specified purposes.

ASSET HELD FOR SALE

An asset is classified as held for sale if its carrying amount will be recovered principally through a sale transaction rather than through continued use. The asset must be available for immediate sale in its present condition and its sale must be highly probable.

ASSETS

These are rights or access to future economic benefits controlled by an entity as a result of past transactions or events.

BALANCES

Balances are maintained to meet expenditure pending the receipt of income and to provide a cushion against expenditure being higher or income lower than expected.

Contributions to balances can be either a planned contribution from the revenue budget or a transfer of any revenue surplus at the year end. The maintenance of an appropriate level of balances is a fundamental part of prudent financial management.

BUDGET

Statement of the spending plans for the year.

CAPITAL ADJUSTMENT ACCOUNT (CAA)

This reserve is debited with the historical cost of acquiring, creating or enhancing fixed assets over the life of those assets and with the historical cost of deferred charges. It is credited with resources set aside to finance capital expenditure. Where there is a credit balance, capital finance is being set-aside at a faster rate than resources have been consumed. Where there is a debit balance, fixed assets are being consumed in advance of their being financed.

CAPITAL CHARGES

Charges to service revenue accounts to reflect the cost of fixed assets used in the provision of services.

CAPITAL EXPENDITURE

Expenditure on the acquisition of a fixed asset or expenditure, which adds to, and not merely maintains, the value of an existing fixed asset.

CAPITAL RECEIPTS DEFERRED

Amounts receivable in the future from mortgages granted on the sale of Authority houses.

CAPITAL RECEIPTS

Proceeds from the sale of fixed assets and repayments of capital grants and loans. These are divided into reserved and usable parts.

CHARTERED INSTITUTE OF PUBLIC FINANCE AND ACCOUNTANCY (CIPFA)

The Institute produces standards and codes of practice that must be followed in preparing the Authority's financial statements.

CLG

This is the Government department for Communities and Local Government. This was formerly called the Office of the Deputy Prime Minister (ODPM).

COLLECTION FUND

This is a statutory 'ring fenced' account. It records income and expenditure on Council Tax, Non Domestic Rates, payments to the precepting authorities and transfer to the Authority's General Fund.

COMMUNITY ASSETS

Assets that the local authority intends to hold in perpetuity, which have no determinable useful life and which may have restrictions on their disposal. Examples include parks and historic buildings.

COMPREHENSIVE SPENDING REVIEW (CSR)

The CSR is a governmental process carried out by HM Treasury which sets out fixed three-year departmental expenditure limits and through public sector service agreements defines key service improvements.

CONTINGENT ASSETS AND LIABILITIES

A contingent asset is a possible asset, which may arise in the future if certain events take place. A contingent liability is a possible loss or charge, which may arise in the future if certain events take place. In both cases, these events may not be wholly within the control of the Authority.

Contingent liabilities are not recognised in the accounts but should be disclosed by way of a note if there is a possible obligation which may require payment or a transfer of economic benefits.

CORPORATE AND DEMOCRATIC CORE

The corporate and democratic core comprises all activities which local authorities engage in specifically because they are elected, multi-purpose authorities. It has two elements - corporate management and democratic representation and management. The activities within the corporate and democratic core are in addition to those which would be carried out by a series of independent, single purpose bodies managing the same services. There is, therefore, no logical basis for apportioning these costs to services.

CORPORATE GOVERNANCE

Corporate Governance is the system by which local authorities direct and control their functions and communicate to their communities.

COUNCIL TAX

This is the main source of local taxation to local authorities. It is levied on households within the authority's area and the proceeds are paid into the Collection Fund for distribution to precepting authorities and to the authority's own General Fund.

CREDIT APPROVAL

The permission to borrow given to each local authority annually by the Secretary of State. Local authorities can obtain supplementary credit approvals during the year for particular projects.

CREDITORS

Money owed by the Authority, which is due immediately or in the short term. Accordingly, it does not include money on taxation to the Authority. Creditors are an example of the concept of accruals.

CURRENT SERVICE COST (PENSIONS)

The increase in the present value of the liabilities earned by employees in the current period in a defined benefit scheme.

CURTAILMENT COSTS

For a defined benefit scheme, an event that reduces the expected years of future service of present employees or reduces for a number of employees the accrual of defined benefits for some or all of their future service. Curtailments include:

- a. termination of employees' services earlier than expected, for example, as a restructuring of operations
- b. termination of, or amendment to, the terms of a defined benefit scheme so that some or all future service by current employees will no longer qualify for benefits or will qualify only for reduced benefits.

DEBTORS

Money that is due to the Authority but which has not yet been received. Debtors are an example of the concept of accruals.

DEFERRED CONSIDERATION

This is the value of buildings transferred to NewSchools under the PFI contract and will be amortised over the life of the contract.

DEFINED BENEFIT SCHEME

A pension or other retirement benefit scheme other than a defined contribution scheme. Usually, the scheme rules define the benefits independently of the contributions payable, and the benefits are not directly related to the investments of the scheme. The scheme may be funded or unfunded (including notionally funded).

DEFRA

Department for the Environment, Food and Rural Affairs.

DEPRECIATION

Depreciation is a charge to the revenue account to reflect the reduction in the useful economic life of a fixed asset. The reduction in the value of a fixed asset in the balance sheets is in line with the expected useful life.

DISCRETIONARY BENEFITS

Retirement benefits which the employer has no legal, contractual or constructive obligation to award and are awarded under the Authority's discretionary powers, such as The Local Government (Discretionary Payments) Regulations 1996, The Local Government (Discretionary Payments and Injury Benefits) (Scotland) Regulations 1998, or The Local Government (Discretionary Payments) Regulations (Northern Ireland) 2001.

EMOLUMENTS

All sums paid to or receivable by an employee, and sums due by way of expenses allowances (as far as those sums are chargeable to UK income tax) and the money value of any other benefits received other than in cash.

EXCEPTIONAL ITEMS

Material items, which derive from events or transactions that fall within the ordinary activities of the authority, but which are not expected to recur frequently or regularly.

Exceptional items should be shown as part of the Net Cost of Services to which they relate or on the face of the Income and Expenditure Account if that degree of prominence is necessary to give a fair representation of the accounts.

FAIR VALUE

Fair value is defined as 'the price that would be received to sell an asset or paid to transfer a liability in an orderly transaction between market participants at the measurement date'. The IFRS 13 fair value hierarchy has three levels of valuation:

Level One – fair value has been obtained using quoted prices in active markets for identical items.

Level Two - fair value has been obtained using other inputs observable for the item. Level Three – unobservable inputs have been used to reach fair value.

FINANCIAL INSTRUMENTS ADJUSTMENT ACCOUNT

This account provides a balancing mechanism between the different rates at which gains and losses are recognized under the SORP and are required by statute to be met from the General Fund. The account is designed to hold the difference between the book value and fair value. It is not used at present because the sums involved are not significant.

FINANCE LEASE

A finance lease is one that transfers substantially all of the risks and rewards of ownership of a fixed asset to the lessee. It should be presumed that such a transfer of risks and rewards occurs if at the inception of a lease the present value of the minimum lease payments including any initial payment, amounts to substantially all (normally 90% or more), of the fair value of the leased asset.

FINANCIAL YEAR

The financial year runs from the 1st April to the following 31st March.

FINANCIAL INSTRUMENT

A financial instrument is any contract that gives rise to a financial asset in one entity and a financial liability or equity instrument in another. In practice, this covers both assets and liabilities and includes bank deposits, investments, debtors, loans and advances, debt premiums, creditors and borrowings.

FIXED ASSETS

Tangible assets that yield benefits to the local authority and the services it provides for a period of more than one year. These can be tangible or intangible.

FTSE 100

This is the index of the top 100 UK listed companies by market capitalisation.

GENERAL FUND

The main fund of the Authority, from which all expenditure is met and all income is paid, with the exception of those items, which by statute have to be taken to some other account.

GOVERNMENT GRANTS

Financial assistance by government and other bodies, in the form of cash transfers to an authority in return for compliance with certain conditions relating to the activities of the authority.

GROSS EXPENDITURE

The total expenditure of a fund or account.

GROUP ACCOUNTS

Accounts that show the total financial results for a group of entities for a particular period, rather than the separate results of each entity.

HERITAGE ASSETS

These are a class of assets which were formerly categorized as Community Assets. These assets are deemed to contribute to a nation's society, knowledge and/or culture.

IFRS

International Financial Reporting Standards: these are the standards that have superseded national accounting standards. The Code of Practice which has replaced the SORP is fully IFRS based.

IMPAIRMENT

The loss of value in a fixed asset arising from physical damage, deterioration in the quality of service provided by the asset or from a general fall in prices.

INCOME AND EXPENDITURE ACCOUNT

Accounts which show all money receivable or payable by the Authority in the accounting period to which they relate. Accounts that record receipts and payments are converted to income and expenditure by the inclusion of debtors and creditors.

INFRASTRUCTURE ASSETS

Fixed assets that have no realistic expectation of being sold but are retained to deliver core services e.g. roads, drainage etc. and in respect of which expenditure cannot be recovered through disposal.

INTANGIBLE ASSETS

Intangible assets are defined in IAS38 as 'identifiable non-monetary assets without physical substance'.

INTEREST COST (PENSIONS)

For a defined benefit scheme, the expected increase during the period in the present value of the scheme liabilities because the benefits are one period closer to settlement.

INVESTMENTS (PENSION FUND)

The investments of the pensions fund will be accounted for in the statements of that fund. However, authorities (other than district councils in Northern Ireland) are also required to disclose, as part of the disclosures relating to retirement benefits, the attributable share of pension scheme assets associated with their underlying obligations.

INVESTMENTS (NON-PENSION FUND)

A long-term investment is an investment that is intended to be held for use on a continuing basis in the activities of the Authority. Investments should be so classified only where an intention to hold the investment for the long term can clearly be demonstrated or where there are restrictions as to the investor's ability to dispose of the investment.

Investments, other than those in relation to the pensions fund that do not meet the above criteria should be classified as current assets.

JOINTLY CONTROLLED ENTITY

A joint venture that involves the establishment of a corporation, partnership or other entity in which each venturer has an interest.

LEASING

This facility is a means to obtain the use of vehicles, plant and computer equipment without actually owning these items.

LEVY

An amount levied by a local authority or other statutory body which is paid by the Authority.

LIABILITIES

An entity's obligations to transfer economic benefits as a result of past transactions or events.

MATERIALITY

Materiality sets the threshold for determining whether an item is relevant. This is defined as: an item of information is material to the financial information if its misstatement or omission might reasonably be expected to influence the economic decisions of users of those financial statements, including their assessments of management's stewardship. Whether information is material will depend on the size and nature of the item in question judged in the particular circumstances of the case.

NET ASSETS

The Net Assets of the authority is the amount that the authority owns (its assets) less the amount that it owes (its liabilities).

NET BOOK ASSETS

The amount at which fixed assets are included in the balance sheet, i.e. their historical cost or current value less the cumulative amounts provided for depreciation.

NET CURRENT REPLACEMENT COST

The cost of replacing or recreating the particular asset in its existing condition and in its existing use, i.e. the cost of its replacement or of the nearest equivalent asset, adjusted to reflect the current condition of the existing asset.

NET REALISABLE VALUE

The open market value of an asset in its existing use (or open market value in the case of non-operational asset), less the expenses required realising the asset.

NET WORTH

The Net Worth of the authority shows how the net assets of the authority are allocated between usable resources, resources that have been set aside to finance capital expenditure, unrealised gains from increases in asset values and the reserves which are needed to manage the complexities of local authority accounting.

NON-DISTRIBUTED COSTS

These are overheads from which no user now benefits and these costs should not be apportioned to services.

NON-DOMESTIC RATE (NDR)

The rates paid by businesses. The amount paid is based on the rateable value set by the Valuation Office multiplied by a rate in the £ set by the government, which is consistent throughout the country.

NON-OPERATIONAL ASSETS

Fixed assets held by a local authority but not directly occupied, used or consumed in the delivery of services. Examples of these assets are investment properties and assets that are surplus to requirements, pending sale or redevelopment.

OPERATIONAL ASSETS

Fixed assets held and occupied, used or consumed by the local authority in the direct delivery of those services for which it has either a statutory or discretionary responsibility.

PAST SERVICE COST

For a defined benefit scheme, the increase in the present value of the scheme liabilities related to employee service in prior periods arising in the current period as a result of the introduction of, or improvement to, retirement benefits.

POOLED VEHICLES

A pooled vehicle is a single investment whose value and performance is the aggregate of a number of separate investments held within the pooled arrangement. Pooled investments are undertaken to improve the diversification and efficiency of investment activity, particularly where a similar spread of segregated investments would incur higher management costs, and be less economic.

POST BALANCE SHEET EVENT

These are events which arise after the end of the accounting period. They can be divided into

- Adjusting events, which provide further evidence of conditions that existed at the end of the accounting period and that may require changes to the accounts.
- Non Adjusting Events, which are indicative of conditions that arose subsequent to period end, that are reported by way of a note to the accounts.

PRECEPTS

An amount collected by the Authority as part of the Council Tax on behalf of another statutory body.

PRIVATE FINANCE INITIATIVE (PFI)

PFI contracts are agreements with private sector organisations to refurbish, maintain and operate fixed assets on behalf of public sector organisations such as local authorities.

PRIOR PERIOD ADJUSTMENTS

Prior period adjustments are material adjustments relating to the accounts of previous years and which arise from changes in accounting policies or from the correction of fundamental errors. A fundamental error is one that is of such significance as to destroy the validity of the financial statements. Prior period adjustments do not include normal recurring corrections or adjustments of accounting estimates made in prior years.

PROVISIONS

Amounts set aside for any liabilities or losses which are likely to be incurred, but which are uncertain as to the amounts or the dates on which they will arise.

RESERVES

These are amounts set aside for specific purposes. The Authority has discretion in whether it wishes to set aside these amounts as distinct from sums set aside in provisions.

RESIDUAL VALUE

This is the estimate, based on current prices, of the increase in market value of the buildings transferred to NewSchools under the PFI contract.

REVALUATION RESERVE

The Revaluation Reserve records increases and reductions in the value of fixed assets when compared to their original book value. Reductions in value can be offset against accumulated revaluation gains before they are charged to the income and expenditure account.

REVENUE EXPENDITURE

Expenditure incurred on day to day running costs and confined to accounts within one financial year.

REVENUE EXPENDITURE FUNDED BY CAPITAL RESOURCES UNDER STATUTE

This is expenditure which is classified as revenue expenditure but which can be funded from capital resources under statutory requirements. This expenditure was called deferred charges under the 2007 SORP.

SCHEME LIABILITIES

These are the liabilities of a defined benefit scheme for outgoings due after the valuation date. Scheme liabilities measured using the projected unit method reflect the benefits that the employer is committed to provide for service up to the valuation date.

SETTLEMENT COSTS

An irrevocable action that relieves the employer (or the defined benefit scheme) of the primary responsibility for a pension obligation and eliminates significant risks relating to the obligation and the assets used to effect the settlement. Settlements include:

- A lump-sum cash payment to scheme members in exchange for their rights to receive specified pension benefits;
- the purchase of an irrevocable annuity contract sufficient to cover vested benefits; and
- the transfer of scheme assets and liabilities relating to a group of employees leaving the scheme.

STATEMENT OF RECOMMENDED PRACTICE (SORP)

This is the authoritative guidance on the application of accounting standards and incorporates UK GAAP. (See Accounting Codes of Practice). The SORP has now been superseded by the IFRS based Code of Practice.

STOCKS

The amount of unused or unconsumed supplies held in expectation of future use.

SUBSIDIARY

An entity, including an unincorporated entity such as a partnership that is controlled by another entity (known as the parent).

SUPPORT SERVICES

These are services that are not statutory local authority services but which give support to those services.

UK GAAP

UK Generally Accepted Accounting Principles cover accounting practices that are regarded as permissible by the accounting profession. These practices may be laid down in accounting standards and/or legislation (such as Local Government Finance Legislation) but it also includes accounting practices that are outside the scope of accounting standards but are generally accepted by practitioners as legitimate. Local Authority accounts are now required to be IFRS compliant.

USEFUL LIFE

This is the period over which the local authority derives benefit from the use of a fixed asset.

VESTED RIGHTS

In relation to a defined benefit scheme, these are: -

- for active members, benefits to which they would unconditionally be entitled on leaving the scheme;
- b) for deferred pensioners, their preserved benefits;
- c) for pensioners, pensions to which they are entitled.







Ernst & Young LLP 1 More London Place London SE1 2AF Tel: + 44 20 7951 2000 Fax: + 44 20 7951 1345 ey.com

Ged Curran Chief Executive Merton Council Civic Centre London Road Morden Surrey SM4 5DX

21 April 2017

Direct line: 0207 951 2340

Email: SPatel22@uk.ey.com

Dear Ged

Annual Audit and Certification Fees 2017/18

We are writing to confirm the audit and certification work that we propose to undertake for the 2017/18 financial year at Merton Council.

From 1 April 2015, the duty to make arrangements for the audit of the accounts and the certification of relevant claims and returns and to prescribe scales of fees for this work was delegated to Public Sector Audit Appointments Ltd (PSAA) by the Secretary of State for Communities and Local Government. In October 2015, the Secretary of State confirmed that the transitional arrangements would be extended for one year for audits of principal local government bodies only, to cover the audit of the accounts for 2017/18. The audit contracts previously let by the Audit Commission and novated to PSAA have therefore also been extended for one year to give effect to this decision.

From 2018/19, new arrangements for local auditor appointment set out in the Local Audit and Accountability Act 2014 will apply for principal local government and police bodies. These audited bodies will be responsible for making their own arrangements for the audit of the accounts and certification of the housing benefit subsidy claim. PSAA will play a new and different role in these arrangements.

Indicative audit fee

For the 2017/18 financial year PSAA has set the scale fee for each audited body, following consultation on its Work Programme and Scale of Fees. There are no planned changes to the overall work programme for 2017/18. It is therefore proposed by the PSAA that scale fees are set at the same level as the scale fees applicable for 2016/17. These fees reflect the significant reductions made to scale fees since 2012/13.

The fee reflects the risk-based approach to audit planning set out in the National Audit Office's Code of Audit Practice for the audit of local public bodies.



The audit fee covers the:

- Audit of the financial statements
- Value for money conclusion
- Whole of Government accounts.

For Merton Council our indicative fee is set at the scale fee level. This indicative fee is based on certain assumptions, including:

- The overall level of risk in relation to the audit of the financial statements is not significantly different from that of the prior year
- Officers meeting the agreed timetable of deliverables;
- The operating effectiveness of the internal controls for the key processes identified within our audit strategy;
- We can rely on the work of internal audit as planned;
- Our accounts opinion and value for money conclusion being unqualified;
- Appropriate quality of documentation is provided by the council;
- There is an effective control environment; and
- Prompt responses are provided to our draft reports.

Meeting these assumptions will help ensure the delivery of our audit at the indicative audit fee which is set out in the table below.

As we have not yet completed our audit for 2016/17, our audit planning process for 2017/18 will continue as the year progresses. Fees will be reviewed and updated as necessary, within the parameters of our contract.

Certification fee

The PSAA sets an indicative certification fee for housing benefit subsidy claim certification work for each audited benefits authority. The indicative fee for 2017/18 will be based on actual 2015/16 benefit certification fees. As the actual 2015/16 benefit certification fee has not been finalised by PSAA at the time of writing they have not yet set the 2017/18 certification fees.

The indicative certification fee is based on the expectation that an audited body is able to provide the auditor with complete and materially accurate housing benefit subsidy claim with supporting working papers, within agreed timeframes.

The indicative certification fee for 2017/18 relates to work on the housing benefit subsidy claim for the year ended 31 March 2018. We will set the certification fee at the indicative fee level. We will



update our risk assessment after we complete 2016/17 benefit certification work, and to reflect any further changes in the certification arrangements.

Summary of fees

	Indicative fee 2017/18 £	Planned fee 2016/17 £	Actual fee 2015/16 £
Total Code audit fee	143,498	143,498	143,498
Certification of housing benefit subsidy claim	TBC	30,555	41,242

Any additional work that we may agree to undertake (outside of the Code of Audit Practice) will be separately negotiated and agreed with you in advance.

Billing

The indicative code audit fee will be billed in 4 quarterly instalments of £35,875. Additionally, we will bill 25% of the indicative certification fee each quarter when it has been determined.

Audit plan

Our plan is expected to be issued in January 2018. This will communicate any significant financial statement risks identified, planned audit procedures to respond to those risks and any changes in fee. It will also set out the significant risks identified in relation to the value for money conclusion. Should we need to make any significant amendments to the audit fee during the course of the audit, we will discuss this in the first instance with the Director of Corporate Services and, if necessary, prepare a report outlining the reasons for the fee change for discussion with the Standards and General Purposes Committee.

Audit team

The key members of the audit team for the 2017/18 financial year are:

Suresh Patel Executive Director	spatel22@uk.ey.com	Tel: 020 795 12340
Simon Mather Senior Manager	smathers@uk.ey.com	Tel: 07776 493851



We are committed to providing you with a high quality service. If at any time you would like to discuss with us how our service to you could be improved, or if you are dissatisfied with the service you are receiving, please contact me. If you prefer an alternative route, please contact Steve Varley, our Managing Partner, 1 More London Place, London, SE1 2AF. We undertake to look into any complaint carefully and promptly and to do all we can to explain the position to you. Should you remain dissatisfied with any aspect of our service, you may of course take matters up with our professional institute.

Yours sincerely

Suresh Patel

Executive Director
For and on behalf of Ernst & Young LLP

cc. Councillor Peter McCabe, Chair, Standards and General Purposes Committee Caroline Holland, Director of Corporate Services



Ernst & Young LLP Tel: + 44 20 7951 2000 1 More London Place Fax: + 44 20 7951 1345 London ey.com SE1 2AF

Ged Curran Merton Pension Fund Civic Centre London Road Morden Surrey SM4 5DX

18 April 2017

Direct line: 0161 333 2634

Email: mhargreaves@uk.ey.com

Dear Ged

Annual Audit 2017/18

We are writing to confirm the audit work that we propose to undertake for the 2017/18 financial year at Merton Pension Fund.

From 1 April 2015, the duty to make arrangements for the audit of the accounts and the certification of relevant claims and returns and to prescribe scales of fees for this work was delegated to Public Sector Audit Appointments Ltd (PSAA) by the Secretary of State for Communities and Local Government. In October 2015, the Secretary of State confirmed that the transitional arrangements would be extended for one year for audits of principal local government bodies only, to cover the audit of the accounts for 2017/18. The audit contracts previously let by the Audit Commission and novated to PSAA have therefore also been extended for one year to give effect to this decision.

From 2018/19, new arrangements for local auditor appointment set out in the Local Audit and Accountability Act 2014 will apply for principal local government and police bodies.

Indicative audit fee

For the 2017/18 financial year Public Sector Audit Appointments Ltd (PSAA) has set the scale fee for each audited body, following consultation on its Work Programme and Scale of Fees. There are no planned changes to the overall work programme for 2017/18. It is therefore proposed by the PSAA that scale fees are set at the same level as the scale fees applicable for 2016/17. These fees reflect the significant reductions made to scale fees since 2012/13.

The fee reflects the risk-based approach to audit planning set out in the National Audit Office's Code of Audit Practice for the audit of local public bodies.

The audit fee covers:

- The audit of the financial statements.
- Review of the consistency of the financial information within the Pension Fund Annual Report.



For Merton Pension Fund our indicative fee is set at the scale fee level. This indicative fee is based on certain assumptions, including:

- The overall level of risk in relation to the audit of the financial statements is not significantly different from that of the prior year
- Officers meeting the agreed timetable of deliverables;
- The operating effectiveness of the internal controls for the key processes identified within our audit strategy;
- We can rely on the work of internal audit as planned;
- Our accounts opinion being unqualified;
- Appropriate quality of documentation is provided by the council;
- There is an effective control environment; and
- Prompt responses are provided to our draft reports.

Meeting these assumptions will help ensure the delivery of our audit at the indicative audit fee which is set out in the table below.

As we have not yet completed our audit for 2016/17, our audit planning process for 2017/18 will continue as the year progresses. Fees will be reviewed and updated as necessary, within the parameters of our contract.

Summary of fees

	Indicative fee	Planned fee	Actual fee
	2017/18	2016/17	2015/16
	£	£	£
Total Code audit fee	21,000	21,000	21,000

Any additional work that we may agree to undertake (outside of the Code of Audit Practice) will be separately negotiated and agreed with you in advance.

Billing

The indicative code audit fee will be billed in 4 quarterly instalments of £5,250.

Audit plan

Our plan is expected to be issued in January 2018. This will communicate any significant financial statement risks identified, planned audit procedures to respond to those risks and any changes in fee.



It will also set out the significant risks identified in relation to the value for money conclusion. Should we need to make any significant amendments to the audit fee during the course of the audit, we will discuss this in the first instance with the Director of Corporate Services and, if necessary, prepare a report outlining the reasons for the fee change for discussion with the Standards and General Purposes Committee.

Audit team

The key members of the audit team for the 2017/18 financial year are:

Melissa Hargreaves Executive Director	mhargreaves@uk.ey.com	Tel: 0161 333 2634
Suresh Patel Executive Director	spatel22@uk.ey.com	Tel: 020 795 12340
Simon Mather Senior Manager	smathers@uk.ey.com	Tel: 07776 493851

We are committed to providing you with a high quality service. If at any time you would like to discuss with us how our service to you could be improved, or if you are dissatisfied with the service you are receiving, please contact me. If you prefer an alternative route, please contact Steve Varley, our Managing Partner, 1 More London Place, London, SE1 2AF. We undertake to look into any complaint carefully and promptly and to do all we can to explain the position to you. Should you remain dissatisfied with any aspect of our service, you may of course take matters up with our professional institute.

Yours sincerely

Melissa Hargreaves

Melissa Hagreaves

Executive Director

For and on behalf of Ernst & Young LLP

cc. Councillor Peter McCabe, Chair, Standards and General Purposes Committee Caroline Holland, Director of Corporate Services



Committee: Standards and General Purposes

Date: 29 June 2017

Wards: All

Subject: Freedom of the Borough – report of the working group

Lead officer: Paul Evans, Assistant Director of Corporate Governance

Lead member: Councillor Peter McCabe, Chair, Standards and General Purposes

Committee

Contact officer: Julia Regan, Head of Democracy Services,

julia.regan@merton.gov.uk; 020 8545 3864

Recommendation:

- 1. That the Standards and General Purposes Committee recommends to Council that the award of Freedom of the Borough be made posthumously to the late Reverend Andrew Wakefield in recognition of the substantial contribution he made to the borough;
- 2. That the Standards and General Purposes Committee recommends to Council that it records its thanks and presents a certificate to the 210 Squadron to congratulate it on its 50th anniversary and recognise the Squadron's long service to the borough.

1 PURPOSE OF REPORT AND EXECUTIVE SUMMARY

- 1.1. At its meeting on 9 March 2017, the Standards and General Purposes Committee established a small working group comprising Councillors Mary-Jane Jeanes, Ian Munn and David Williams. The Committee asked the working group to consider nominations for the award of the freedom of the borough and report back.
- 1.2. This report sets out the findings and recommendations of the working group.

2 FINDINGS OF THE WORKING GROUP

Freedom of the Borough

- 2.1. The working group met once to consider the nominations that were currently under discussion by the political groups.
- 2.2. Members noted that the Freedom of the Borough is an important honour that requires careful thought prior to bestowal. Members also noted the criteria and process for awarding Freedom of the Borough (set out in Appendix 1 of this report), in particular that it should only be awarded in exceptional circumstances where the prospective recipient is an individual or organisation of distinction and has rendered eminent services to the borough.
- 2.3. Members agreed that the posthumous nomination of the late Reverend Andrew Wakefield (set out in Appendix 2) met the criteria and demonstrated

that he had made a substantial contribution to the borough's religious and spiritual life, civic service and charitable work. The nomination is supported by all Groups on the Council and therefore would meet the 2/3 requirement at Council.

2.4. The working group therefore recommended that the nomination should be forwarded by the Standards and General Purposes Committee to Council as soon as possible.

Special commendation

- 2.5. The working group also discussed the strong links that the 210 Squadron has to the borough, working in partnership with churches and other local organisations as well as taking the lead in Remembrance Sunday parades for over 30 years and, more recently, on Armed Forces day parades. Members noted that the 210 Squadron would be celebrating its 50th anniversary this year.
- 2.6. The working group has therefore recommended that the Standards and General Purposes should recommend that Council congratulate the 210 Squadron on its 50th anniversary, thank it for the role it plays in the borough and present it with a framed certificate.

3 NEXT STEPS

Freedom of the Borough

- 3.1. If the Committee accepts the recommendation of the working group in respect of the freedom of the borough nomination of the late Reverend Andrew Wakefield, the next steps are:
 - a) To send a report to the next meeting of Council (12 July) recommending that Council accept the nomination
 - b) Council, in accepting the nomination, should resolve to hold a Special Meeting of Council at which it would pass the resolution as required by Section 248 of the Local Government Act 1972 to bestow the Freedom of the Borough on the late Reverend Andrew Wakefield
 - c) A Special Meeting of Council would then be held, possibly immediately prior to the scheduled Council meeting on 13 September, to which family and friends of the late Reverend Andrew Wakefield would be invited.

3.2. Special Commendation

3.3. If the Committee accepts the recommendation of the working group in relation to the 210 Squadron, this should be included in its report to Council on 12 July. Subject to Council's agreement, a framed certificate would be presented to the 210 Squadron at a future meeting of Council.

4 ALTERNATIVE OPTIONS

4.1. The Committee may reject the recommendations of the working group or may choose different actions to implement the recommendations.

5 CONSULTATION UNDERTAKEN OR PROPOSED

5.1. Members of the working group have discussed their recommendations with the political groups.

6 TIMETABLE

6.1. To be determined by the Standards and General Purposes Committee and Council.

7 FINANCIAL, RESOURCE AND PROPERTY IMPLICATIONS

Any expenditure associated with conferring the Honorary Freedom of the Borough and the presentation of a framed certification of commendation will be from existing budgets.

8 LEGAL AND STATUTORY IMPLICATIONS

- 8.1. Section 249 (paragraphs 5 and 6) of the Local Government Act 1972 states:
 - (i) (5) The Council of a London Borough... may, by resolution passed by not less than two-thirds of the members voting thereon at a meeting of the council specially convened for the purpose with notice of the object, admit to the borough persons of distinction and persons who have, in the opinion of the council, rendered eminent services to the borough"
 - (ii) (6) The Council of a London Borough...may spend such reasonable sum as they think fit for the presenting an address or a casket containing an address to a person upon whom they have conferred the title of (honorary alderman) or admitted to be an honorary freeman of the ...borough..

9 HUMAN RIGHTS, EQUALITIES AND COMMUNITY COHESION IMPLICATIONS

- 9.1. None.
- 10 CRIME AND DISORDER IMPLICATIONS
- 10.1. None.
- 11 RISK MANAGEMENT AND HEALTH AND SAFETY IMPLICATIONS
- 11.1. None
- 12 APPENDICES THE FOLLOWING DOCUMENTS ARE TO BE PUBLISHED WITH THIS REPORT AND FORM PART OF THE REPORT

Appendix 1 – criteria and process for Freedom of the Borough

Appendix 2 - nomination form for the late Reverend Andrew Wakefield

13 BACKGROUND PAPERS

None

Criteria and Process for Awarding Freedom of the Borough

Criteria

Freedom of the Borough is a high honour which should only be awarded in exceptional circumstances where the prospective recipient is an individual or organisation of distinction and has rendered eminent services to the borough.

Candidates should have a strong and continuing connection with and commitment to Merton or have made a major contribution to national life and in doing so have enhanced the reputation of the borough.

Candidates should have made a substantial contribution to the borough in any area of activity, which could include:

- artistic and cultural endeavours
- business, economic growth and prosperity
- charitable work
- improvement to the built and natural environment
- religious and spiritual life
- sports activities
- civic service

The award may be granted posthumously.

Procedures

Nominations for persons or organisations to be granted Freedom of the Borough, may be made by any serving Member of the Council to the Monitoring Officer on the appropriate form. The Member should first raise the matter for discussion within their political group.

Once a nomination is received, the Monitoring Officer will check that sufficient information has been provided on the form and will pass it to the Standards and General Purposes Committee for consideration.

The Monitoring Officer will write to all councillors at least once during the four yearly municipal cycle, preferably at or near the midpoint, to draw their attention to the opportunity to make nominations

The Standards and General Purposes Committee may establish a small working group to informally assess nominations and the likelihood of meeting the 2/3 criteria. The working group would report back to the Standards and General Purposes Committee in regard to any nominee who it believed would meet the criteria and achieve sufficient support at Council.

Standards and General Purposes Committee shall report to Council and, should Council accept the nomination, a Special Meeting of Council would then be called to pass the resolution as required by Section 248 of the Local Government Act 1972.

NOMINATION FOR FREEDOM OF THE BOROUGH

The Revd Dr Andrew Desmond Wakefield (Deceased)

1. Name of the person or organisation being nominated for Freedom of the

2. Freedom of the Borough is a high honour which should only be awarded in exceptional circumstances where the prospective recipient is an individual or organisation of distinction and has rendered eminent services to the borough.

Borough.

3
Candidates should have a strong and continuing connection with and commitment to Merton or have made a major contribution to national life and in doing so have enhanced the reputation of the borough.
Candidates should have made a substantial contribution to the borough in any area of activity, which could include:
 religious and spiritual life sports activities civic service
The award may be granted posthumously.
3. The award of the Freedom of the Borough requires support of 2/3 of Council. Nominations should therefore first be discussed within your political group and, where appropriate, with other group leaders. In your opinion, is the nomination likely to achieve the required 2/3 support at Council?
YES X NO

4. Please use the box below to outline your nominee's outstanding achievements in the Borough or on the international stage which have brought pride and satisfaction to the Borough. Continue on a separate sheet if necessary.

Andrew Wakefield's contribution to the life of the London Borough of Merton was exceptional. He was an ordained minister in the Church of England – recently serving as Borough Dean - but once joked that his bishop would be amazed at how much time he gave to life in the community. In death the Bishop of Kingston wrote of his large, 'generous and expansive character' who was a real 'person and priest' and that 'he cared deeply about justice in the community and strong interfaith relations. He worked tirelessly and determinedly in the Civic life of Merton and beyond'.

In short Andrew Wakefield demonstrably fulfilled at least three of the 'contribution criteria' of a candidate for Freeman of the Borough, albeit posthumously.

Initially his involvement began with the South London Industrial Mission where he started working with council members and officers. Gradually his contacts across the civic and public life of the borough were immense and he moved easily between all political perspectives.

Andrew played a key part in the formation of the GLA's Civic Forum which he chaired and it underlined his capacity to represent the community and voluntary sector. His involvement across many areas of public policy was a sign of his ability to represent the wide range of opinions that are found in any civic and public debate. Andrew was also an entrepreneur, which led him into many activities that had business links. He chaired Merton Chamber of Commerce.

Andrew paid a critical part in setting up the London Inter Faith Forum. He also displayed an immense ability to work across all faith traditions and in Merton was a regular participant at both the Mosque and Synagogue.

He was also Chairman of the Safer Neighbourhood Board and actively involved in the police's advisory body as a passionate advocate of inclusion and social cohesion.

His roles led naturally to a request that he chaired the Merton Partnership's Community Plan for Merton which, of necessity, drew on his breadth of experience in so many different capacities to assist in the creation of a healthy community

In summary, Roehampton University awarded him an honorary Doctorate of Divinity not long before his sudden and untimely death, for his 30 years of service to Merton. As a minister, Andrew's prayer was both traditional and practical and he knew T. S. Eliot's poem with the words 'and prayer is more than words'. I submit respectfully that the Council should likewise turn the words of this nomination into action and award him the highest honour it can bestow - the Freedom of the Borough.

5. Nominatio	n submitted by:			
Councillor	David T Williams JP	Date_	27 March 2017	

Please return this form to The Monitoring Officer, Merton Civic Centre or by email to democratic.services@merton.gov.uk

Agenda Item 8

Committee: Standards and General Purposes Committee

Date: Wards: All

Subject: Report on the use of temporary workers and consultants

Lead officer: Kim Brown, HR Lead

Lead member: Cllr Mark Allison

Contact officer: Kim Brown Ext 3152

Recommendations:

To note progress made to monitor and control the use of temporary workers and consultants

Purpose of report and executive summary

1.1. The Committee has received progressed in relation to the number of interim appointments and the mechanisms in place to monitor the use of such workers.

2. Details

- 2.1 Appendix 1 attached to this report sets out the latest central monitoring database for all types of interim/temporary placement at a rate of £30 per hour or more across the Council, shown by department.
- 2.2 The database is updated on a monthly basis and double-checked with departments for accuracy.
- 2.3 The data about interim and consultancy placements is broken down by department and sent to each Department Management Team (DMT) on a monthly basis to review. HR attends monthly meetings of each DMT to review all the placements and to challenge on-going placements, especially where they are longer term. Every placement is reviewed with the respective DMT senior managers.
- 2.4 Arrangements are in place for HR to scrutinise all interim appointments and the single database provides a means of HR taking an overview of such appointments, together with the capability to ensure managerial compliance. In order to extend a placement, Comensura require written confirmation along with the signed Recruitment Authorisation form from the HR Contracts Manager. In recent months HR have actively challenged the completion of the ways the forms have been completed and have requested additional information.

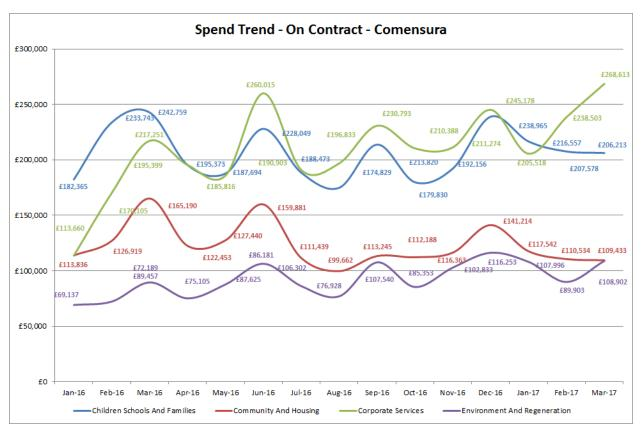
The engaging of most interim workers is via Comensura or the LGRP, which is a London wide contract for interim appointments. There have been instances

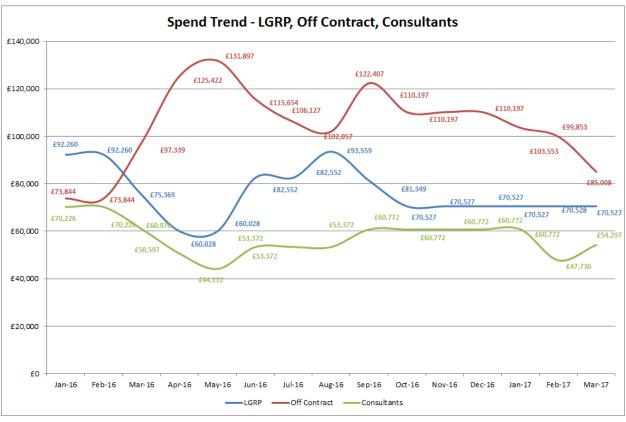
due to market supply issues, although very few, when the Council has not used either of these contracts and has had to go 'off contract'. There are robust processes in place to manage this process, which require a business case and financial checks to ensure there is a budget to pay for the assignment, as well as sign off by the Director of Corporate Services.

- 2.5 The previously reported situation continues with by far the largest group of temporary workers being "on contract" agency and temporary staff appointed through the Council's corporate contract with Comensura for the supply of agency staff. These are all engaged with the involvement and oversight of the HR function with a database that supplies monthly spend and usage reports to Council managers.
- 2.6 As at the end of March 2017, the Council employed 156 interim/temporary workers at £30 per hour (or more) compared to 174 a decrease of 10.3% since January 2017. **Appendix 1** refers to the detail and composition of the interim workforce. Where possible, corporate contracts are used as they provide better value for the Council.
- 2.7 Running concurrently with the work to monitor and control interim placements has been a Council-wide staffing establishment exercise completed within iTrent to provide a comprehensive view of a fully budgeted workforce. This provides a clear picture of the workforce, including vacancies and reconciliation with temporary worker appointments. The quarterly position as at 31st March will be reported to the Financial Monitoring Task Group on 25th July 2017.
- 2.8 The new "temp to perm" guidance has been agreed and implemented. This guidance enables managers to convert longer-term agency workers into "perm" directly employed staff. The conversion process is subject to safeguards, which check that a competitive recruitment process was followed when the worker(s) were first commissioned and establishment control procedures are followed.
 - Agency workers, working via the Comensura are able to move to perm contracts after 12 weeks free of charge and we are proactively trying to convert the longer working candidates onto perm contracts.
 - We have successful converted 10 agency workers over to permanent contracts with Merton from 1st April 2017
- 2.9 Where difficulty in recruiting has been cited as a reason of long-term cover, HR will continue to work with client managers to identify what recruitment and retention measures are necessary, if any, to improve the recruitment offer. This may include review of recruitment efforts, pay market data and turnover statistics as well as a supporting business case.
- 2.10 At the last SGPC the committee requested that the interim monitoring data be provided to the committee on a quarterly basis. The period considered for this

report is January 2017 to March 2017 and details of the spend both on and off contract year on year is detailed below

January 2017 - March 2017 - Quarter 1





- 2.11 The council will seek to permanently recruit, however there are instances where agency/temporary/interim workers if managed appropriately can assist in delivering key projects and covering vacant posts.
- 2.12 Directors have been invited to provide short overall summary comments on agency/consultant usage and action being taken in their area and these are:

Children, Schools and Families

In all but a few exceptions, the CSF agency workers and consultants are covering social work posts including frontline social workers and other regulatory posts such as Independent Reviewing Officers (IROs) and our Adoption Manager. The others are for specialist posts such as speech and language therapy which are also statutorily required as part of children's Education, Health and Care Plans. 17% of our agency SW are covering maternity leave or other long-term absence. Social workers have to have professionally manageable caseloads and the authority is funding 8-10 additional frontline posts currently to be able to deliver a caseload of c15 children per social worker. This is in line with the London average.

Recruitment has continued strongly with 27 new starters during October-December 2016. Our vacancy rates and turnover rates have reduced from our 2015 peaks and as at December we had a rolling annual vacancy rate of 23% and turnover of 26% compared to 26% and 32% in September 2015. We now have a good flow of newly qualified social workers. 6 started in October, but have to carefully manage the balance of experienced and inexperienced workers given the nature of our work.

Community and Housing

Within Community and Housing, use of agency staff is now predominantly within adult social care, and in specialist, hard to recruit to posts, including mental health. Recruitment is underway to appoint to vacant posts and therefore reduce our usage of agency staff. A new recruitment webpage has been developed to better target the recruitment of social workers for adults and mental health, promoting the benefits of working at Merton.

A restructure is currently in development for Public Health and recruitment is underway for the Assistant Director of Adult Social Care, which will replace the Head of Access and Assessment and Head of Commissioning posts, which are currently covered by interim staff

Corporate Services

For Corporate Services, we have now gone live with two of our major new systems, which should result in the reduction in interims to support the projects over the next few months as we transition to business as usual support. The new expanded South London Partnership with Wandsworth went live on the 3rd April and we expect as the restructure takes place there will be a reduction in the number of interims. However, some boroughs are experiencing increased workload, so there may be a requirement to cover this, although with hard charging, we would be reimbursed. We are also now experiencing difficulties in social Care recruitment as well as areas where there is also demand for services in the private sector.

Environment and Regeneration

Usage is relatively low in E&R. A number of workers are covering positions, which are subject to a service review, and others are providing specialist skills or are covering externally funded roles. There are a number of professional areas where there is an extremely competitive market in which all London boroughs are struggling to recruit and retain permanent staff. This includes Traffic engineers, Planning officers and Building control surveyors where the emergence of a strong interim market has changed employment patterns.

We have now concluded phase C and this has led to a significant reduction in agency staff where these were previously employed in waste and street cleansing as well as to a lesser extent in parks maintenance

E&R DMT reviews this matter on a regular basis in order to manage risk including the financial impact.

3.0 The impact of IR35 on interim workers

The new IR35 legislation came into effect on the 6th April 2017

Merton Council adhered to the legislation set by HMRC and the strict HMRC tests. The tests have been undertaken and as a result, there are very few instances where roles have been deemed out of scope. This means that all agency workers, interims and consultants engaged by the Council who are deemed to be in scope of IR35 have to be paid through PAYE or LTD Umbrella (typically via an agency, rather than directly through the Council's payroll).

In light of the IR35, Merton Council is proactively seeking to reduce the number of off contract agencies and this will be taken into consideration when the agency contract is reviewed.

Please see leavers breakdown below

Total LTD Contractors (on contract, off Contract, LGRP, Direct) – 222

Total Leavers – 13

6% of workforce left due to IR35

The majority of the above leavers have since been replaced so there has not been a negative impact on the service delivery.

The benefit of the new legislation to the Council is that some agency staff may be converted from temp to perm on Merton's Term and Conditions; this will establish a more resilient workforce in areas where it has been hard to recruit these positions.

Consultation undertaken or proposed

- 4.1 CMT receives monthly updates on agency usage and activity. Detailed below is a synopsis of the current themes on which CMT have requested assurance:
 - The need for hiring manager compliance to complete agency placement extension arrangements and to seek proper authorisation. HR has put in place measures to improve such compliance with tighter authorisation controls.
 - The trend for overall decreased usage of agency staff but rising costs due to the type of worker that we need to source e.g. specialist technical or niche professional skills such as children's social workers, project managers, IT specialists and business analysts. The marketplace for such posts is competitive and supply and demand dictate increased charge rates.
 - An increasing trend of agency workers working for longer periods of time in particular covering essential services. This reflects service demands and the need to cover statutory functions, and remains under regular review.

5. Timetable

4.

- 5.1 Regular monthly reports of all interim/temporary placements are sent to departments and suitable "challenge" meetings are held with DMTs on a monthly basis. Agency spend and number of agency staff forming part of the workforce are reported to CMT on a monthly basis as part of the HR Metrics.
- 6. Financial, resource and property implications

- 6.1 The aim is to challenge hiring managers' interim/temporary placements and reduce overall costs associated with interim workers where possible, noting that in many cases the Council has to cover statutory functions.
 - 7. Legal and statutory implications
- 6.1 There are no specific legal implications arising from the report
- 8. Human rights, equalities and community cohesion implications
- 8.1 The amendments that have been made to the Council's HR policies and processes will improve confidence in the Council's HR recruitment procedure and the maintenance of the interim position database to provide the means to ensure compliance with Members' requirements.
- 9.0 Crime and Disorder implications
- 9.1 None
- 10.0 Risk management and health and safety implications
- 10.1 These are detailed in the Ernst and Young report of 12 March 2014.
- 11.0 Appendices the following documents are to be published with this report and form part of the report
- 11.1 Appendix 1 Summary data of the Council's current interim positions
- 12.0 Background papers
- 12.1 None



Agenda Item 9

Committee: Standards and General Purposes

Committee

Date: 29 June 2017

Wards: All

Subject: Annual Governance Statement 2016/17

Lead officer: Caroline Holland – Director of Corporate Services

Lead members: Peter McCabe- Chair of Standards and GP Committee

Contact officer: Margaret Culleton- Head of Internal Audit margaret.culleton@merton.gov.uk telephone: 0208 545 3149

Recommendations:

That Committee agrees the Annual Governance Statement.

1. PURPOSE OF REPORT AND EXECUTIVE SUMMARY

1.1 Merton Council is required to prepare an Annual Governance Statement (AGS) for the year 2016/17. This statement is required in order to comply with Regulation 6(3) of the Accounts and Audit Regulations 2015. The CIPFA framework and guidance has been updated from April 2017, to move from 6 core principles to 7.

2. DETAILS

- 2.1 The purpose of the AGS is to report on the robustness of the Council's governance arrangements. Corporate governance is defined, for the purposes of this report, as:
 - "The framework of accountability to users, stakeholders and the wider community, within which organisations take decisions, and lead and control their functions, to achieve objectives. The quality of corporate governance arrangements is a key determinant of the quality of services provided by organisations."
- 2.2 The AGS is effectively a commentary on how well Merton Council manages itself. In recognition of this, a Corporate Governance Steering Group was established in 2007/08, the first year when the AGS came in to force, in order to oversee and advice on the preparation of the AGS. The current membership of this group is:

Caroline Holland	Director of Corporate Services
Margaret Culleton	Head of Internal Audit
Zoe Church	Head of Business Planning
Fiona Thomsen	Head of Legal Services
Julia Regan	Head of Democracy Services
Graham Owen	Interim Head of Information
	Governance
Kim Brown	Head of Organisational
	Development &HR Strategy

- 2.3 The new Framework consists of seven core principles:
 - **Principle 1** Behaving with integrity, demonstrating strong commitment to ethical values and respecting the rule of law.
 - **Principle 2** Ensuring openness and comprehensive stakeholder engagement.
 - **Principle 3** Determining outcomes in terms of sustainable economic, social, and environmental benefits.
 - **Principle 4** Determining the interventions necessary to optimise the achievement of the intended outcomes.
 - **Principle 5** Developing the entity's capacity, including the capability of its leadership and the individuals within it.
 - **Principle 6** Managing risks and performance through robust internal control and strong public financial management,
 - **Principle 7** Implementing good practices in transparency, reporting, and audit to deliver effective accountability.
- 2.4 A new *Delivering Good Governance in Local Government: Framework, (CIPFA/Solace,* 2016) applies to annual governance statements prepared for the financial year 2016/17 onwards. The concept underpinning the Framework is that it is helping local government in taking responsibility for developing and shaping an informed approach to governance, aimed at achieving the highest standards in a measured and proportionate way. The Framework is intended to assist authorities individually in reviewing and accounting for their own unique approach. The overall aim is to ensure that:
 - resources are directed in accordance with agreed policy and according to priorities
 - there is sound and inclusive decision making
 - there is clear accountability for the use of those resources in order to achieve desired outcomes for service users and communities.
- 2.5 The working group have carried out a review of the council's arrangement against the new standard and we found that the arrangements can continue to be regarded as fit for purpose in

accordance with the governance framework. We have however identified a number of areas to review during 2017/18, some as a result of new IT systems, legislative change or training requirement. These are: -

- To review and update financial procedures
- Potentially Violent Persons Policy to be implemented
- New financial system –review internal controls in light of new financial system
- Disclosure & Barring Service (DBS) review
- General Data Protection Regulations implemented by May 2018
- New Candidate Development programme (for potential members)
- Review of Implementation of IR35 (inland Revenue tax rules on temporary staff)
- Review impact of new Sickness Policy
- Review Volunteer strategy

Changes to Local Authority governance structures

- 2.7 Merton continues to undergo significant change, much of which has been driven by austerity measures. In order to cope with this climate of austerity, the council continues to adapt the way in which it operates.
- 2.8 Commissioning and Partnerships with other local authorities and sectors are being used more to deliver public services. Each partner organisation has its own governance and accountability structure, its own code of conduct and risk management and transparency arrangements. It is important that clear lines of accountability for stakeholders and customers are demonstrated.
- 2.9 The council seeks to ensure that robust governance arrangements are established at the outset when working with other authorities, public sector bodies, the third sector or private sector providers. These are areas that are included in the internal audit reviews and recommendations made where weaknesses have been identified. A follow up audit review of Grants to Voluntary Groups will be undertaken in 2017/18.

Review of effectiveness

- 2.10 The council has a responsibility for conducting, at least annually, an adequate and effective internal audit of its accounting records and of its system of internal control in accordance with the proper practices in relation to internal control.
- 2.11 An external review was carried out in March 2014 on the effectiveness

of internal audit. This review found that the service provided at Merton conformed to the Public Sector Internal Audit Standards. In October 2015 Merton's audit services joined with Richmond and Kingston to form the South West London Audit Partnership (Sutton joined in April 2016). An internal assessment has been completed against the standard and found minor changes required to reflect the new partnership. An external assessment on the audit partnership will be arranged in 2018/19.

2.12 The review of effectiveness of the system of internal control is informed by the work of the internal auditors. Effectiveness of the system is also conveyed by Directors, Assistant Directors and Heads of Service within the authority that has responsibility for the development and maintenance of the internal control environment. The overall opinion is that the internal control environment is satisfactory.

Counter fraud arrangements

- 2.13 From April 2015, the council joined a five borough fraud partnership with Wandsworth, Richmond, Kingston and Sutton.
- 2.14 The Head of Internal Audit works closely with the fraud partnership to monitoring referrals and review recommended outcomes and potential control weaknesses. Whistleblowing and proactive and reactive fraud cases and outcomes will continue to be reported on a regular basis to Standards and General Purposes Committee.
- 2.15 Other whistleblowing or concerns received that are not fraud related, will continue to be referred to the appropriate team for investigation, for example Human Resources (HR) or management issues may be referred to HR to investigate.
- 2.16 The council has anti fraud policies in place, including strong Whistleblowing arrangements

3. ALTERNATIVE OPTIONS

3.1 There are no alternative options as the AGS is a statutory requirement, as stated at paragraph 1.1 above.

4. CONSULTATION UNDERTAKEN OR PROPOSED

4.1 No external consultation has taken place or is planned for this document.

4. TIMETABLE

5.1 This report has been prepared to meet the timetable for the approval of the Statement of Accounts.

5. FINANCIAL, RESOURCE AND PROPERTY IMPLICATIONS

- 5.1 There are no specific financial, resource or property implications apart from the need to implement the AGS Improvement Plan, which will be completed within existing resources
- 6. LEGAL AND STATUTORY IMPLICATIONS
- 6.1 The AGS is a statutory requirement, as stated at paragraph 1.1 above.
- 7. HUMAN RIGHTS, EQUALITIES AND COMMUNITY COHESION IMPLICATIONS
- 7.1 There are no specific human rights, equalities or community cohesion implications, except in so far as this report is wholly concerned with good governance
- 8. RISK MANAGEMENT AND HEALTH AND SAFETY IMPLICATIONS
- 8.1 There are no specific risk management or health and safety implications other than the assessment of the Council's risk management arrangements in the AGS
- 9. APPENDICES THE FOLLOWING DOCUMENTS ARE TO BE PUBLISHED WITH THIS REPORT AND FORM PART OF THE REPORT
- 9.1 Appendix I: Annual Governance Statement 2016/17.
- 10. BACKGROUND PAPERS THE FOLLOWING DOCUMENTS HAVE BEEN RELIED ON IN DRAWING UP THIS REPORT BUT DO NOT FORM PART OF THE REPORT
- 10.1 CIPFA / SOLACE Delivering Good Governance in Local Government Framework 2016
- 10.2 CIPFA / SOLACE Delivering Good Governance in Local Government Guidance Note for Local Authorities 2016



ANNUAL GOVERNANCE STATEMENT 2016/17

This statement from the Leader and the Chief Executive provides assurance to all stakeholders that within Merton Council processes and systems have been established, which ensure that decisions are properly made and scrutinised, and that public money is being spent economically and effectively to ensure maximum benefit to all citizens of the borough.

1. Scope of responsibility

- 1.1. Merton Council is responsible for ensuring that its business is conducted in accordance with the law and proper standards, and that public money is safeguarded and properly accounted for, and used economically, efficiently and effectively. Merton Council also has a duty under the Local Government Act 1999 to make arrangements to secure continuous improvement in the way in which its functions are exercised, having regard to a combination of economy, efficiency and effectiveness.
- 1.2. In discharging this overall responsibility, Merton Council is responsible for putting in place proper arrangements for the governance of its affairs, facilitating the effective exercise of its functions, and which includes arrangements for the management of risk.
- 1.3. Merton Council has approved and adopted a code of corporate governance, which is consistent with the principles of the CIPFA/SOLACE Framework Delivering Good Governance in Local Government (2016)
- 1.4. This statement explains how Merton Council has complied with the code and also meets the requirements of regulation 6(1b) of the Accounts and Audit Regulations 2015 which requires all relevant bodies to prepare an annual governance statement.

2. The purpose of the governance framework

- 2.1 The governance framework comprises the systems and processes, culture and values by which the authority is directed and the activities through which it accounts to, engages with and leads its communities. It enables the authority to monitor the achievement of its strategic objectives and to consider whether those objectives have led to the delivery of appropriate services and value for money.
- 2.2 The system of internal control is a significant part of that framework and is designed to manage risk to a reasonable level. It cannot eliminate all risk of failure to achieve policies, aims and objectives and can therefore only provide reasonable and not absolute assurance of effectiveness. The system of internal control is based on an ongoing process designed to identify and prioritise the risks to the achievement of London Borough of Merton policies, aims and objectives, to evaluate the likelihood and potential impact of those risks being realised, and to manage them efficiently, effectively and economically.
- 2.3 The governance framework has been in place at the London Borough of Merton

for the year ended 31 March 2017 and up to the date of approval of the annual report and statement of accounts.

3 The governance framework

- 3.1 The London Borough of Merton has responsibility for conducting, at least annually, a review of the effectiveness of its governance framework including the system of internal control. The review of effectiveness is informed by the work of the senior managers within the authority who have responsibility for the development and maintenance of the governance environment, standards and general purposes committee, the Head of Internal Audit annual report, and also by comments made by the external auditors and other review agencies and inspectorates and others as appropriate.
- 3.2 The council's code of governance has been reviewed to reflect Cipfa Delivering Good Governance guidelines 2016. 3.3As part of this review a Corporate Governance steering group has been established and terms of reference agreed. Monthly meetings have been held and an evidence pack compiled to consider a combination of economy, efficiency and effectiveness factors. The results of this review are detailed in the seven principles below and areas of improvement in section 13.

Principle 1 Behaving with integrity, demonstrating strong commitment to ethical values, and respecting the rule of law

Codes of Conduct

- 4.1 The Council has an Employee Code of Conduct that applies to all council employees without exception, as well as to non-employees who are engaged (e.g. agency workers) or contracted by the council. The summary code of conduct is available on the intranet, is given to all new members of staff and discussed as part of the induction process. This code includes a requirement for staff to declare any conflicts of interest.
- 4.2 The Members' Code of Conduct is included in the council's Constitution and includes the principles of public life and information on declaring and registering interests. Each year (after Annual Council) Members are asked to declare their interests and mechanisms are in place to update these regularly when there are changes.
- 4.3 The Standards Committee receives annual reports on gifts and hospitality declared by staff and Members.
- 4.4 The whistleblowing policy was last reviewed in 2016 and is available on the intranet and internet. Leaflets are distributed within the civic centre and to schools and other organisations.

Standards Committee and General Purposes Committee

4.5 The Standards and General Purposes Committee has overall responsibility for corporate governance. The Committee is also concerned with the promotion and maintenance of high standards of conduct within the council; the

enforcement of the Member Code of Conduct; and advising the council on ethical governance matters. The Committee monitors the registers maintained in relation to gifts and hospitality received by councillors and offered to and accepted by staff. The Committee comprises twelve members, and the Council's two Independent Persons regularly attend as observers.

- 4.6 This committee also fulfils the role of an Audit Committee in accordance with CIPFA recommended best practice, and this committee has overall responsibility for ensuring controls are adequate and working effectively
- 4.7 This Committee is responsible for a range of non-executive functions, including electoral matters and personnel issues. It also has responsibility for considering and making recommendations to Full Council on any changes to the council's Constitution. Its functions include ensuring compliance with relevant laws and regulations, internal policies and procedures, and overseeing council accounts and audit activity.
- 4.8 Meetings are held in public. Agendas and minutes are published on the Council's website in line with statutory requirements.
- 4.9 A review was carried out on the effectiveness of the General Purposes Committee against Cipfa's guidance, Audit Committees: Practical Guidance for Local Authorities. This found that the Committee was meeting regularly and covered the range of governance issues, except risk management. Risk is however reported to Cabinet and Overview and Scrutiny on a regular basis as well as to Council on an annual basis as part of the business plan, therefore reliance could be placed on this.

Principle 2: Ensuring openness and comprehensive stakeholder engagement

Transparency agenda

- 5.1 The council publishes the information specified by the government's Open Data requirements on the council's Open Data webpage. Work to publish the council's organisation chart was completed in April 2016. The current data published on the council's website includes:
 - Spending over £500
 - Senior employees' salaries
 - Job descriptions of staff earning over £50k
 - Pay multiple
 - Pay policy statement
 - Payments to councillors allowances and expenses
 - Councillors attendance at meetings
 - Democratic data including the Constitution, minutes, decisions and
 - · election results
 - The Business Plan, policies, performance, audit and inspections
 - Finance data and counter fraud statistics
 - Merton's contract register

- Funding to the voluntary and community sector
- Structure charts
- Parking income and expenditure
- Details of on-street and off-street parking spaces
- List of property assets
- Trade union activity
- 5.2 The Protection of Freedoms Act 2012 requires the council to publish certain datasets that are requested.
- 5.3 Merton Council publishes an information requests disclosure log which gives brief details of the requests received each week under the Freedom of Information Act 2000 and the Environmental Information Regulations 2004.
- 5.4 Under the Freedom of Information (FOI) Act, a public authority must respond to FOI requests within 20 working days. The council is measured against a corporate target of 90% of FOI requests dealt with in time. Performance in responding to FOI requests within the 20-day deadline for 2016/17 is 85%. Performance is reported to the Corporate Management team monthly and is also published on the council's website via the performance monitoring dashboard.

Partnerships

- 5.5 The Merton Partnership the local strategic partnership is the overarching strategic partnership and is responsible for the delivery of the Merton Community Plan (the Sustainable Community Strategy). The Merton Partnership Governance Handbook and the Performance Management Framework set out the respective governance and performance management arrangements for the Merton Partnership, including the thematic partnerships sitting under the Partnership and Executive Board (namely the Health and Wellbeing Board, the Children's Trust, the Sustainable Communities and Transport Board, and the Safer and Stronger Strategy Group [which also serves as the Crime & Disorder Reduction Partnership]). The Merton Partnership website is www.mertonpartnership.org.uk
- 5.6 The principles guiding the relationship and conduct between the council and voluntary, community and faith sector is set out in the Merton Compact (last refreshed in 2011). The Merton Compact is monitored by the Compact Board, comprising representatives from Merton Council (political and officer), representatives from the voluntary, community and faith sector, and representatives from other public sector bodies, as well as the local Chamber of Commerce.
- 5.7 The Merton Community Plan was refreshed in 2013. This involved consulting over 1,000 residents, partner organisations and a wide range of representatives from the voluntary, community and faith sector. The Merton Community Plan sets out the achievements of the Partnership over recent years and priorities for the next five years.
- 5.8 The council maintains a Partnerships Register which captures details of

partnership bodies the council is involved in that are outside the standing bodies of the council, but which inform policy development or implementation. The Partnerships Register is reviewed annually to ensure it is up to date, and is published on the council's intranet and website. An internal Audit review of the governance arrangements for partnership received a satisfactory assurance. Recommendations made are in progress for implementation

Complaints

- 5.9 The Complaints policy is reviewed periodically to ensure it remains relevant and supports improvement in the way the council deals with complaints. New staff are introduced to effective complaints handling through their departmental inductions; and training and advice is provided to those teams which regularly deal with complaints.
- 5.10 Work is on-going with service departments to identify policy complaints so departments can deal with them appropriately. Departments receive feedback to help them identify areas for improvement and departmental actions are monitored to assess whether changes that are made make a difference. The number of complaints received by the council has increased in the past year with 20% more complaints received between 2014/15 and 2015/16. Performance over the same period shows 7% of complaints were escalated to Stage 2, compared with 5.5% in 2014/15.
- 5.11 The council's performance in responding to complaints is reported to the Corporate
- 5.12 Management team on a monthly basis and is published on the council's website via the performance monitoring dashboard. An annual report on complaints is presented to the Standards Committee of the council and is published on the council's website.

Principle 3: Defining outcomes in terms of sustainable economic, social, and environmental benefits

- 6.1 The Merton Community Plan has been developed by the Merton Partnership and sets the overall direction and vision for the borough until 2019. This is supported by the Council's Business Plan and Departmental Service Plans. These are reviewed and updated annually. The council has an ambition to be 'London's Best Council' by 2020.
- 6.2 The Council's Business Plan 2017-21 sets out the following vision:

By 2020 Merton Council will be transformed by the fruition of a number of change projects which will maximise the use of information technology and streamline processes and service provision. Providing value for money services to our residents is at the heart of our business and we must be able to demonstrate that all of our services represent best value for money. We will do this by continuing to finding innovative solutions to maximise future efficiency.

The financial reality facing local government dominates the choices the council will make for the future of the borough. The development of the Business Plan 2017/21 is therefore based on the set of guiding strategic priorities and principles, as adopted by the council on 13 July 2011:

- Merton should continue to provide a certain level of essential services for residents. The order of priority of 'must' services should be:
- i) Continue to provide everything that is statutory.
- ii) Maintain services within limits to the vulnerable and elderly.
- After meeting these obligations Merton should do all that it can to help residents who aspire. This means we should address the following as priorities in this order:
- i) Maintain clean streets and keep council tax low.
- ii) Keep Merton as a good place for young people to go to school and grow up.
- iii) Be the best it can for the local environment.
- iv) All the rest should be open for discussion.

The financial pressures facing Merton mean we should no longer aim to be a 'place-maker' but be a 'place-shaper'. The council should be an enabler, working with partners to provide services.

Our top priority will continue to be to provide safe services of the best possible quality within financial constraints and the July 2011 principles. We will deliver services that customers want and need and, where possible, involve our customers in service specification and design.

The Authority is utilising best practice in project management/ transformation to assess the future direction of services and the required staff, process and IT development to deliver this change. Internal decision making structures have been established to maximise Authority wide assessment and development.

Principle 4: Determining the interventions necessary to optimise the achievement of the intended outcomes

Delegations

- 7.1 The council's constitution sets out the roles and responsibilities of the executive, non-executive, scrutiny and officer functions.
- 7.2 The functions of Council are set out in Article 4 of the constitution. These include responsibility for adopting and changing the constitution, policy framework and budget
- 7.3 Cabinet (Article 7) has responsibility for carrying out all of the Council's functions which are not the responsibility of any other part of the local authority.
- 7.4 Part 3B of the constitution sets out responsibility for non-executive council functions, including those carried out by Standards and General Purposes

- Committee, Appointments Committee, Planning Applications Committee, Licensing Committee, Appeals Committee and the Borough Plan Advisory Committee.
- 7.5 Overview and Scrutiny (Article 6 and Part 3B) discharges the functions conferred by the Local Government Act 2000, Local Government Act 2003, Health and Social Care Act 2001, Police and Justice Act 2006 and the Local Government and Public Involvement in Health Act 2007. Its operation is set out in more detail in section 8 of the report.
- 7.6 Except for matters reserved to members or other decision makers, all other matters relating to the Council's executive and non-executive functions are delegated to the Chief Executive.
- 7.7 The constitution includes a scheme of delegation that sets out the powers delegated to officers, and provides for Financial Regulations, Contract Standing Orders and a range of operational and departmental procedures which govern the council's discharge of its functions. These have all been reviewed and updated during 2016/17.
- 7.8 Statutory officers are documented within the constitution. The Chief Executive (Head of Paid Service) works with members and Directors to deliver the council's themes.
- 7.9 The Monitoring Officer is responsible for ensuring agreed procedures are followed and that all applicable statutes and regulations are complied with.

Financial strategy and financial management

- 7.10 The council has approved a four-year Medium Term Financial Strategy (MTFS) for years 2017/18 to 2020/21 which is aligned and integrated with its business plan priorities, and incorporates the revenue and capital expenditure implications of budget proposals. The MTFS is reviewed, and rolled forward annually in order to ensure that the council's scarce resources are focused on achieving the council's vision, strategic objectives, and statutory functions as set out in the Business Plan.
- 7.11 Merton's financial performance is reported on a monthly basis to the Corporate Management Team, and action plans are prepared if any likely major variations are identified. Regular reports are made to the overview and scrutiny commission and panels, and to the council's cabinet. These are used to inform the MTFS process. Quarterly reports are submitted to the Financial Task Group a sub-group of the Overview and Scrutiny Committee to review the Authority's financial position. Ongoing implications of current year spending pressures are incorporated into the MTFS and future years' budgets as appropriate

Policy and decision making

7.12 Policy and decision making is conducted within a leader and cabinet structure. The cabinet leads on the preparation of the council's policies and budget, and makes recommendations to the full council on the major policy plans and the budget and council tax. Where there is a relevant policy, the cabinet takes

- decisions within the adopted framework of plans and the procedural rules to implement them.
- 7.13 The constitution provides that the responsibility for the adoption and alteration of policy documents within the council's strategy framework lies with the full council. New policies and proposed changes are considered in the first instance by the Standards and General Purposes Committee, and are also subject to scrutiny.
- 7.14 A forward plan of proposed key decisions is published and updated each time a new key decision is added to the list. This sets out details and the proposed timing of key decisions (as defined by law and Article 13 of the constitution) to be made by the council. It includes processes in relation to reports containing exempt information in order to comply with The Local Authorities (Executive Arrangements) (Meetings and Access to Information) (England) Regulations 2012 which came into force on 10 September 2012
- 7.15 Council, on 19 November 2014, considered and agreed procedures for recording and publishing non-key delegated executive decisions to comply with the statutory requirement under the Openness of Local Government Bodies Regulations 2014. Council agreed a definition for these decisions and also agreed that, as well as being published, all such decisions made should be subject to call-in to allow greater openness and transparency. Council officers are regularly briefed on decision making requirements and have access to guidance notes and forms that have been published on the intranet. The decisions themselves are published on the website.

Performance management

- 7.16 The council has robust performance management arrangements in place and as part of the service planning process, performance indicators are challenged by the Business Planning team, Departmental Management Teams (DMT), Corporate Management Team, reviewed by members and Overview and Scrutiny.
- 7.17 Performance data on the service plan indicators are published on both the intranet and internet on a monthly basis. Progress on performance is regularly reviewed by DMTs and members
- 7.18 Review and challenge of PIs are established as part of service planning e.g. if PI this year is different from last years. Review and challenge with monthly, quarterly and annual returns e.g. monitor if changes markedly from prior measure. London Authority Performance Solutions provides current comparison data across London for approximately 30 Indicators compare and challenge if our data changes markedly and report to Corporate Management Team this is not published as agreed by constituent authorities
- 7.19 Performance reports on partnership working are produced for the Merton Partnership Executive Board.

Principle 5: Developing the entity's capacity, including the capability of its leadership and the individuals within it

- 8.1 Elected Members are responsible for the governance of the council. The council's governance arrangements are enshrined in the constitution. Within this framework, the council is able to provide clear leadership to the community; take decisions efficiently and effectively; improve service delivery; and hold decision makers to account.
- 8.2 The constitution is updated regularly. Amendments are recommended to Council by the Standards and General Purposes Committee, following reference by the Chief Executive as the statutory Head of Paid Service and the Assistant Director of Corporate Governance as the Monitoring Officer.
- 8.3 The authority's financial management arrangements conform to the governance requirements of the CIPFA Statement on the Role of the Chief Financial Officer in Local Government (2010).
 - Development needs members/officers
- 8.4 <u>Members</u> –A members' development plan is in place and this is adapted to meet arising needs. Induction training is provided for all new members. In November the Standards Committee agreed that the following modules would be mandatory for all members: safeguarding (adults and children), equalities, information security; Planning (for Planning Committee members) and Licensing (for Licensing Committee members). Due to unfortunate events that have taken place in the year an emphasis on ensuring that advice and development is provided in relation to keeping members and their constituents safe
- 7.14 In addition to topics covered above; in house sessions were arranged to explain specific items i.e. Housing Benefits, Public Health. Generic training will be provided to include public speaking, understanding equalities, using social media, IT skills, speed reading, chairing meetings, influencing skills, personal organisation, personal safety this is not an exhaustive list. Personal Development Plans are in place for members and these will be reviewed on an annual basis to ensure learning needs are meet and other areas for development identified.
- 7.15 Officers All council employees (except those on probation) will have an annual appraisal. Training needs are identified through staff appraisals and training can now be booked on the council's iTrent System. The Council has Induction workshops throughout the year for new starters and for employees who change their roles. There is a managers' induction session for managers new to the Council or new to role. Training is available to all staff to ensure they have the skills and knowledge to undertake their roles. The leadership behaviours have been included in the appraisals for the Collective Departmental Management Teams for 2016/17 with the view to rolling it out all staff in April 2017. As part of the Council's ambition to be London's Best Council in 2020 a development programme was launched for the Collective DMTs and the Leadership Team.

Principle 6: Managing risks and performance through robust internal control and strong public financial management.

Overview and Scrutiny Commission and Panels

- 8.1 The Overview and Scrutiny Commission and Panels are responsible for holding the executive to account, influencing the decision making process, and shaping the development of new policy. Scrutiny oversees the development of the council's business plan and budget and takes an active role on financial and performance monitoring of council services. Three scrutiny panels cover all portfolios, and all areas of council activity. The Commission comprises fourteen members, four of whom are statutory co-opted members. The chair of the Commission is the leader of the Merton Park Ward Independent Resident Group.
- 8.2 The External Scrutiny Protocol sets out scrutiny powers, duties and responsibilities of the council and its partners. The protocol seeks to ensure all partners, statutory and non-statutory, adhere to the same principles for effective scrutiny, provide information, consider recommendations and respond to the relevant overview and scrutiny panel within an agreed time frame. The protocol forms part of the council's constitution.
- 8.3 The key principles of scrutiny in Merton, set out in the scrutiny handbook, are that it should be member-led, consensual, evidence-based and relatively informal. The handbook also contains advice for councillors and officers on their respective roles, guidance and practical steps on how to achieve successful scrutiny. It is based on experience of scrutiny in Merton, best practice research and examples from other local authorities.
- 8.4 Under the Council's constitution an annual report is presented to Council, outlining the work of the overview and scrutiny function over the course of the municipal year. This is used as an opportunity not only to showcase the work carried out but also to demonstrate some of the outcomes achieved and the ways in which local residents have been involved in scrutiny.

Each year a survey of all members is undertaken to seek their views on the effectiveness of the scrutiny function and suggestions for improvement. The results are reported to the Overview and Scrutiny Commission together with an action plan containing measures for innovation and improvements over the coming year.

Risk management

- 8.5 Risk management is a central part of the organisation's system of internal control. The focus of the risk management strategy is to ensure the identification and treatment of risk as part of everyday management.
- 8.6 The Corporate Risk Management Group (CRMG) meets quarterly to review and challenge the risk registers and share best practice. Key Strategic Risks are reported quarterly as part of the financial monitoring report to cabinet and overview and scrutiny and annually included as part of the business plan to

Council

- 8.7 The corporate risk strategy was reviewed as part of the annual refresh of the Business Plan 2017-21, which is submitted to Council in March. . The strategy makes reference to the authority's risk tolerance levels, to recognise that some risks can be tolerated and others must be mitigated against. Work has been undertaken with a "Risk Management" specialist through our insurance arrangement to review departmental and corporate risk registers, separating "risks" and "issues" and standardising classification. An internal Audit review carried out in November 2014, provided a satisfactory assurance.
- 8.8 Risk analysis is also included in the service review process, where managers are required to risk rate their proposed budget savings and service level projects for the coming years.
- 8.9 The council has an anti-fraud and corruption strategy. Integral to these arrangements is the Whistleblowing Policy which is communicated to staff via the intranet, leaflets and posters to outbuildings. All Whistleblowing cases and action are reported annually to the General Purposes committee.
- 8.10 The council also participates in the National Fraud Initiative (NFI) a computerised data matching exercise, led by the Cabinet Office to detect fraud perpetrated on public bodies.
- 8.11 A wide range of communications channels are used by the council to target different audiences. The Council magazine, My Merton, is delivered to every household in the borough four times a year. The Council also uses online and social media channels to target different audiences. Some services have developed bespoke communication channels to reach particular target audiences.
- 8.12 A wide range of engagement forums are used, some led by the council, others by the community, to communicate the council's vision and to consult local people, for example the Interfaith Forum, LGBT Forum, BAME Forum, Involve, Community Forums, Youth Parliament, and Young Advisors
- 8.13 The council follows the principles for engagement agreed by the Merton Partnership in 2010 and refreshed in 2014 as part of the Get Involved Community Engagement Strategy. These principles let residents know what they can expect from council consultations and they are invited to report on occasions when consultations fall short of these expectations.
- 8.14 All our consultations and many of our partner's consultations are listed in our online database. Residents and stakeholders can sign up for alert emails to be updated when new consultations are in place on the system so they can find out how to get involved.

Principle 7 Implementing good practices in transparency, reporting, and audit to deliver effective accountability

Internal Audit

- 9.1 Internal Audit is an assurance function that provides an independent and objective opinion on the control environment. It operates to defined standards as set out in the Public Sector Internal Audit Standards. An external assessment was carried out in March 2014, which concluded that Merton's Internal Audit function complied with the standard.
- 9.2 An annual report is produced by the Head of Audit which provides an opinion on the adequacy and effectiveness of the internal control environment.
- 9.3 A review has been undertaken on the 5 elements of the CIPFA statement on the role of the Head of Audit in public sector organisations. These elements are all met.

Data Security

- 9.4 The council holds a significant amount of personal data across its many business areas and has put in place actions to manage the risk of possible loss of this data. These include annual mandatory training for all council and partner staff with access to council systems, publication of guidance and an Information Security policy. Staff are required to report any security incident promptly to the Information Governance Team so an investigation and appropriate remedial or mitigating action can be taken. Each reported incident is followed up by the Information Governance Team to identify lessons to be learned and to make changes to reduce the risk of data loss in future. A report on incidents is made each quarter to a meeting of the Information Governance Board. The Head of Information Governance will decide whether to self-report an incident to the Information Commissioner's Office. Of the incidents reported during 2016/17, none have resulted in any sanctions or monetary penalties being levied against the council, reflecting the effectiveness of the policies and procedures that are in place.
- 9.5 The council's introduction of greater flexible and mobile working has brought new challenges for the secure handling of personal data. Staff using mobile technology must have a current pass in their online security training and are provided with a guidance booklet on good practice in handling personal information on a mobile device. The team revises the content of weekly good practice tips in the staff bulletin items to give guidance about the latest risks and issues.

10. Other areas of corporate governance and assurances

- 10.1 A review of the effectiveness of the governance arrangements for the council have been carried out also using the following areas:
 - Performance management
 - Internal Audit

- External Audit
- Risk management
- Other Inspection Reports
- 10.2 This evidence has been considered by the Steering Group as the review of effectiveness of the Corporate Governance Framework and Internal Control. Internal Audit Annual Report (see Appendix A).
- 10.3 Comments from external audit on the 2015/16 accounts were:-
 - 'We have not identified any significant deficiencies in the design or operation of an internal control that might result in a material misstatement in your financial statements of which you are not aware.'
- 10.4 We have been advised on the implications of the result of the review of the effectiveness of the governance framework by the Corporate Governance working group to the Standards and General Purposes committee that the arrangements continue to be regarded as fit for purpose in accordance with the governance framework. The areas already addressed and those to be specifically addressed with new actions planned are outlined below.

11. Follow up of 2016/17 Improvement Plan

11.1 The working group reviewed progress on the actions from the AGS review of 2015/16, which resulted in an improvement plan for 2016/17. There were seven recommended improvement actions, of which 1 have been completed, 3 actions to carry forward to the 2017/18 improvement plan. These are detailed below:-

Action	Action Taken
To review the terms of reference of the new Standards and General Purposes Committee.	Complete These were reviewed by the committee and revised terms of reference were approved by Council on 23 November 2016.
New financial system to review internal controls in light of new financial system.	Carry forward Process Maps have been compiled for Purchase to Pay, Accounts Receivable, Account Reconciliation, Debt Recovery and Bank Reconciliation. Separation of duties has been built into access permissions to the system. Authorisation structures have been loaded into the system for purchase to pay and debt write off. Further work to be done.
To ensure that the strategy for volunteers is in place	Complete Joint voluntary sector and volunteer strategy was approved by Cabinet in January 2017.
Potentially Violent Persons	Carry forward The policy has been updated in line with Data Protection Act and ICO guidance. Process needs to be put in place with new core systems.

To review and update financial procedures	Carry forward The financial Procedures are in the process of being updated and will dovetail into the new financial system. The new financial procedures will be presented at the next standard/GP committee and then onto Council
Declaration of Interests On-Line form New on-line form for staff to complete their annual returns. This will include declaration of staff relationships	Complete The paper version of the form has been revised to include staff relationships. The on line form will be developed to reflect the revised declarations.
Disclosure & Barring Service (DBS) To carry out a full review of all staff to be DBS checked to ensure they are done and to implement audit recommendations	In progress The DBS team are working with the HR managers to contact their managers within their respective areas to provide the information necessary. Also working with LB Kingston, who now provides this service to ascertain the completion date.

12. Assurances by Directors and Heads of Services

- 12.1 All heads of services have completed self-assessment questionnaires on corporate governance and internal control. These are reviewed and signed off by the appropriate director.
- 12.2 No major weaknesses in Corporate Governance and Internal Control were identified from the self-assessments however the following key areas of development/improvement were identified:

Children, School and Families

- Review of controls on the use of APS cards
- Implement new core logic /social care system

Environmental and Regeneration

- The agreement of collaboration will be reviewed periodically, especially with the anticipated expansion of the Shared Regulatory Services Partnership to include Wandsworth. The Joint Committee will continue to meet 3 or 4 times a year
- Update of scheme of management

Community and Housing

• Implement new core logic /social care system

Corporate Services

- Improve and develop new E5 financial system
- Improve and develop other new IT systems Core logic

12.3 We have been advised on the implications of the result of the review of the effectiveness of the governance framework by the Standards/General Purposes committee and that the arrangements continue to be regarded as fit for purpose in accordance with the governance framework. The areas already addressed and those to be specifically addressed with new actions planned are outlined below'.

13. Significant governance issues (Improvement Programme 2017/18)

13.1 The improvement actions below have been identified as a result of the review carried out. Progress will be followed up during 2016/17 and reported to Standards /General Purposes committee.

Action	Lead	Details
To review and update financial procedures	Head of Business Planning	The financial Procedures have been updated and will dovetail into the new financial system. The new financial procedures will be presented at the next standard/GP committee and then onto Council
Potentially Violent persons Policy to be agreed at DMT and CMT and process to be put in place with new core systems	Head of Information Governance	The policy has been updated in line with Data Protection Act and ICO guidance. Process needs to be put in place but dependent on rollout of new core systems.
New financial system – to review internal controls in light of new financial system.	Head of Business Planning	This work is in progress. Further work to be done.
Disclosure & Barring Service (DBS) To carry out a full review of all staff to be DBS checked to ensure they are done and to implement audit recommendations	Head of Organisational Development &HR Strategy	The DBS team are working with the HR managers to contact their managers within their respective areas to provide the information necessary. Also working with LB Kingston, who now provides this service to ascertain the completion date.
GDPR	CMT	The council will be working towards compliance of the new requirements of the GDPR, to be in place by May 2018.
New Candidate Development programme	HR Lead	To be in place to inform potential candidates and support newly elected member May 2018. (local elections)
IR35	HR Lead/Legal	Review of compliance to IR35 rules, to ensure that all processes

		are in place.
Sickness	Head of	Reviewing new sickness policy
	Organisational	impact on sickness levels
	Development	
	&HR Strategy	
Volunteer strategy	Head of	To review strategy to ensure that
	Policy,	governance issues are covered
	Strategy &	e.g. information security training
	Partnerships	and DBS checks.

13.1 We propose over the coming year to take steps to address the above matters to further enhance our governance arrangements. We are satisfied that these steps will address the need for improvements that were identified in our review of effectiveness and will monitor their implementation and operation as part of our next annual review.

Signed:	Leading Member
Signed:	Chief Executive

Agenda Item 10

Committee: Standards and General Purposes Committee

Date: 29th June 2017

Agenda item:

Wards: All

Subject: Internal Audit Annual Report

Lead officer: Caroline Holland Director of Corporate Services

Lead member: Peter McCabe Chair of Standards and General Purposes

Committee

Forward Plan reference number:

Contact officer: Margaret Culleton Head of Audit

margaret.culleton@merton.gov.uk

Recommendation:

A. That the Standards/General Purposes review and comment on the Internal Audit Annual Report 2016/17.

1. PURPOSE OF REPORT AND EXECUTIVE SUMMARY

- 1.1 The council has a responsibility for conducting, at least annually, a review of the effectiveness of the system of internal control. The review of effectiveness of the system of internal control is informed by the work of the internal auditors. Effectiveness of the system is also conveyed by Directors and Heads of Service within the authority that have responsibility for the development and maintenance of the internal control environment.
- 1.2 The Annual Report summarises the work of Internal Audit in 2016/17 and provides the Head of Audit opinion on the adequacy and effectiveness of the internal control environment.
- 1.3 The overall opinion is that the internal control environment is satisfactory. 72% of Internal Audit reviews provided satisfactory(substantial) or above levels of assurance. This is a slight increase to last year (71%). Satisfactory assurance was provided on all the Council's main financial systems and IT audits.
- 1.4 Some concerns still remain in procurement/contracts issues, with audits on contract compliance and e-tendering providing a limited assurance. Procurement and contract concerns have also been identified in schools. Other limited assurances were on service areas such as, No recourse to public funds, Agency and temporary Staff, civic regalia, Prepaid cards, Market Street traders. where controls are weakened by lack of procedures or adequate division of duties

2 DETAILS

2.1 Background details

2.1.1 The Accounts and Audit Regulations 2015

Regulation 5 requires an effective internal audit to evaluate the effectiveness of its risk management, control and governance processes, taking into account public sector internal auditing standards or guidance

Regulation 6 requires bodies to review the effectiveness of the system of internal audit once a year and for the findings of the review to be considered by a committee of the body, or by the body as a whole, as part of the consideration of the system of internal control referred to in regulation 5.

The guidance accompanying the Regulations states that in practice councils are likely to take assurance from the work of Internal Audit when discharging their responsibility for maintaining and reviewing the system of internal control. External Audit and other review agencies and inspectorates are also potential sources of assurance.

3 ALTERNATIVE OPTIONS

i. There are no alternative options as the annual report is a key component of the Annual Governance Statement, which is a statutory requirement,

4 CONSULTATION UNDERTAKEN OR PROPOSED

i. No alternative consultation has taken place or is planned for this document.

5 TIMETABLE

 This report has been prepared to meet the timetable for the approval of the Statement of Accounts.

6 FINANCIAL, RESOURCE AND PROPERTY IMPLICATIONS

ii. None for the purposes of this report.

7 LEGAL AND STATUTORY IMPLICATIONS

- iii. The report sets out a framework for Internal Audit to provide an annual report for 2016/17. The Local Government Act 1972 and subsequent legislation sets out a duty for Merton and other Councils to make arrangements for the proper administration of their financial affairs. The provision of an Internal Audit service is integral to the financial management of Merton and assists in the discharge of these statutory duties.
- iv. This report is designed to meet the requirements of the Accounts and Audit Regulations 2015

8 HUMAN RIGHTS, EQUALITIES AND COMMUNITY COHESION IMPLICATIONS

i. Effective and timely auditing and advice enable departments, voluntary organisations and schools to provide quality services to their clients. These client groups are often vulnerable members of the community, e.g. elderly people, disabled people, asylum seekers and voluntary organisations. The audit service helps to identify weak financial management and sometimes reflects weaknesses in other operational systems such as quality and ethnic monitoring. Audit, therefore, has a crucial role in ensuring that Council resources are used to enable a fair access to quality services.

9 CRIME AND DISORDER IMPLICATIONS

ii. This report has already summarised activities in relation to fraud and irregularities

10 RISK MANAGEMENT AND HEALTH AND SAFETY IMPLICATIONS

- 10.1 A review of Risk Management has been included in this report.
- 10.2. The Audit Plan has a risk assessment formula built into the process. This takes such aspects as expenditure, income, and previous audit findings into account and calculates priorities and the frequency of the audit.

APPENDICES – THE FOLLOWING DOCUMENTS ARE TO BE PUBLISHED WITH THIS REPORT AND FORM PART OF THE REPORT

Appendix 1 Annual Report

Appendix A Internal Audit Activity 2016/17

Appendix B Summary of Limited Assurance reports

12. BACKGROUND PAPERS

Internal Audit files and papers.



LONDON BOROUGH OF MERTON

INTERNAL AUDIT ANNUAL REPORT YEAR ENDING 31ST MARCH 2017

Contents

		Page
1.	Head of Audit Assurance Opinion	3
2.	The Internal Audit Assurance Framework	3
3.	2016/17 Internal Audit Assurances	4
5.	Key Areas	5
4.	Follow up's	7
5.	Anti-Fraud	7
6.	Fraud Partnership	8
7.	Review of the Effectiveness of the System of Internal Audit	9

1. Head of Audit Assurance Opinion

- 1.1 Internal Audit has reviewed the effectiveness of the Council's systems of internal control for 2016/17 and has taken into account appropriate assurances obtained from other relevant internal and external sources. The opinion, based on this work, is that the Council's systems of internal control are generally sound and effective although the expected high standards of control have not been achieved in a limited number of council activities (detailed below). There is therefore a requirement to improve in these areas.
- 1.2 Appropriate action plans are in place in response to internal audit actions where necessary. It is important that departments ensure that audit actions are implemented in a timely manner to ensure effective controls are in place.

2 The Internal Audit Assurance Framework

- 2.1. A key responsibility of Internal Audit is to give the organisation assurances about the levels of internal control being exercised in the areas of risk and in particular where there are transactions that are considered "material" to the Council.
- 2.2. Internal Audit seeks to ensure that Merton's systems adhere to recognised standards and that public accountability can be demonstrated and is transparent.
- 2.3 Overall, whilst issues have been identified and resolved, the systems of control within the Council are such that reliance can be placed upon them.
- 2.4. In order to give such an assurance, a balanced programme of Internal Audit reviews is constructed each year. This Annual Internal Audit Plan contains elements of all the Council's activities selected using a "Risk Based" approach. There are many tools used to achieve a balanced plan including undertaking systems reviews, regularity audits (e.g. schools), contract and computer audit, fraud and misappropriation reviews and an annual review of major financial systems such as Council Tax, cash and bank and Housing Benefits.
- 2.5. In order to contribute to the Annual Governance Statement, all Internal Audit reports give an audit assurance. These assurances were changed in 2016/17 to have a consistent 5-borough audit partnership assurance rating, these changes are as follows:
 - a) Substantial Assurance changed to Full Assurance
 - b) Satisfactory Assurance changed to Substantial Assurance
 - c) Limited Assurance- still Limited (no change)
 - d) No Assurance still No Assurance (no change)
- 2.6. In addition, each recommendation emanating from the audit review is given a high, medium or low risk priority for implementation. All recommendations are followed up by Internal Audit to ensure that they have been implemented.
- 2.7. The audit plan for 2016/17 covered those area of high fraud risk, as identified through the councils own assessments and through information from CIPFA, the Audit Commission and other sources, where fraud risks are highlighted. Examples of these are procurement cards, business rates, direct payments.

- 2.8 These audits reviewed the controls in place, although no fraud was identified in any of these reviews, a number of recommendations were made to improve the controls.
- 2.9 In addition to the agreed audit plan, additional audits and reviews at the request of Management have been completed. These have ranged from full audits to focused audit investigations. Examples of these additional pieces of work included:
 - Safeguarding adults
 - Affordable housing grant agreement
 - Apprenticeships
 - Facilities procurement
 - Memorandum of Understanding
 - Parking permit income
 - Procurement/interims
- 2.10 Internal Audit has also undertaken substantial testing on the new financial E5 system as well as ongoing advice on the new social care system, Corelogic.
- 2.11 These referrals to Internal Audit help to demonstrate the continued good engagement from departments and their awareness of the role of Internal Audit and the work that they can undertake to support their service. The Council's risk profile is constantly changing. Therefore, Internal Audit and the internal audit plan needs to be flexible to be able to respond to these changing and emerging risks.
- 2.12 The Internal Audit function is conscious of the significant pressure on resources that the Council is facing and has continued to identify where we can support management through looking to identify potential efficiencies and making recommendations for possibly fewer but better controls wherever possible.

3. 2016/17 Internal Audit Assurances

- During 2016/17 there were 47 Internal Audit reviews completed providing an assurance rating. (A further 12 areas were reviewed as either advisory or signing off accounts).
- 3.2 A full list of the assurances can be found in Appendix A. A summary of all limited assurance audits for 2016/17 are included in Appendix B. Action Plans for improvements are in place for all audits. Discussions are being held with Departments and action plans are still to be finalised in some instances.

3.3 The following tables summarise the results by audit type:

Table 1 Internal Audit Assurances by Audit Type 2016/17

Assurance	assurance	Limited	Totals
Procurement	2	2	4
Establishments	6	3	9
Financial Systems	7	1	8
IT	4	0	4
Service Specific	14	7	21
Corp Gov/grants	1	0	1
Totals	34	13	47

3.4 Table 2 summarises results for the last three financial years in the form of number of reviews and % for satisfactory and limited assurance.

Table 2 Internal Audit Assurances 2014/15- 2016/17

		Assurance		Limited Assurance		
	2014/15	2015/16	2016/17	2014/15	2015/16	2016/17
C&H	5 (63%	5 (56%)	2 (67%)	3 (37%)	4 (44%)	1 (33%)
CS	24(86%)	21 (81%)	19(76%)	4 (14%)	5 (19%)	6 (24%)
E&R	10(83%)	4 (57%)	3 (60%)	2 (17%)	4 43%	2 (40%)
CSF	8 (89%)	9 69%)	9 (69%)	1 (11%)	4 31%	4 (31%)
All depts.	3 (75%)	0	1	1 (25%)	0	0
Total	50(82%)	41(71%)	34(72%)	11(18%)	17(29%)	13(28%)

- 3.5. The percentage of audit assurances achieving a satisfactory/substantial or above rating has increased slightly since year. In all cases action plans are in place for agreed areas of improvement. Management summaries for each limited report were regularly submitted to the Standards and General Purposes Committee.
- 3.6. When analysing these statistics between years the following factors need to be taken into account:
 - a) The same areas are not audited every year hence a like for like comparison cannot be made. Individual audits differ considerably in terms of scope and objectives.
 - b) The numbers of audits carried out in the year (small numbers in an area can give misleading results in % terms.)
 - c) There have been changes in the departmental responsibilities over the three-year period.

Key Areas for 2016/17

3.7 Internal Audit has continued to improve their level of engagement with all levels of management. This has been achieved by attending regular DMT's to discuss audit progress, meeting with key stakeholders prior to the start of the audit to agree the audit brief.

- 3.8 When the audit plan is set, discussions are held with all key people for input, this engagement has enabled the Internal Audit team to focus on the key areas of risk as well as work closely with management to formulate actions to address areas where improvement is required.
- 3.9 As set out in the above section we have identified areas of good practice and an effective control environment across the majority of the systems, processes and establishments reviewed. This includes the Council's key financial systems as set out below.
- 3.10 However there are a number of areas where further improvements are required to strengthen the control environment and we have summarised the key themes identified below.

Procurement

3.11 A sample of four areas reviewed found that 2 areas received a limited assurance as their procurement arrangements needed improvement, Contract Compliance and e-tendering where recommendations for improvement are currently in progress. A Corporate Procurement audit is due to be undertaken in 2017/18.

Financial systems

3.12 Of the 6 main financial systems reviewed this year, they all received a satisfactory/substantial assurance. The Pension Investment limited assurance audit final report for 2015/16 was issued in 2016/17, a follow up review is currently in progress.

Table 3 Financial systems audit assurance for last 3 years

Financial System	Assurance 2016/17	Assurance 2015/16	Assurance 2014/15
Cash and bank	satisfactory	satisfactory	Not audited
Payroll (iTrent)	satisfactory	satisfactory	Limited
Accounts Payable	Not audited	Not audited	Satisfactory
Fixed Assets	Not audited	Not audited	Satisfactory
Debtors	satisfactory	Not audited	Not audited
Housing benefits	satisfactory	Limited	Not audited
Treasury management/pension investment	Not audited	Limited	Limited
Council Tax	satisfactory	Not audited	Satisfactory
National Non-Domestic Rates (NNDR)	Not audited	satisfactory	Satisfactory
General Ledger	satisfactory	satisfactory	Not audited
Budgetary Control	Not audited	Not audited	Satisfactory

3.13 The Payroll (iTrent) audit has been carried out as part of a joint review for London Borough's:-Sutton, Merton, and Kingston undertaken by Mazars.

IT audits

There were 3 Information Technology audits this year on Firewall & Network security, Internet Payments and IT laptops & mobile devices, all received a substantial assurance. These audits were undertaken by Mazars.

Service Specific

- 3.14 There were 21 service specific audits carried out, of these 7 received a limited assurance (33%) where staff did not follow a proper process in financial arrangements leading to weak controls. These limited reviews were in a range of service reviews, Fuel Bunker and cards, No recourse to public funds, Agency and temporary Staff, Civic Regalia, Prepaid cards, Market Street traders, DBS follow up.
- 3.15 During 2016/17 the Head of Internal Audit worked closely with other elements of the Corporate Governance Division including leading on the working group for the 2016/17 Annual Governance Statement. Internal Audit have been involved with a number of governance reviews which have identified areas for improvement across the Council.

Schools

3.16 There were 9 school audits carried out this year, 3 of which have resulted in a limited assurance (33%). A follow up audit will be undertaken at these schools to ensure that the recommendations have been implemented. Internal Audit work closely with finance throughout the year to be aware of any concerns at schools in relation to budget deficits and late returns. Where concerns are raised, these are taken into account in the audit planning for each year.

4. Follow up's

- 4.1 During 2016/17 Internal Audit made a total of 389 recommended improvement actions, at the time of this report 281 actions (72%) were fully implemented. 108 actions have yet to be implemented, of these 18 actions are overdue.
- 4.2 For those outstanding actions, an expected implementation date is provided by the manager. Monthly reports are sent out to all managers for actions due, where these are over two months overdue, the Head of Service also receives a copy. If an action is more than 3 months overdue, then the appropriate Director is informed. Any overdue outstanding audit actions are then reported to Standards /General Purposes committee.
- 4.3 Where reports are given a limited assurance and therefore have a number of recommendations a full follow up audit is usually carried out in the subsequent year to gain assurance that these recommendations have been actioned.

5 Anti-Fraud

5.1 The council Anti-Fraud and Corruption strategy, to sets out the council's approach to detecting, preventing and investigating fraud and corruption This strategy is supported by the councils whistleblowing policy, which was reviewed and

updated in 2016 and by the council's code of conduct. The Internal Audit section has a key role in implementing this strategy and to ensure that the internal controls in place are robust to prevent fraud occurring or to tighten controls where fraud has occurred.

6 Fraud Partnership

6.1 The South West London Fraud Partnership cases for Merton are: -

2016/17	Open Cases b/fwd	New Cases in Year	Total Cases	Closed No Sanction	Closed With Sanction	Open Cases c/fwd
Tenancy Fraud	55	109	164	120	10	34
Housing	55	109	104	120	10	34
Applications	0	23	23	2	16	5
Right to Buy	1	29	30	8	4	18
Blue Badge Fraud	0	7	7	5	0	2
Corporate – Internal	3	11	14	3	5	6
Council tax Reduction	5	14	19	9	2	8
Totals	64	193	257	147	37	73

Housing Fraud

- 6.2 Ten properties were recovered in 2016/17. This allows for those on the councils waiting list to be provided with the opportunity for a housing tenancy. Work is ongoing, including 3 cases with legal for consideration of legal action.
- 6.3 Right to buy applicants are passed to the Fraud partnership and the application checked to Housing Benefit, four applications have been cancelled as a result of incorrect information provided.

Corporate Fraud

- 6.4 The corporate fraud cases involved employees for 2016/17, resulted in: -
 - 2 resignations (1 of which may have further action taken),
 - 3 disciplinary hearing- (1 dismissed, 1 final warning and 1 written warning)
 - 2 Prosecutions in progress
 - 1 No Further action recommended improved controls
 - 3 in progress

National Fraud Initiative (NFI)

- 6.5 The NFI matches are: Creditors, Market Traders, Personal Alcohol Licences, Parking, Payroll, Pensions, Personal Budgets, Residential Care, Council Tax & Electoral Registration. This data is matched between councils and within Merton.
 - NFI 2016/17 5,890 matches have been received for review. Further matches may be released as they refresh data from other sources.
- 6.6 SWLFP are undertaking initial checks on reports considered high risk (such Payroll to Payroll matches across boroughs) and will be arranging meetings to discuss with service areas which reports they will action.

At the 31st March 2017;

- 86 matches have been completed and closed;
- 11 matches are in progress (had some action taken on them)
- 1 matches had been closed as fraud; and
- 0 matches identified as errors.

NFI 2014/15 – 9,058 were received, of which 1,917 were shown as recommended matches.

At the 31st March 2017;

- 624 matches had been completed and closed;
- 726 matches were in progress (had some action taken on them)
- 4 matches had been closed as fraud: and
- 9 matches identified as errors.

In total £31,810.39 has been identified as overpaid/incorrectly paid as a result of the NFI. The council will seek to recover this money.

7. Review of the Effectiveness of the System of Internal Audit

- 7.1 The Annual Audit Plan for 2016/17 was agreed by Standard/General Purposes Committee Members at the start of the year. At the year-end 100% of the audit planned days were achieved and 90% of audit actions implemented by the agreed date.
- 7.2 Internal audit has contributed to the overall corporate governance of the council's activities by:
 - Completion of the audit plan
 - Member of the corporate risk strategy group.
 - Chair of AGS working group

- Providing advice/training on corporate policies and procedures and control issues
- 7.3 The Public Sector Internal Audit Standards defines the level of effective audit service expected for all public sector audit services. There is a requirement to undertaken an annual internal review of compliance to the standard, an internal review of the standard to confirm conformity has been carried out in 2016/17. A small number of changes are required to reflect the new audit partnership. These include updating the customer survey, reviewing retention policy and carrying out a training needs analysis. Based upon our ongoing assignment and review processes, together with the results of our Customer Surveys, we believe that we are substantially compliant with those Performance Standards
- 7.4 The standard also requires an independent external assessment to be carried out every 5 years. This was undertaken as part of a peer review in March 2014, and resulted in a conclusion that Merton internal Audit service is compliant with the standard. The next external assessment will be on the audit partnership in 2018/19.

Quality assurance

- 7.5 Internal Audit operates a Quality Assurance system for its internal audits. This includes; -
 - Preparation of a detailed audit plan which is reviewed by the Director of Corporate Services and the Shared Service Board prior to submission to the Standards and General Purposes Committee for approval;
 - Regular review of progress against the plan to ensure we are delivering the work we have promised. Quarterly reports are made to the Shared Service Board
 - A tailored audit approach using a defined methodology and assignment control documentation which is subject to a review protocol;
 - The use of qualified, highly trained and experienced staff;
 - Monitoring of performance against targets.
 - The review of all reports by the Head of Audit.

dept	Audit area	Туре	assurance
all	Gifts and hospitality	governance	substantial
ch	Public health	procurement	substantial
ch	Affordable housing grant	service specffic	advisory
ch	No recourse to public funds	service specffic	Limited
ch	Mascot	service specffic	substantial
cs	Pension investments 2015/16	financial systems	Limited
cs	DBS follow up	service specffic	Limited
cs	Cash and Bank	financial systems	substantial
cs	Housing Benefit	financial systems	substantial
cs	iTrent 2015/16	financial systems	substantial
cs	E5- Post implementation	financial systems	substantial
cs	Cash and Bank	financial systems	substantial
cs	Income and Debt Management	financial systems	substantial
cs	Payroll 2016/17	financial systems	substantial
cs	IT General controls	IT	substantial
cs	IT laptop and mobile devices	IT	substantial
CS	Firewall and Network infrastructure	IT	substantial
CS	IT Internet Payments	IT	substantial
cs	Contract compliance	procurement	Limited
cs	E-tendering	procurement	Limited
cs	Agency and temporary Staff	service specffic	Limited
cs	Civic Regalia	service specffic	Limited
cs	Aquisition and disposal -land and bu	service specffic	substantial
cs	Bailiffs	service specffic	substantial
cs	CHAS	service specffic	substantial
cs	Housing Benefits & council tax	service specffic	substantial
cs	iTrent expense claims	service specffic	substantial
cs	Procurement Cards	service specffic	substantial
cs	VAT audit	service specffic	substantial
cs	Highway Network Assets	service specffic	substantial

csf	Pelham Primary	establishment	Limited
csf	The Sherwood Primary School	establishment	Limited
csf	West Wimbledon Primary School	establishment	Limited
csf	Beecholme - moving to academy	establishment	substantial
csf	Hatfield Primary school	establishment	substantial
csf	Liberty Primary school	establishment	substantial
csf	Melrose School	establishment	substantial
csf	Morden Primary School	establishment	substantial
csf	Smart Centre	establishment	substantial
csf	Schools PFI Contract	procurement	substantial
csf	Prepaid cards	service specffic	Limited
csf	Children's Centre Services	service specffic	substantial
csf	Fostering (access to resources)	service specffic	substantial
er	Fuel bunker and Fuel cards	service specffic	Limited
er	Market street traders	service specffic	Limited
ER	Land Acquisitions and transactions	service specffic	substantial
ER	Car Parking on and off street	service specffic	substantial
ER	Regulatory Services	service specffic	substantial

Limited Assurance reports issued in 2016/17

Previously reported to November 2016 committee

Service	West Wimbledon Primary School				
Date of Final Audit Report	5 th April 2016				
Audit Actions	23	Outstanding actions tbc			
Main issues	Concerns relating to budget management, orders and procedures. <u>Update at year end 2016/17 closing</u> At the beginning of the year West Wimbledon set a surplus budget of £106,385.00 for 2016/17 (this included a £72k surplus carried forward from 2015/16.) The surplus budget forecast was adjusted in year (2016/17) to a surplus £33,682. However, the school closed on a deficit budget of £171,129. A follow up audit review is scheduled shortly.				
Service	Fuel Bunker and fuel cards				
Date of Final Audit Report	27 th May 2016	27 th May 2016			
Audit Actions	8		Outstanding actions:	0	
Audit Objective	Safety check not undertaken and issues rel	lating to stoc	records. All actions imp	plemented.	
Service	Civic Regalia & other valuable items				
Date of Final Audit Report	5 th August 2016				
Audit actions	10 Outstanding actions 0				
Audit Objectives	Issues relating to inventory and disposal po	licy. All actio	ns implemented.		

Service	Market Street Traders		
Date of Final Audit Report –	21st September 2016		
Audit actions	11	Outstanding actions	1
Actions in progress	Concerns relating to procedures and income collection and reconciliations Update: All actions implemented except - Procedures to be updated- is in p	rogress	

Service	Pension Investments				
Date of Final Audit Report	27 th September 2016				
Audit actions	9	Outst	tanding actions	4	
Main issues	High priority recommendations relate to the inadequate ser transparency and monitoring	vices provided by the Cou	uncil's custodian	s resulting in a lack of	
	Update: A follow up audit is in process. Informed that the re	emaining actions are due	to be implemen	ted in July 2017.	
Service	APS (prepaid) cards				
Date of Final Audit Report –	26 September 2016				
Actions	17	Outstanding Audit Action	ons 6		
Main issues	A number of shortfalls were identified that needs to be a drafting and circulation of a Departmental/Divisional pol Cashplus prepaid card to ensure consistent approach acradministration of the cards. The review also found that there are no controls in place rupload funds to their own cards. Coupled with the fact that it is imperative that the process of card set up, fund uploa 14 per cent of the sample tested could not be located. The agreement to be authorised on Carefirst before the fund service agreements were being authorised on Carefirst retrupdate: Controls have been tightened up and other act to new Social Care system coming in. Internal Audit with	restricting a number of dethere is no limit on the and and card users are segresting also noted that a upload. Testing found the cospective of the fund uplotions are in progress. So	ment to guide so as a Card Adm elegated card ho mount that can be gregated. Suppositional in 30 per ce to ad.	staff on the user of the inistrator to oversee the olders from being able to be uploaded on the cards orting documentation for requirement for service nt of sample tested, the	

Limited Assurance Reports not previously reported to committee

Service	No Recourse to Public Funds				
Date of Final Audit Report	15 February 2017				
Audit Actions	8	Outstanding Audit Actions	0		
Main issues	The review identified significant budget overspend in 2016/17 indicated that this is likely to be the same. Departments need to have a clear audit trail that demonstrating the chronological for assistance after the initial contact as well as tracking when LTR has been granted referrals to mainstream as not to breach Section 23 of the Care Act which section 18 of the Care Act when it could otherwise be pure to compare the claims are made at the earliest opportunity, authority continuing to provide accommodation and immigration matter has been resolved. Departments need to use the reporting functionalities case resolution, in both identifying priority cases to work it is anticipated that the implementation of the Policy review, as well as the newly appointed a Social Work correct the control weakness identified and ensure the authority. Update: All recommendations have been implemented.	nonstrates their decision making I steps that have been undertake g and updating of a client's immighousing and welfare benefits will does not allow the local authoriprovided under the Housing Act 1 eligible for mainstream benefits. backdated for one month from su as any delays in accessing mains subsistence support under social available on the NRPF Connect of and Practice Guidance docume or and Practice Guidance docume or as a NRPF co-ordinator (to the there is consistent approach to the steps of the service	process. The introduction of a client in determining the client's eligibility gration status. need to be made by departments so ty to provide accommodation under 996. So the transfer of responsibility abmission of claim so it is imperative stream benefits will result in the local real care legislation after the client's website to assist in the monitoring of or out-of-date records. ents and recommendations from this proversee NRPF related cases) will		

Service	Contract compliance				
Date of Final Audit Report	13 January 2017				
Audit Actions	6	Outstandin	g Audit Actions 4		
Outstanding issues	The Translation Services team should either seek an exemption from CSO if they wish to continue to use LB or consider putting a contract in place. Response: This matter is currently under consideration with the Corporate Procurement Team before a decision is taken on the appropriate way forward.	Priority 2	Implementation date moved from 30/1/17 to 1/12/17		
	The Communication team must demonstrate compliance with CSO by obtaining the required number of quotes for their graphic design work. If there is a preferred supplier an exemption from CSO, authorised by The Director of Corporate Services should be obtained. Response: We are working with legal to draw up a legal framework agreement	Priority 2	Implementation date 30/4/17		
	Commercial Services should assist departments by running regular spend reports to identify areas where different departments are spending with the same supplier with no formal contract in place. Where there is a potential for savings the departments should be advised to consider amalgamating spend and ensuring contracts are in place. Response: To be achieved through spend analysis and reporting back to departmental OPGs. Will also be achieved through the implementation of Category Management, if approved by CMT (Implementation Date December 2017)	Priority 2	Implementation date moved 30/4/17 to 31/8/17		
	A review of the process for ensuring the accuracy of the data captured on the Council's Contracts Register should be undertaken. Following the review all officers tasked with inputting data onto the Contracts Register should be informed of the process to ensure that date entered is both accurate and complete. Response: To be achieved through guidance provided via the Procurement Toolkit as well as 1:1 training sessions. Regular discussions to be held at departmental OPGs regarding accuracy and completeness of data captured onto the Contracts Register	Priority 2	Implementation date moved from 31/3/17 to 31/8/17		

Service	Review of commissioning of temporary workers, interims and consultants				
Date of Final Audit Report	16 February 2017				
Audit actions	19	Outstanding Audit Actions 4			
Actions in progress	Current Recruitment Authorisation form Response: In process of being Priority 2		Date moved from 31/3/17 to 30/6/17		
	Recruitment Procedures to include reference to agency and interim appointment and the requirement to have at least 2 officers on the recruitment panel. Response: Managers were made aware and revised policy with Trade Union to review	Priority 1	Date moved from 31/3/17 to 30/7/17		
	The information provided to managers on the LBM intranet regarding the appointment of consultants is both confusing and inconsistent. A single set of procedures should be agreed and made available to hiring managers as soon as possible. Response: In progress but needs to link with the review of CSOs	Priority 1	Date moved from 31/3/17 to 30/7/17		
	Contract documentation in relation to the appointment of the consultant within the Environment and Regeneration Department should be located and reviewed as soon as possible. The advice of the Procurement Team should be sought with a view to retendering the contract as soon as possible in order to ensure compliance with Contract Standing Orders. Response: Commissioning team have been unable to provide the supporting documentation. To discuss with colleagues and Procurement team how best to resolve and manage going forward	Priority 1	Date moved from 31/3/17 to 30/7/17		

Service	Pelham Primary School		
Date of Final Audit Report	4 th April 2017		
Audit Actions	24	Outstanding Audit Actions	4

The Statement of Roles and Responsibilities, Financial Terms of Reference and Scheme of Delegation document required up dating.

The school has a planned in year deficit and a planned deficit going forward. It's important that this is closely monitored to ensure that the school seeks to achieve a balanced budget.

Monthly budget monitoring returns provided to the Headteacher are not being signed off, to evidence that they have been checked and reviewed.

Ordering and Payments – During the current 2016/17 financial year, from April to October 2016, 34% of orders have been raised after receipt of an invoice and 16% of transactions had no orders raised. This may impact on budget monitoring and weakens controls in place to ensure that all purchases are agreed and authorised prior to spend

Contracts – A schedule of on-going contracts must be introduced in order to monitor, review and re-tender contracts.

Payroll – Monthly reconciliations must be signed by the Headteacher and a monthly overtime report should be obtained from iTrent and also signed by the Head Teacher

Update: A follow up audit is due in 2017/18

Service	The Sherwood Primary School		
Date of Final Audit Report	3rd March 2017		
Audit Actions	27	Outstanding Audit Actions	15

Accountability and Responsibility – The 'Statement of Roles & Responsibilities, Terms of Reference and Delegated Powers' document needs to be reviewed, updated and agreed by Governors. Committee meetings – Financial report discussed at the meeting must be held with the minutes.

Weaknesses in: - Budgetary Control and Monitoring, Ordering and Payments- high level of non-orders. Petty cash- vouchers.

Virements –authorisation limit

SIMS FMS - the Headteachers access level needs reviewing.

School Meals Debt – a review of outstanding debts should be undertaken and a debt recovery procedure introduced.

Lettings – The Letting Policy and rates to be reviewed.

Business Tenancy –a new lease must be agreed with immediate effect

Recruitment – the Corporate Probationary Policy should be followed for all employees including support staff. A Salary Statement should be produced annually for all school staff.

School fund – the arrangement for the 2015/16 account to be audited

Extended School Provision – a review of the After school and Breakfast club spreadsheet provided to Governors and a reconciliation to the SIMS FMS must be undertaken to ensure correct information is reported to Governors.

Service	The Sherwood Primary School
Update: A follow up audit is scheduled for 2017/18	

Service	E tendering	
Date of Final Audit Report	tbc	
Audit Actions	8	Outstanding Audit Actions:8

The Council uses the Due North Procontract E-Tendering Portal. The Contract Standing Orders require that any procurement valued at above £10,000 is run through this portal, and that three quotations are sought. Procurements valued at above £100,000 should be run using a formal tender process, and above-OJEU threshold procurements should be compliant with the Public Contract Regulations 2015.

It was confirmed that the Procontract E-Tendering Portal contains guidance on how to use the Portal. Additional guidance is available in the Contract Standing Orders. Management are updating the Procurement Toolkit to include detailed advice in respect of procurement.

Where OJEU notices were used and could be located, these were open for a sufficient amount of time to enable compliance with Chapter 2 of Part 2 of the Public Contract Regulations 2015. In one case, procurement documentation was not made available to bidders at the outset of the Invitation to Tender. However, bidders were made aware that a tender addendum would be issued. We were informed that legal advice has previously been sought on this matter previously and the Commercial Services team informed that if bidders are made aware of the documents to be uploaded, and are given time to respond, then this is sufficient to comply with the Public Contract Regulations 2015. We have not raised a recommendation as a result.

Where formal tender processes were undertaken, it could be evidenced that tender boxes were opened by a second independent officer.

It was confirmed that sub-OJEU threshold procurements in our sample were not subject to a two-stage process. It was also confirmed that where an OJEU threshold procurement was undertaken using a two-stage process that a standard PQQ was used.

There were some instances on the E-Tendering portal where an insufficiently competitive environment was created as either the correct number of quotes was not sought, or a tender process was not undertaken, and this was not compliant with the Contract Standing Orders.

Although user permissions appeared to be adequate to the extent that users tested did not have administrative privileges, it was noted that no active users tested had financial restrictions on the procurements they could commence or become involved in. Further to this, instances were identified where individuals had not logged onto the portal for more than three months or ever, and one instance where an organisational leaver still had an active account.

Service E tendering

Instances were identified where Contracts Finder advertisements or award notices were not issued in a timely manner or at all. Further to this, an OJEU contract award notice could not be located for one contract. Non-commercial tender clarifications were not provided to all bidders at the same time in every case. However, where exceptions were identified these did not have a material impact on the outcome of the tender process, or they related to low value quote processes. An instance was identified where it appeared that bidders were informed of evaluation results prior to these being approved by Cabinet, despite bidders having been informed that this was not compliant.

In some instances, insufficient information was available on the E-Tendering portal in respect of the procurement process undertaken and the successful bidder. Where these instances occurred, recommendations have been raised to highlight non-compliances. A separate recommendation regarding insufficient information has not been raised as a result. Testing of the Contracts Register identified a number of instances where procurements had not been included on the Register, or where they had been included late. It is acknowledged that there is evidence on the tender portal of the Commercial Services Team identifying and adding entries onto the Register where this has been missed previously.

It was confirmed that updates to the E-Tendering Portal are made by the Commercial Services team where non-compliances in respect of Contract Registers are identified. The notes section to individual procurements is updated in these cases. However, it was identified that a review of user permissions needs to be undertaken to confirm that only individuals employed by the Council with sufficient procurement training are able to commence procurements.

Service	DBS follow up	
Date of Final Audit Report	tbc	
Audit Actions	5	Outstanding Audit Actions 5

The objective of the follow-up audit was to assess and provide assurance of the extent of progress that has been made by the Human Resource (HR) department in implementing the Internal Audit recommendations made during the review of DBS in 2014/15 as the audit review had provided a Limited Assurance.

This review found that a recommendation in relation to the changes to procedure documents "DBS Guidelines and Code of Practice (2009)" remains outstanding despite assurances that the document was updated following the previous audit. There is a risk that if this document is read in isolation it could be misleading.

To verify whether the recommendations in relation to processes and procedural changes had been implemented, a sample of 20 employees that started employment after the 2014/15 final report was issued, were tested to confirm compliance. Testing found that 17 out of the 20 employees had been registered on iTrent (the payroll system) as having a DBS disclosure in place.

For the remaining 3 employees, 1 was employed through an agency and checks had been undertaken by the agency with the disclosure number recorded on Comensura (agency system).

The 2 remaining employees were library volunteers. Although the recruitment process should prevent employees from being registered on iTrent unless confirmation has been received that they have been DBS cleared, the process for engaging volunteers differs in that the recruitment is undertaken by managers

This page is intentionally left blank

Standards and General Purposes Committee Forward work plan 2017/18

7 September 2017

- External Audit of the Council and Pension Fund Accounts
- Internal Audit progress report on annual audit plan
- Final Accounts
- Update on RIPA Authorisations (March and September)
- Review of Contract Standing Orders
- Complaints against Members
- Temporary and Contract Staff update
- Work programme

9 November 2017

- External Audit Annual Letter
- Internal Audit progress report on annual audit plan
- Annual Gifts and Hospitality report (members)
- Annual Gifts and Hospitality report (officers)
- Annual Complaints report
- · Risk management
- Complaints against Members
- Temporary and Contract Staff update
- Work programme

15 March 2018

- External Audit
- Internal Audit progress report
- Update on RIPA Authorisations
- Complaints against Members
- Temporary and Contract Staff update
- Work programme

Add as required:

- Polling Places
- Constitutional amendments
- Review of members' interests
- Independent / co-opted members
- Reports on dispensations issued by Monitoring Officer
- Report on payment exceeding £1000 as a result of maladministration as directed by the LGO.

